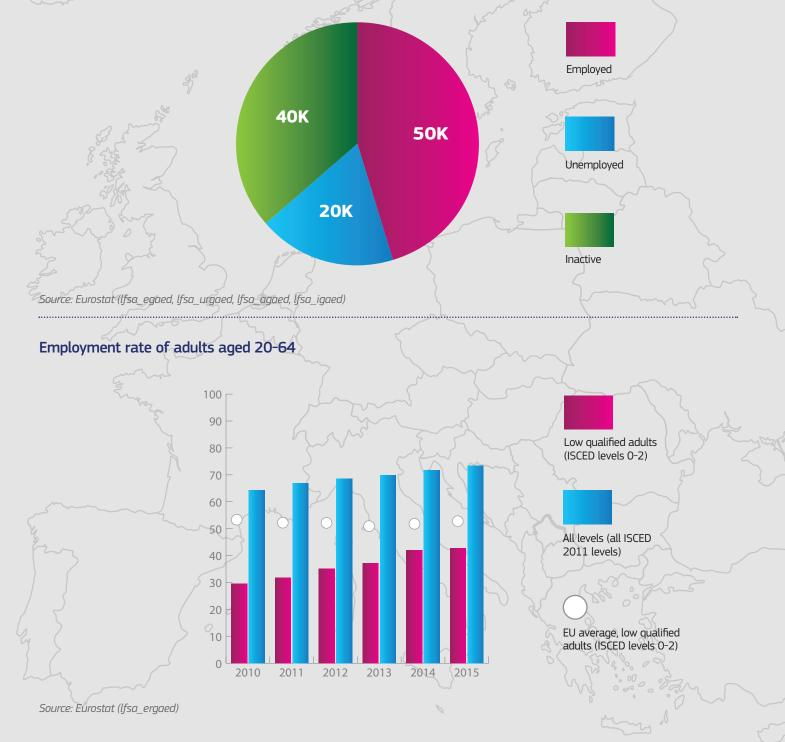


## Adult skills: Lithuania

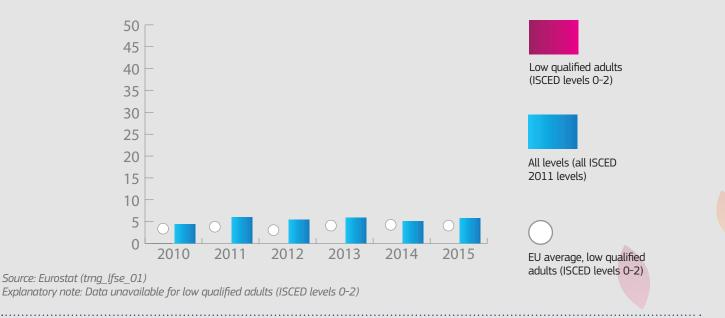
Work status of adults aged 25-64 with less than primary, primary and lower secondary education (ISCED levels 0-2) in 2015



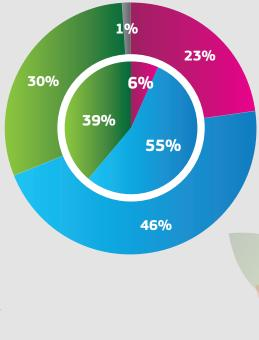
ocial Affairs



## Adult learning participation rates (aged 25-64)



## Proportion of adults (aged 25-64) with different levels of educational attainment



Less than primary, primary and lower secondary education (ISCED levels 0-2)

## Upper secondary and post-secondary non-tertiary education (ISCED levels 3 and 4)

Tertiary education (ISCED levels 5-8)

Data unavailable

**Outer Pie** EU average 2015

Inner Pie LT 2015

Source: Labour Force Survey, Eurostat 2016

Social Affairs and Inclusion