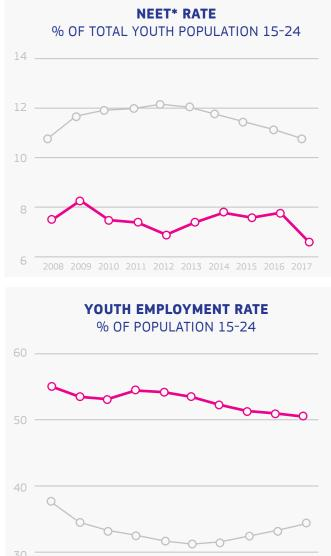
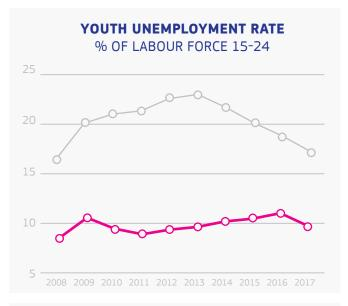


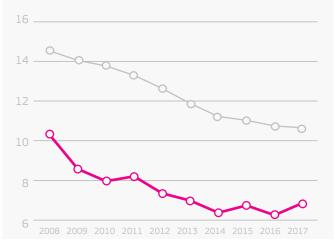
## YOUNG PEOPLE'S LABOUR MARKET PERFORMANCE (2008 > 2017)



2008 2009 2010 2011 2012 2013 2014 2015 2016 2017



## EARLY LEAVERS FROM EDUCATION AND TRAINING • % OF POPULATION 18-24



O National average O European average

\* NEET = Not in Employment, Education or Training

YOUTH GUARANTEE PERFORMANCE (2017)



\* % OF TOTAL EXITS



