

FLASH EUROBAROMETER

Citizens' awareness and perceptions of **EU Regional Policy**

EU28

UK

Number of interviews:

28.048

Number of interviews: 1.001

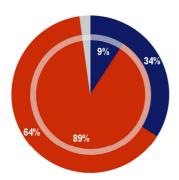
Fieldwork: 24/06-26/06/2015

Fieldwork: 24/06-26/06/2015

Methodology: telephone

1. AWARENESS AND PERCEIVED IMPACT OF THE EU REGIONAL SUPPORT

Q1A. Europe provides financial support to regions and cities. Have you heard about any EU co-financed projects to improve the area where you live?



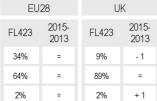




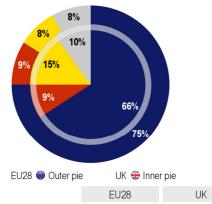


Yes

No



Q1C. Taking into consideration all the projects you have heard about, would you say that this support has had a positive or negative impact on the development of your city or region?



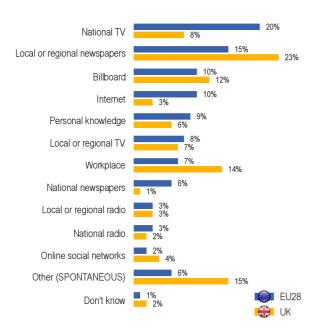
Positive Negative No impact (SPONTANEOUS) Don't know

2015-2015-FL423 FL423 2013 75% - 2 66% - 6 9% + 4 8% 15% + 5 + 2 - 3

Base: respondents who have heard about EU co-financed projects

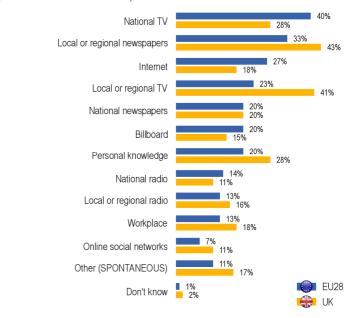
2. INFORMATION SOURCES ABOUT EU REGIONAL POLICY

Q1B1. Where did you hear about it? First? (Primary media source mentioned)



Base: respondents who have heard about EU co-financed projects

Q1BT. Where did you hear about it? First? And then? (All media sources mentioned) (MULTIPLE ANSWERS POSSIBLE)



Base: respondents who have heard about EU co-financed projects

FLASH EUROBAROMETER 423 RESULTS FOR THE UK





FLASH EUROBAROMETER

Citizens' awareness and perceptions of EU Regional Policy EU28

UK

Number of interviews: 28.048

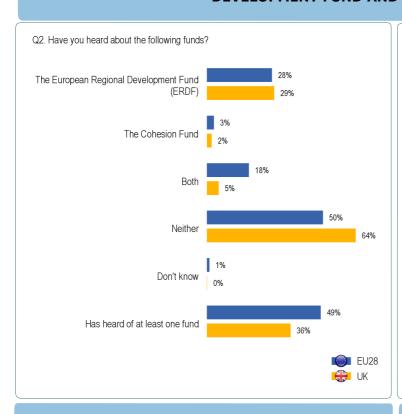
Number of interviews: 1.001

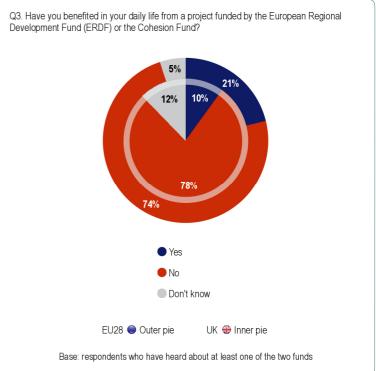
Methodology: telephone

Fieldwork: 24/06-26/06/2015

Fieldwork: 24/06-26/06/2015

3. AWARENESS OF AND PERCEIVED BENEFITS FROM THE EUROPEAN REGIONAL DEVELOPMENT FUND AND THE COHESION FUND





5. MOST IMPORTANT AREAS

FOR EU REGIONAL POLICY INVESTMENTS

Q5. EU regional policy can invest in many different domains. Which of the following examples

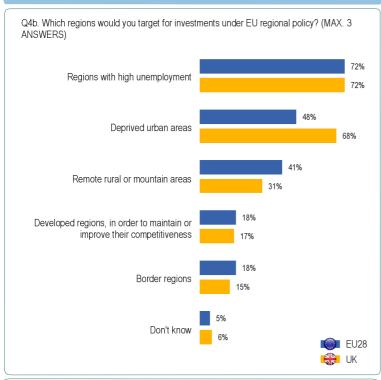
do you consider more important or less important for your city or region?

infrastructures

Environment

Education, health or social

4. PRIORITIES FOR THE EU REGIONAL POLICY



84% 14% 2% Support for small and medium-sized 81% 15% 4% businesses 17% 2% Vocational or employment training 82% 15% 3% 17% 2% Renewable and clean energy 78% 19% 3% 75% 22% 3% Research and innovation 30% 6% EU28

* Domains which received the support from 75% or more of respondents are shown

Less important

FLASH EUROBAROMETER 423 RESULTS FOR THE UK



More important

UK $rac{1}{4}$

Don't know

91% 8% 1%

91% 6% 3%

16% 2%

82%