

## **FLASH EUROBAROMETER**

Citizens' awareness and perceptions of EU Regional Policy EU28

Number of interviews: 28.048

Fieldwork: 24/06-26/06/2015

Number of interviews:

Fieldwork: 24/06-26/06/2015

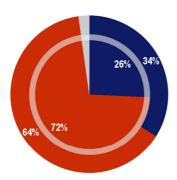
1.004

Methodology: telephone

#### 1. AWARENESS AND PERCEIVED IMPACT OF THE EU REGIONAL SUPPORT

Q1A. Europe provides financial support to regions and cities. Have you heard about any EU co-financed projects to improve the area where you live?

FR





Yes

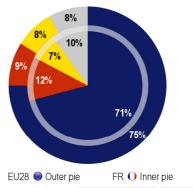
No

Don't know



EU28		FR	
FL423	2015- 2013	FL423	2015- 2013
34%	=	26%	- 2
64%	=	72%	+ 1
2%	=	2%	+ 1

Q1C. Taking into consideration all the projects you have heard about, would you say that this support has had a positive or negative impact on the development of your city or region?



Positive

Negative

Don't know

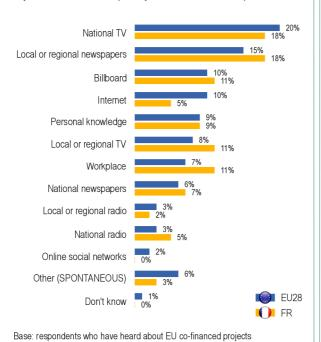
No impact (SPONTANEOUS)

EU28 FR 2015-2015-FL423 FL423 2013 2013 75% - 2 71% 9% 12% + 5 8% - 4 + 2 + 3

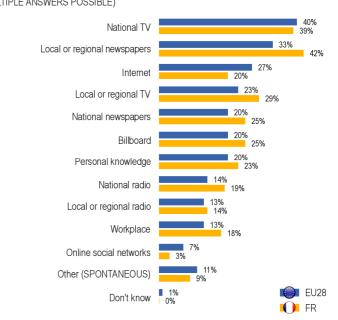
Base: respondents who have heard about EU co-financed projects

### 2. INFORMATION SOURCES ABOUT EU REGIONAL POLICY

Q1B1. Where did you hear about it? First? (Primary media source mentioned)



Q1BT. Where did you hear about it? First? And then? (All media sources mentioned) (MULTIPLE ANSWERS POSSIBLE)



Base: respondents who have heard about EU co-financed projects

FLASH EUROBAROMETER 423 RESULTS FOR FRANCE





## **FLASH EUROBAROMETER**

Citizens' awareness and perceptions of EU Regional Policy EU28 FR

Number of interviews: 28.048

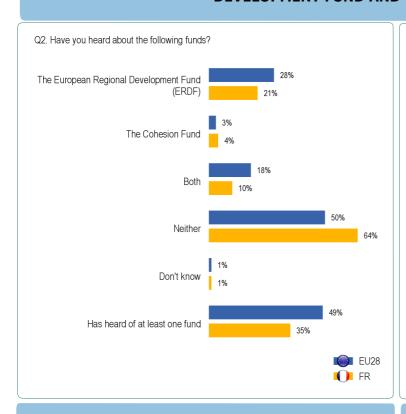
Number of interviews: 1.004

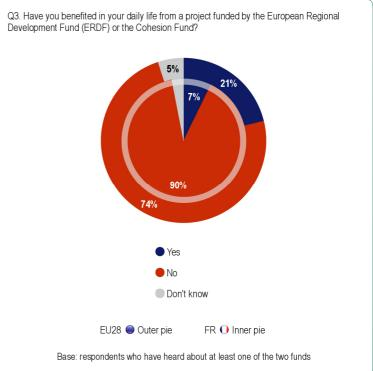
Methodology: telephone

Fieldwork: 24/06-26/06/2015

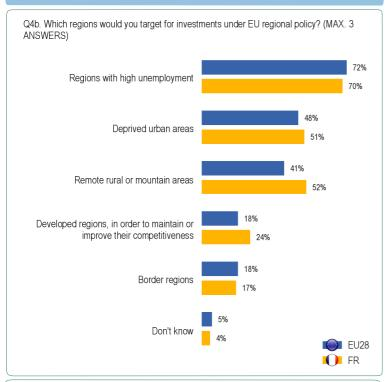
Fieldwork: 24/06-26/06/2015

# 3. AWARENESS OF AND PERCEIVED BENEFITS FROM THE EUROPEAN REGIONAL DEVELOPMENT FUND AND THE COHESION FUND

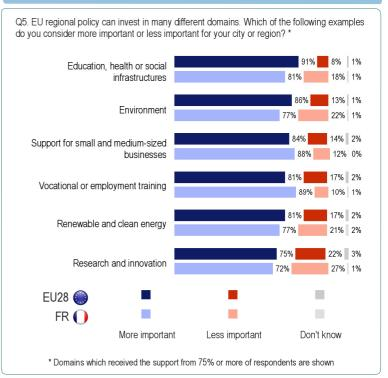




#### 4. PRIORITIES FOR THE EU REGIONAL POLICY



## 5. MOST IMPORTANT AREAS FOR EU REGIONAL POLICY INVESTMENTS



FLASH EUROBAROMETER 423 RESULTS FOR FRANCE

