

FLASH EUROBAROMETER

Citizens' awareness and perceptions of EU Regional Policy EU28

CZ

Number of interviews: 28.048

iviews.

Number of interviews: 1.000

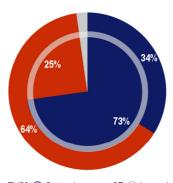
Fieldwork: 24/06-26/06/2015

Fieldwork: 24/06-26/06/2015

Methodology: telephone

1. AWARENESS AND PERCEIVED IMPACT OF THE EU REGIONAL SUPPORT

Q1A. Europe provides financial support to regions and cities. Have you heard about any EU co-financed projects to improve the area where you live?





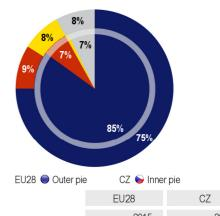
YesNo

Don't know



EU28		CZ	
FL423	2015- 2013	FL423	2015- 2013
34%	=	73%	+ 6
64%	=	25%	- 6
2%	-	2%	=

Q1C. Taking into consideration all the projects you have heard about, would you say that this support has had a positive or negative impact on the development of your city or region?



Positive	
Negative	
No impact (SPONTANEOUS)	

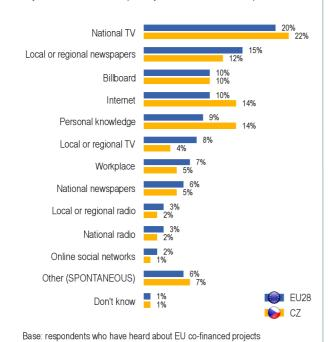
Don't know

EU28		CZ	
FL423	2015- 2013	FL423	2015- 2013
75%	- 2	85%	=
9%	=	7%	=
8%	=	1%	- 1
8%	+ 2	7%	+ 1

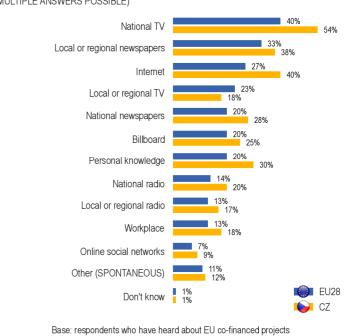
Base: respondents who have heard about EU co-financed projects

2. INFORMATION SOURCES ABOUT EU REGIONAL POLICY

Q1B1. Where did you hear about it? First? (Primary media source mentioned)



Q1BT. Where did you hear about it? First? And then? (All media sources mentioned) (MULTIPLE ANSWERS POSSIBLE)



FLASH EUROBAROMETER 423 RESULTS FOR CZECH REPUBLIC





FLASH EUROBAROMETER

Citizens' awareness and perceptions of **EU Regional Policy**

EU28

CZ

Number of interviews: 28.048

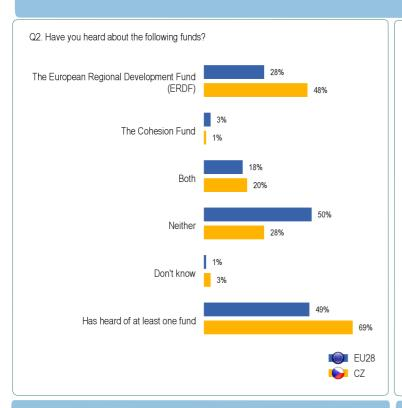
Number of interviews: 1.000

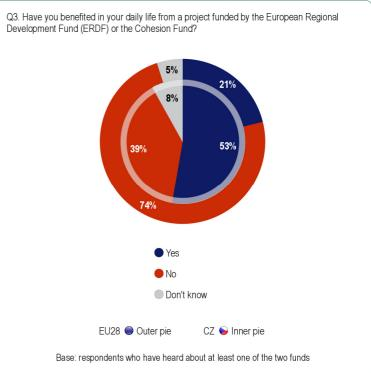
Methodology: telephone

Fieldwork: 24/06-26/06/2015

Fieldwork: 24/06-26/06/2015

3. AWARENESS OF AND PERCEIVED BENEFITS FROM THE EUROPEAN REGIONAL **DEVELOPMENT FUND AND THE COHESION FUND**





5. MOST IMPORTANT AREAS

FOR EU REGIONAL POLICY INVESTMENTS

Q5. EU regional policy can invest in many different domains. Which of the following examples

do you consider more important or less important for your city or region? *

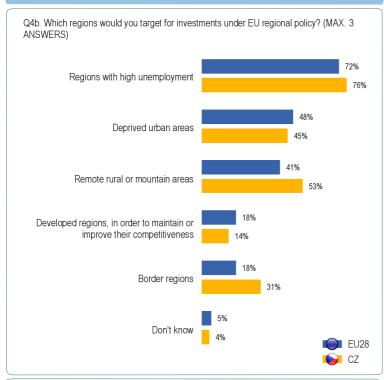
infrastructures

Environment

Education, health or social

EU28 (CZ 🍆

4. PRIORITIES FOR THE EU REGIONAL POLICY



87% 12% 1% 14% 2% Support for small and medium-sized 78% 18% 4% businesses 17% 2% Vocational or employment training 36% 5% 17% 2% Renewable and clean energy 60% 35% 5% 22% 3% Research and innovation 25% 5%

* Domains which received the support from 75% or more of respondents are shown

Less important

More important

FLASH EUROBAROMETER 423 RESULTS FOR CZECH REPUBLIC



91% 8% 1%

90% 8% 2%

Don't know