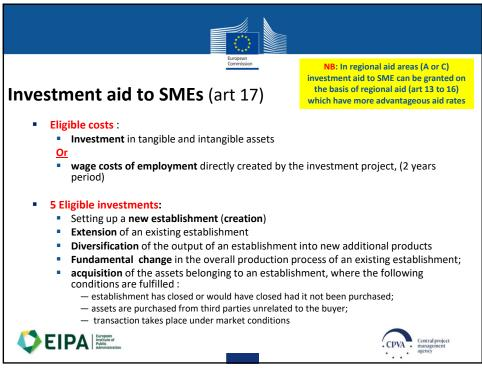
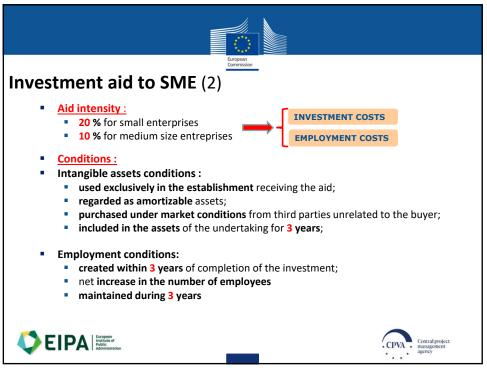
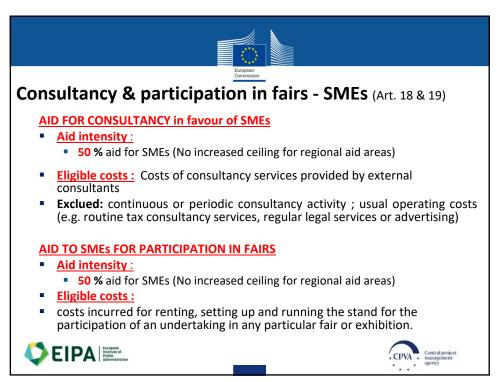


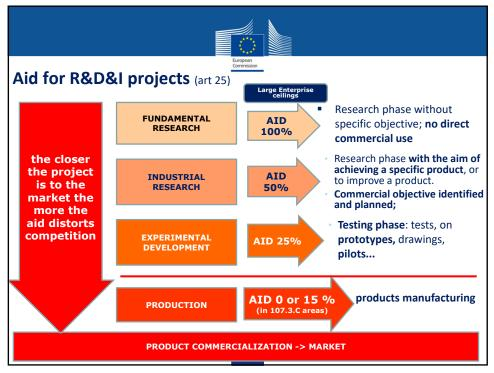
			nmission		
SECTION 0 SECTION 1	IBER ARTICLES	AID CATEGORIES REGIONAL INVESTMENT AID	SECTION SECTION 7	GBER ARTICLES 36	AID CATEGORIES
SECTION I	15 15	REGIONAL INVESTMENT AID	SECTION 7	36 A	AID FOR RECHARGING OR REFUELLING INFRASTRUCTURE
	16	REGIONAL URBAN DEVELOPPEMENT AID		36 B	CLEAN VEHICLES, ZERO EMISSION VEHICLE, RETROFITING
SECTION 2	17	INVESTMENT AID TO SMEs		37	EARLY ADAPTATION TO FUTURE UE STANDARDS
	18	CONSULTANCY IN FAVOUR OF SMEs		38	ENERGY EFFICIENCY MEASURES OTHER THAN BUILDINGS
	19	SMES PARTICIPATION IN FAIRS		38 A	ENERGY EFFICIENCY MEASURES IN BUILDINGS
	19 A	SMEs in CLLD and EIP (EAFRD)		38 B	AID FOR FACILITATION OF ENERGY PERFORMANCE CONT.
	19 B	LIMITED AMOUNTS OF AID to SMEs in CLLD and EIP		39	FINANCIAL INSTRUMENTS FOR ENERGY EFFICIENCY
	19 C	MICROENTREPRISES - SUPPLY OF ELECTRICITY GAS HEAT		40	DELETED
	19 D	SME - TEMP SUPPLY ELECTRICITY GAS HEAT (UKRAINE)		41	ENERGY RENEWABLE SOURCES, HYDROGEN & COGENERAT*
SECTION 2 BIS	20	ETC		42	ELECTRICITY RENEWABLE SOURCES
	20 A	LIMITED AMOUNT OF AID FOR ETC PROGRAMS		43	OPERATING AID ENR & HYDROGEN & ENR COMMUNITIES
SECTION 3	21	RISK FINANCE AID		44	REDUCTION IN ENERGIE ELECTRICITY TAXES
	21 A	TAX INCENTIVES FOR PRIVATE INVESTORS NATURAL P.		44 A	REDUCTION IN ENVIRONNEMENTAL TAXES
	22	START-UPS		45	REMEDIATION OF ENV. DAMAGE, PROTECT* BIODIVERSITY
	23	ALTERNATIVE TRADING PLATFORMS IN SMEs		46	EFFICIENT DISTRIC HEATING & COOLING
	24	SCOUTING COST		47	RESSOURCE EFFICIENCY & CIRCULAR ECONOMY
SECTION 4	25	R&D PROJECTS		48	ENERGY INFRASTRUCTURES
	25 A	SEAL OF EXCELLENCE QUALITY LABEL		49	ENVIRONMENTAL STUDIES
	25 B	MARIE CURIE ACTIONS & ERC PROOF OF CONCEPT	SECTION 8	50	NATURAL DISASTERS
	25 C	COFUNDED R&D PROJECTS	SECTION 9	51	TRANSPORT FOR RESIDENTS OF OUTERMOST REGIONS
	25 D	TEAMING ACTIONS	SECTION 10	52	FIXED BROADBAND NETWORKS
	25 E 26	AID FOR PROJECT SUPPORTED BY EDF OR EDIDP		52 A	4G 5G MOBILE NETWORKS
	26 26 A	INVESTMENT AID FOR RESEARCH INFRASTRUCTURES TESTING AND EXPERIMENTATION INFRASTRUCTURES	1.1	52 B	INFRA TRANSEUROP NUMERIQUES
	26 A 27	INNOVATION CLUSTERS		52 C 52 D	AID FOR BACKHAUL NETWORKS
	28		SECTION 11	53	CULTURE
	29	PROCESS AND ORGANISATIONAL INNOVATION AID	SECTION II	54	AUDIOVISUAL WORKS
	30	R&D AID IN FISHERY & AQUACULTURE	SECTION 12	55	SPORT INFRASTRUCTURES
SECTION 5	31	TRAINING AID	SECTION 13	56	LOCAL INFRASTRUCTURES
SECTION 6	32	RECRUITMENT OF DISADVANTAGED WORKERS	SECTION 14	56 A	REGIONAL AIRPORTS
	33	EMPLOYMENT OF WORKERS DISABILITIES	SECTION 15	56 B	MARITIME PORTS
	34	ADDITIONNAL COSTS WORKERS WITH DISABILITIES		56 C	INLAND PORTS
	35	ASSISTANCE TO DISADVANTAGED WORKERS	SECTION 16	56 D	INVEST-EU COMMON RULES
		· · · · ·		56 E	COFINANCING INVEST-EU FINANCIAL PRODUCTS







Aid for Sta		Europea Commiss						
 Definition: have have ls an and have No incitation 	rt-ups (Art. 21) Small entreprises u not taken over the acti not yet distributed pro Unlisted company nave not been formed t vity rule - No eligibl d: GRANTS, LOANS, CAP	ivity of and fits hrough a r e costs -	other enter merger No ceilin	prise gs			ich:	
Aid amounts	FORM OF AID	SMALL ENTERPRISE			SMALL INNOVATIVE ENTREPRISE			
Alu allounts		normal areas	107.3.C areas	107.3.A areas			107.3.A	
	10 years LOANS 5 to 10 years LOANS	€ 1,1 M € 1,1 to 2,2 M	€ 1,65 M € 1,65 to 3,3 M	€ 2,2 M € 2,2 to 4,4 M	€2,2 M €2,2 à 4,4 M	€ 3,3 M € 3,3 to 6,6 M	€ 4,4 M € 4,4 to 8,8 M	
	5 years LOANS	€ 1,1 (0 2,2 W	€ 3,3 M	€ 2,2 t0 4,4 W	€ 2,2 a 4,4 W	€ 5,5 t0 6,6 M	€ 4,4 t0 8,8 M	
	10 years GUARANTEES	€ 1.65 M	€ 2,48 M	€ 3.3 M	€ 3.3 M	€ 4.96 M	€ 6,6 M	
	5 to 10 years GUARANTEES		€ 2,48 to 4,96 M			€ 4,96 to 9,92 M		
	5 years GUARANTEES	€ 3,3 M	€ 4,96 M	€6,6 M	€6,6 M	€ 9,92 M	€ 13,2 M	
	GRANTS							
	or CAPITAL INVESTMENTS	€ 0,5 M	€ 0,75 M	€ 1 M	€1M	€ 1,5 M	€ 2 M	
•	or GGE of LOAN or GUARANTEE	GGE	GGE	GGE	GGE	GGE	GGE	
	TAX INCENTIVES	0,5 M€	0,75 M€	1 M€	1 M€	1,5 M€	2 M€	
EIPA	Europeen Institute of Administration				/	CPVA. Central manage agency		



Aid for RDI proj				European Commission			
				period used for the pr			
•			,	nicians and other supp	orting staff		
 costs of instru 		•	uipme	nt			
 buildings and 							
 costs of contra 	actual re	esearc	n, knov	wledge and patents			
 costs of consu 	Itancy a	nd equ	ivalen	t services			
 additional overheads and other operating expenses 							
 feasibility stud 				0 0 0 0			
Aid intensities:							
	BASE	BON	JS (<mark>a</mark>)	BONUS (b)	BONUS (c)	BONUS (d)	
TYPES OF R&D PROJECTS	RATE			EFFECTIVE COLLABORATION		IF project selected by an open call	
				or wide dissemination	REGIONAL AID	& project designed by 3 MS (Large Ent) or 2 MS (SME)	
	LE	ME	SE	or avaibility of Licences MP	C AREAS	& collaboration of enterprises	
				or REGIONAL A AREA		& wide dissemination OU availability of licences MP	
			100		100	100	
FUNDAMENTAL RESEARCH	100	100	100	100			
FUNDAMENTAL RESEARCH	100 50	100 60	70	100 + 15pts < 80%	+ 5pts < 80%	+ 25pts < 80%	
					+ 5pts < 80% + 5pts < 80%		
INDUSTRIAL RESEARCH	50	60	70	+ 15pts < 80%	+ 5pts < 80%	+ 25pts < 80%	

