

66/2020 - 22 April 2020

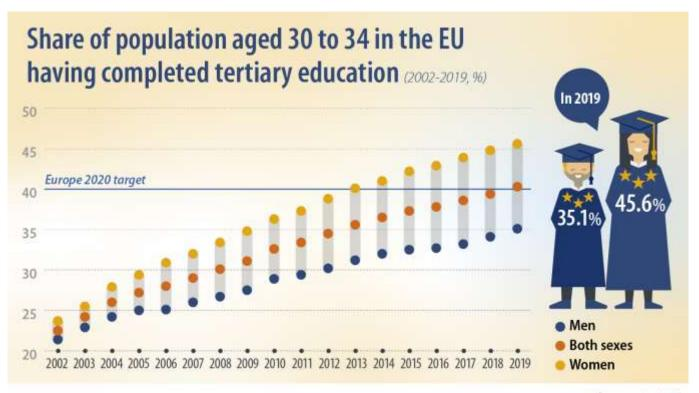
Europe 2020 education indicators in 2019 The EU has reached its tertiary education target

...only 0.2 pp away from the target for early leavers

Today, **Eurostat, the statistical office of the European Union**, publishes the most recent data for the EU and its Member States on achievement against the two Europe 2020 education headline targets.

The Europe 2020 strategy's target is that at least 40% of 30-34-year-olds in the 27 Member States of the **European Union** (EU) should have completed tertiary education by 2020. Reaching 40.3%, the **EU** crossed this threshold in 2019. Since 2002 when the series started at 22.5%, there has been a steady increase.

This growth pattern was even more significant for women (from 23.7% in 2002 to 45.6% in 2019) than for men (from 21.4% to 35.1%), meaning women are above and men still below the overall Europe 2020 target.



ec.europa.eu/eurostat

Meanwhile, the share of early leavers from education and training (aged 18-24) has steadily decreased in the **EU**, from 16.9% in 2002 to 10.2% in 2019. Young women (8.4%) are less affected than young men (11.9%). The Europe 2020 target is to reduce the rates of early school leaving in the **EU** to below 10% by 2020.



ec.europa.eu/eurostat

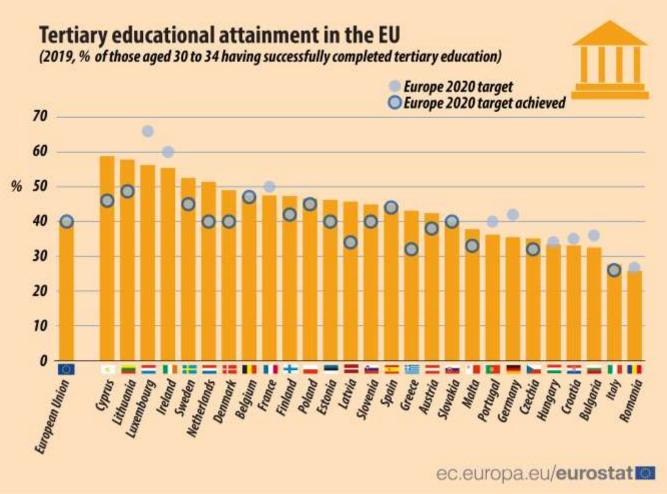
Highest share of those aged 30-34 with tertiary education in Cyprus and Lithuania, lowest in Romania and Italy

In 2019, the proportion of those aged 30 to 34 who had completed tertiary education increased compared with 2002 in every Member State for which the time-series is available.

In 2019, at least half of the population aged 30 to 34 had completed tertiary education in **Cyprus** (58.8%), **Lithuania** (57.8%), **Luxembourg** (56.2%), **Ireland** (55.4%), **Sweden** (52.5%) and **the Netherlands** (51.4%). At the opposite end of the scale, the lowest proportions were observed in **Romania** (25.8%) and **Italy** (27.6%).

Eighteen Member States have already met or exceeded their 2020 national target for this indicator: **Belgium**, **Czechia**, **Denmark**, **Estonia**, **Greece**, **Spain**, **Italy**, **Cyprus**, **Latvia**, **Lithuania**, **Malta**, the **Netherlands**, **Austria**, **Poland**, **Slovenia**, **Slovakia**, **Finland** and **Sweden**.

In all Member States, the share of women aged 30 to 34 who have completed tertiary education is higher than the share of men.



The national target for Germany includes post-secondary non-tertiary education (International Standard Classification of Education 1997 level 4).

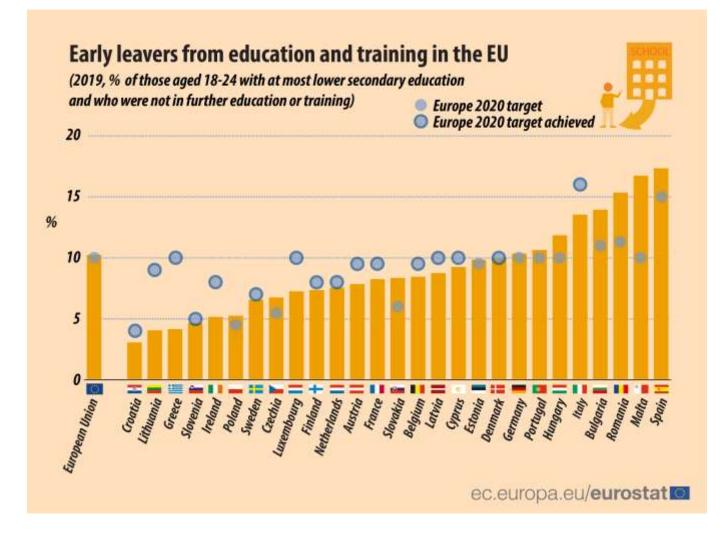
Lowest share of 'early school leavers' in Croatia, highest in Spain, Malta and Romania

Compared with 2006, the proportion of early leavers from education and training decreased in 2019 in all Member States, for which the time-series is available, except **Czechia** (increase from 5.1% to 6.7%) and **Slovakia** (from 6.6% to 8.3%).

In 2019, the lowest proportions of 'early school leavers' were observed in **Croatia** (3.0%), **Lithuania** (4.0%), **Greece** (4.1%), **Slovenia** (4.6%), **Ireland** (5.1%), and **Poland** (5.2%), while the highest shares were recorded in **Spain** (17.3%), **Malta** (16.7%) and **Romania** (15.3%).

Sixteen Member States have already fulfilled their 2020 national target for this indicator: **Belgium**, **Denmark**, **Ireland**, **Greece**, **France**, **Croatia**, **Italy**, **Cyprus**, **Latvia**, **Lithuania**, **Luxembourg**, the **Netherlands**, **Austria**, **Slovenia**, **Finland and Sweden**.

In 2019, the share of early leavers from education and training was lower for women than men in every EU Member State, except **Czechia** and **Romania**.



Geographical information

The **European Union** (EU27) includes Belgium, Bulgaria, Czechia, Denmark, Germany, Estonia, Ireland, Greece, Spain, France, Croatia, Italy, Cyprus, Latvia, Lithuania, Luxembourg, Hungary, Malta, the Netherlands, Austria, Poland, Portugal, Romania, Slovenia, Slovakia, Finland and Sweden.

The United Kingdom left the European Union on 31 January 2020. Information on dissemination of European statistics from 1 February 2020 is published on the Eurostat website.

Methods and definitions

Europe 2020 education indicators presented in this news release are based on the EU Labour Force Survey.

The indicator related to **tertiary educational attainment** is defined as the percentage of the population aged 30-34 who have successfully completed tertiary studies (e.g. university, higher technical institution, etc.). This educational attainment refers to ISCED (International Standard Classification of Education) 2011 level 5-8 for data from 2014 onwards and to ISCED 1997 level 5-6 for data up to 2013. The change of ISCED has no impact on the comparability over time of this indicator for all Member States, except Austria.

The indicator **early leavers from education and training** is defined as the percentage of the population aged 18-24 with at most lower secondary education and who were not in further (formal or non-formal) education or training during the last four weeks preceding the survey. Lower secondary education refers to ISCED (International Standard Classification of Education) 2011 level 0-2 for data from 2014 onwards and to ISCED 1997 level 0-3C short for data up to 2013. The change of ISCED has no impact on the comparability over time of this indicator for all Member States, except Estonia.

ec.europa.eu/eurostat

For more information

Eurostat <u>website section</u> dedicated to EU benchmarks indicators on education and training. Eurostat <u>website section</u> dedicated to the Europe 2020 strategy. Eurostat <u>database</u> on education and training. Eurostat <u>Statistics Explained on-line publication</u> on facts and figures about education and training in the EU. <u>Eurostat news release 64/2020</u> of 21 April 2020 on Europe 2020 employment indicators. The European Commission <u>website</u> dedicated to the European semester. European Statistics <u>Code of Practice</u>

> Eurostat Press Office: Ana Maria MAROLA Tel: +352-4301-33 408 eurostat-pressoffice@ec.europa.eu

Production of data: Sabine GAGEL Tel: +352-4301-36 734 sabine.gagel@ec.europa.eu

Élodie CAYOTTE Tel: +352-4301-34 416 elodie.cayotte@ec.europa.eu

Media requests: eurostat-mediasupport@ec.europa.eu
/ Tel: +352-4301-33 408
// @EU Eurostat
Eurostat
// EurostatStatistics
// ec.europa.eu/eurostat

Tertiary educational attainment

(% of those aged 30 to 34 having successfully completed tertiary education)

	2002			2019			Headline target
	Total	Men	Women	Total	Men	Women	Europe 2020
EU27*	22.5	21.4	23.7	40.3	35.1	45.6	40
EU28	23.6	22.6	24.5	41.6	36.6	46.7	40
Belgium	35.2	31.5	39.0	47.5	39.8	55.2	47
Bulgaria	23.2	17.7	28.8	32.5	26.4	39.0	36
Czechia	12.6	13.7	11.4	35.1	29.5	41.0	32
Denmark	34.2	28.7	39.4	49.0	41.2	57.1	40
Germany	24.2	26.8	21.4	35.5	35.1	35.9	42.0**
Estonia	27.7	22.7	32.7	46.2	33.5	60.0	40
Ireland	32.0	30.9	33.0	55.4	50.8	59.7	60
Greece	23.5	22.2	24.9	43.1	36.7	49.3	32
Spain	34.4	31.7	37.2	44.7	38.5	50.8	44
France	31.5	29.0	34.0	47.5	42.4	52.3	50
Croatia	16.2	(14.8)	17.6	33.1	24.7	41.8	35
Italy	13.1	12.0	14.2	27.6	21.6	33.8	26
Cyprus	36.0	35.9	36.1	58.8	49.0	68.2	46
Latvia	17.3	12.6	21.9	45.7	35.0	57.0	34
Lithuania	23.4	(17.0)	29.6	57.8	46.9	69.5	48.7
Luxembourg	:	:	:	56.2	54.5	57.9	66
Hungary	14.4	12.8	16.1	33.4	27.2	39.8	34
Malta	9.3	10.3	8.2	37.8	31.2	45.5	33
Netherlands	28.6	27.8	29.3	51.4	47.6	55.2	40
Austria	:	:	:	42.4	39.3	45.6	38
Poland	14.4	12.2	16.7	46.6	37.2	56.4	45
Portugal	12.9	9.0	16.7	36.2	29.7	42.5	40
Romania	9.1	9.1	9.0	25.8	22.2	29.8	26.7
Slovenia	20.7	12.9	29.1	44.9	34.5	57.1	40
Slovakia	10.5	9.7	11.2	40.1	32.2	48.3	40
Finland	41.2	33.4	49.3	47.3	38.6	56.6	42
Sweden	28.3	25.5	31.2	52.5	45.5	59.9	45
United Kingdom	31.5	32.4	30.7	50.0	46.6	53.3	-
Iceland	33.6	33.7	33.5	52.8	41.3	65.7	-
Norway	43.4	40.2	46.8	49.1	41.7	56.9	-
Switzerland	30.0	39.3	20.8	56.1	55.1	57.1	-
Montenegro	:	:	:	36.8	35.4	38.1	-
North Macedonia	:	:	:	35.7	32.1	39.4	-
Serbia	:	:	:	33.5	26.9	40.4	-
Turkey	:	:	:	31.4	32.7	30.0	-

National targets as reported in European Semester 2017. * EU27 represents the European Union of 27 Member States after 1 February 2020.

** The national target for Germany includes post-secondary non-tertiary education (ISCED 1997 level 4).

Break in the series for Luxembourg in 2009 and 2015 and for Austria in 2014. Data not comparable before those years and therefore not : shown.

Data with reduced reliability due to sample size. ()

Not applicable

Source dataset: edat_lfse_03

Early leavers from education and training

(% of the population aged 18-24 with at most lower secondary education and who are currently not in further education or training)

	2006				Headline target		
	Total	Men	Women	Total	Men	Women	Europe 2020
EU27*	15.2	17.4	12.9	10.2	11.9	8.4	10
EU28	15.3	17.4	13.2	10.3	11.9	8.6	10
Belgium	12.6	15.1	10.0	8.4	10.5	6.2	9.5
Bulgaria	17.3	17.7	17.0	13.9	14.5	13.3	11
Czechia	5.1	5.4	4.9	6.7	6.6	6.8	5.5
Denmark	:	:	:	9.9	12.1	7.6	10
Germany	13.7	14.0	13.4	10.3	11.8	8.8	10
Estonia	:	:	:	9.8	12.7	6.9	9.5
Ireland	12.3	15.5	8.9	5.1	5.9	4.3	8
Greece	15.1	19.6	10.6	4.1	4.9	3.2	10
Spain	30.3	36.7	23.6	17.3	21.4	13.0	15
France	:	:	:	8.2	9.6	6.9	9.5
Croatia	(4.7)	(5.3)	(4.1)	(3.0)	(3.1)	(3.0)	4
Italy	20.4	23.8	17.0	13.5	15.4	11.5	16
Cyprus	14.9	22.5	8.2	9.2	11.1	7.5	10
Latvia	15.6	19.3	11.5	8.7	10.5	6.8	10
Lithuania	8.8	(11.5)	(6.0)	4.0	5.1	(2.8)	9
Luxembourg	:	:	:	7.2	8.9	5.5	10
Hungary	12.5	13.7	11.3	11.8	12.7	10.9	10
Malta	32.2	36.1	28.1	16.7	18.3	14.8	10
Netherlands	12.9	15.5	10.2	7.5	9.5	5.5	8
Austria	10.0	10.3	9.8	7.8	9.5	6.1	9.5
Poland	5.4	6.9	3.9	5.2	6.7	3.6	4.5
Portugal	38.5	46.1	30.7	10.6	13.7	7.4	10
Romania	17.9	17.8	18.0	15.3	14.9	15.8	11.3
Slovenia	5.6	7.1	(4.0)	4.6	(5.2)	(3.8)	5
Slovakia	6.6	7.3	5.8	8.3	8.8	7.9	6
Finland	9.7	11.8	7.8	7.3	8.5	6.0	8
Sweden	8.6	10.1	7.1	6.5	7.4	5.5	7
United Kingdom	:	:	:	10.9	12.3	9.4	-
Iceland	(25.6)	(29.0)	(21.8)	17.9	24.5	10.8	-
Norway	17.8	22.5	13.1	9.9	11.6	8.1	-
Switzerland	9.6	10.7	8.4	4.4	5.1	3.8	-
Montenegro	:	:	:	5.0	(5.2)	(4.9)	-
North Macedonia	22.8	19.9	25.9	7.1	5.9	8.4	-
Serbia	:	:	:	6.6	6.5	6.7	-
Turkey	48.8	41.3	55.6	28.7	28.9	28.6	-

National targets as reported in European Semester 2017.

Due to breaks in the series, data before 2006 have a limited comparability at Member State level.

* EU27 represents the European Union of 27 Member States after 1 February 2020.

: Break in the series for Denmark and the United Kingdom in 2007, for Luxembourg in 2009 and 2015, for France in 2013 and for Estonia in 2014. Data not comparable before those years and therefore not shown.

() Data with reduced reliability due to sample size.

- Not applicable

Source dataset: edat_lfse_14