# Basic figures on the Western Balkans and Turkey

**FACTSHEETS** 

2022 edition





This document should not be considered as representative of the European Commission's official position.

Luxembourg: Publications Office of the European Union, 2022

© European Union, 2022



The reuse policy of European Commission documents is implemented based on Commission Decision 2011/833/EU of 12 December 2011 on the reuse of Commission documents (OJ L 330, 14.12.2011, p. 39).

Except otherwise noted, the reuse of this document is authorised under a Creative Commons Attribution 4.0 International (CC-BY 4.0) licence (https://creativecommons.org/licenses/by/4.0/). This means that reuse is allowed provided appropriate credit is given and any changes are indicated.

Copyright for illustrations: © European Commission

Cover image: Berat Albania by Ervin Gjata (http://www.pixabay.com)

For any use or reproduction of elements that are not owned by the European Union, permission may need to be sought directly from the respective rightholders.

For more information, please consult: https://ec.europa.eu/eurostat/about/policies/copyright

PDF: ISBN 978-92-76-51221-9 doi:10.2785/2423 KS-05-22-089-EN-N

# **Contents**

Introduction4
Montenegro5
North Macedonia7
Albania9
Serbia
Turkey
Bosnia and Herzegovina 15
Kosovo*
Statistical cooperation with the Western Balkans and Turkey 19
National statistical authorities of the Western Balkans and Turkey 19
Sources

<sup>\*</sup> This designation is without prejudice to positions on status, and is in line with UNSCR 1244/1999 and the ICJ Opinion on the Kosovo declaration of independence.

# Introduction

# Basic figures on the Western Balkans and Turkey — 2022 edition

The 2022 edition of Basic figures on the Western Balkans and Turkey presents series of basic statistical data for five candidate countries and two potential candidates and compares them with EU data.

The candidate countries, at the time of writing, were: Montenegro, North Macedonia, Albania, Serbia and Turkey, while the potential candidates were Bosnia and Herzegovina and Kosovo.

Eurostat collects data from national statistical authorities and releases a range of publications, all of which are free of charge, on its website in PDF format: https://ec.europa.eu/eurostat/web/main.

More details on the statistical cooperation with the Western Balkans and Turkey, and links to the websites of their national statistical authorities and to the data sources of the figures and graphs can be found at the end of the publication.

# **Statistics Explained**

Statistics Explained (https://ec.europa.eu/eurostat/statistics-explained/index.php) is a wiki-based system that presents statistical topics in an easy to understand way; it is composed of articles that together make up an encyclopaedia of statistics. There is a wide range of articles on the Western Balkans and Turkey: https://ec.europa.eu/eurostat/statistics-explained/index.php?title=Enlargement\_countries\_-\_statistical\_overview

## **Extraction date**

Data were extracted in March 2022.

# **Contact details**

Eurostat – Unit B3: Enlargement, neighbourhood and development cooperation

5, rue Alphonse Weicker

2721 Luxembourg

LUXEMBOURG

E-mail: estat-statistical-cooperation@ec.europa.eu

# Montenegro



Population, 2021 (million, 1 January)

0.6

Most similar EU Member State:
Luxembourg: 0.6

Population density, 2019 (persons per km²)

45.7

Most similar EU Member State: Lithuania: 44.6

GDP per capita, 2020 (EUR)

6 740
EU: 29 910

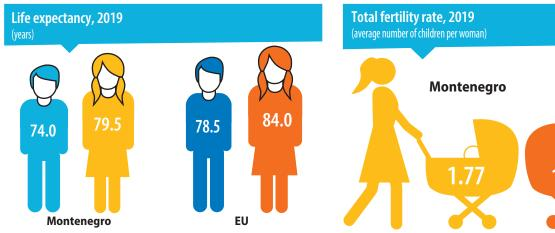
Infant mortality, 2019 (per 1 000 live births)

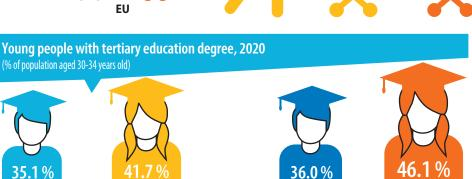
2.4
EU: 3.4

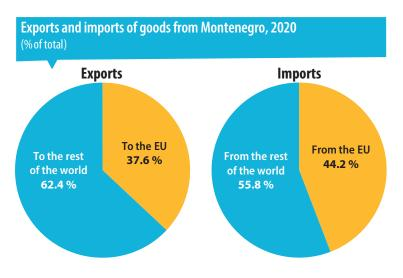
Youth unemployment, 2020 (% of labour force aged 15-24 years)

36.0 EU: 17.5


EU







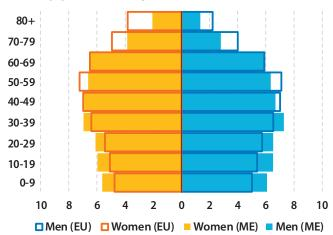
Montenegro



EU

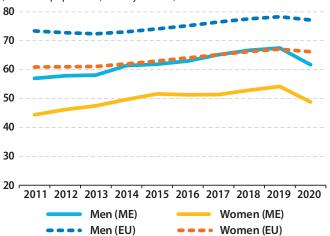
# Population by age group, Montenegro and EU, 2021

(% of total population, 1 January)



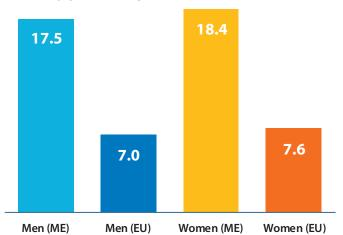
## Employment rate, Montenegro and EU

(% of total population, 20-64 years old)



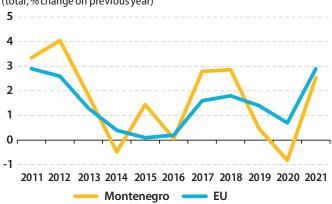
# Unemployment rate, Montenegro and EU, 2020

(% of active population 15-74 years old)



# Annual average inflation rate (HICP), Montenegro and EU

(total, % change on previous year)

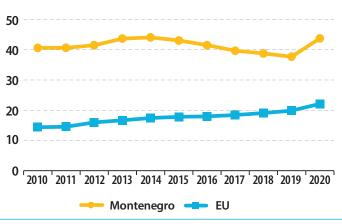


Note: Montenegro: data supplied by and under the responsibility of the national statistical authority

# Renewable energy sources, Montenegro and EU

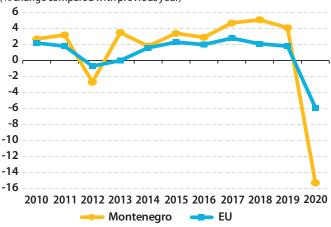
(% of total energy production)

60



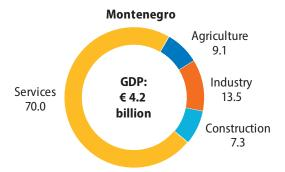
# Real change in gross domestic product, Montenegro and EU

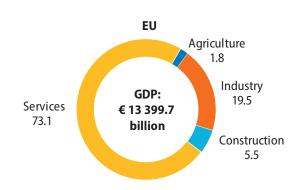
(% change compared with previous year)



# Distribution of the economy by sector, Montenegro and EU, 2020

 $(\%\,share\,of\,total\,gross\,value\,added)$ 





# **North Macedonia**



Population, 2021 (million, 1 January)

2.1

Most similar EU Member State: Slovenia: 2.1

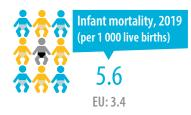
Pop (per

Population density, 2019 (persons per km²)

83.4

Most similar EU Member State: Romania: 82.7

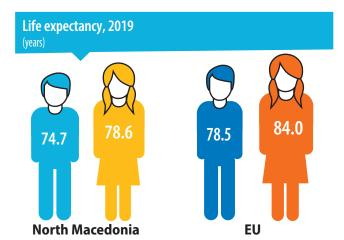





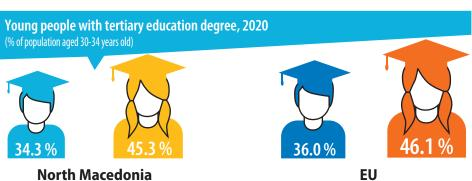
**Total fertility rate, 2019** 

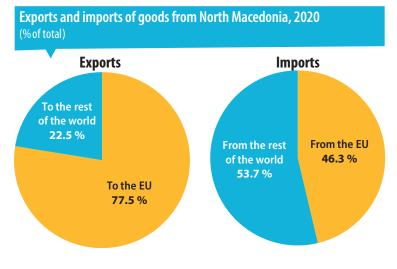
Youth unemployment, 2020 (% of labour force aged 15-24 years)


35.7 EU: 17.5





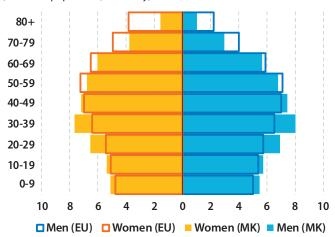






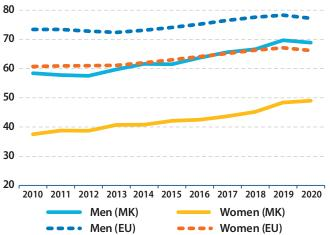
# Population by age group, North Macedonia and EU, 2021

(% of total population, 1 January)



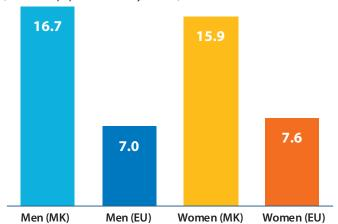
## **Employment rate, North Macedonia and EU**

(% of total population, 20-64 years old)



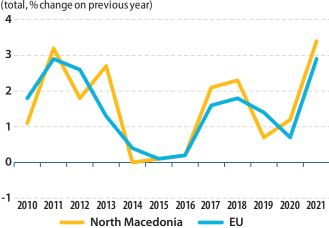
# Unemployment rate, North Macedonia and EU, 2020

(% of active population 15-74 years old)



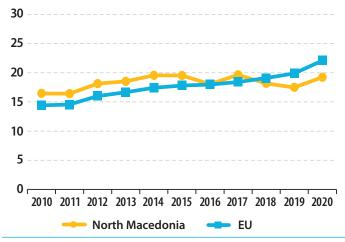
# Annual average inflation rate (HICP), North Macedonia and EU

(total, % change on previous year)

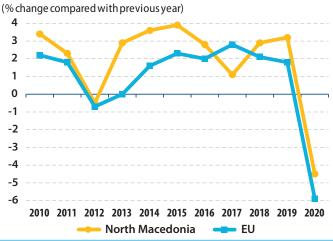


# Renewable energy sources, North Macedonia and EU


(% of total energy production)

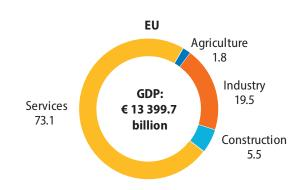


# Real change in gross domestic product, North Macedonia and EU



# Distribution of the economy by sector, North Macedonia and EU, 2020





# **Albania**



Population, 2021 (million, 1 January) Most similar EU Member State: Lithuania: 2.8 Population density, 2019 (persons per km²)

Most similar EU Member State: **Cyprus: 95.7** 




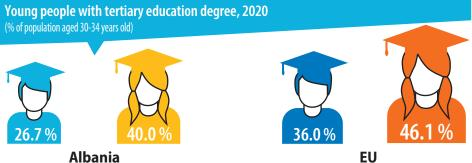


Youth unemployment, 2020 (% of labour force aged 15-24 years)

26.5


Note: Albania: data supplied by and under the responsibility





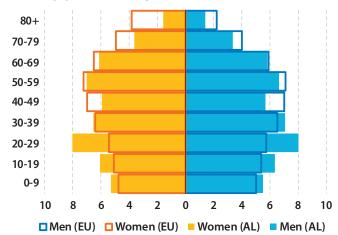
Note: Albania: data supplied by and under the responsibility of the national statistical authority.





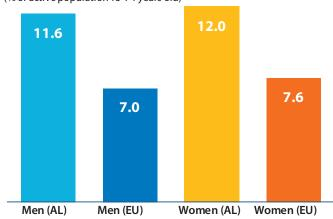
## Population by age group, Albania and EU, 2021

(% of total population, 1 January)



# Unemployment rate, Albania and EU, 2020

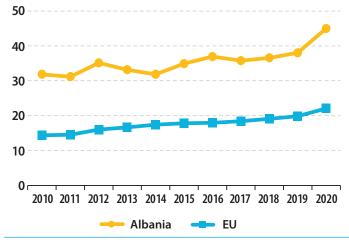
(% of active population 15-74 years old)



Note: Albania: data supplied by and under the responsibility of the national statistical authority, estimated.

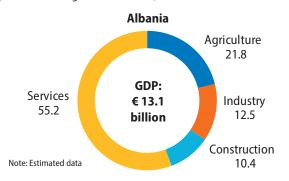
# Renewable energy sources, Albania and EU

(% of total energy production)



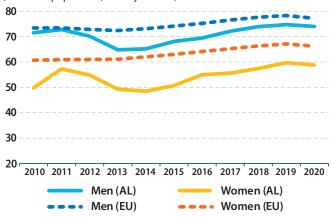
# Distribution of the economy by sector, Albania and EU, 2020

(% share of total gross value added)



## **Employment rate, Albania and EU**

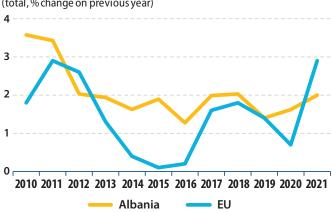
(% of total population, 20-64 years old)



Note: Albania: data supplied by and under the responsibility of the national statistical authority, estimated

# Annual average inflation rate, Albania (CPI) and EU (HICP)

(total, % change on previous year)



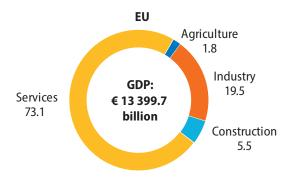
Note: Albania: data supplied by and under the responsibility of the national statistical authority.

# Gross domestic product at market prices, Albania

(million EUR, current prices)



Note: 2019 provisional, 2020 estimated. Real change in GDP not available.



# Serbia





Population density, 2019 (persons per km²)

90.5

Most similar EU Member State: Spain: 93.8

EU: 17.5

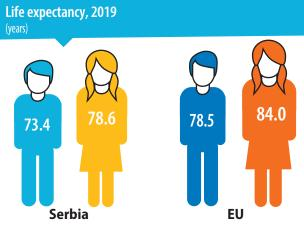
GDP per capita, 2021 (EUR)

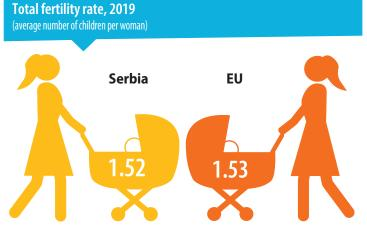
7 780
EU: 32 270

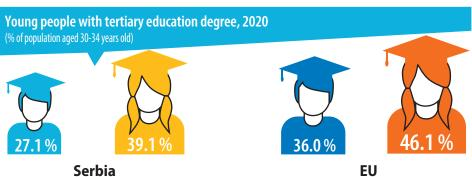
Note: Serbia: provisional.

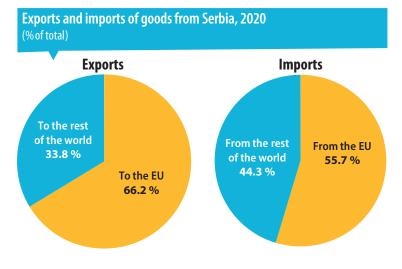



Youth unemployment, 2020 (% of labour force aged 15-24 years)





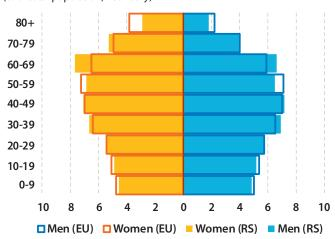






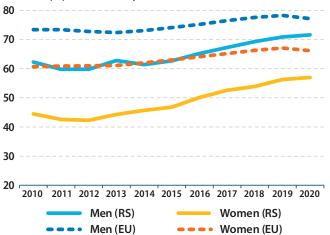
# Population by age group, Serbia and EU, 2021

(% of total population, 1 January)



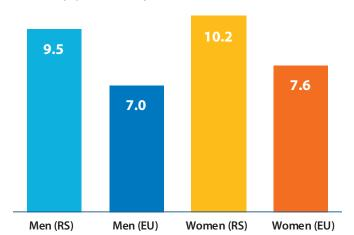
## **Employment rate, Serbia and EU**

(% of total population, 20-64 years old)



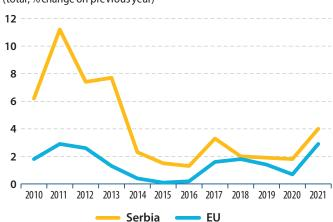
# Unemployment rate, Serbia and EU, 2020

(% of active population 15-74 years old)



# Annual average inflation rate (HICP), Serbia and EU


(total, % change on previous year)



# Renewable energy sources, Serbia and EU

(% of total energy production)

30 25



(% change compared with previous year) 2010 2011 2012 2013 2014 2015 2016 2017 2018 2019 2020 2021 Serbia

# Distribution of the economy by sector, Serbia and EU, 2021

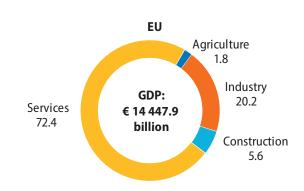
Serbia

2010 2011 2012 2013 2014 2015 2016 2017 2018 2019 2020

EU

Serbia





# **Turkey**



Population, 2021 (million, 1 January)

83.6

Most similar EU Member State:
Germany: 83.2

Population density, 2019 (persons per km²)

107.7

Most similar EU Member State: Austria: 107.6



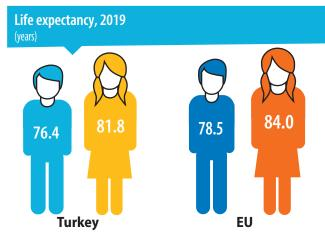
Infant mortality, 2019 (per 1 000 live births)


9.1

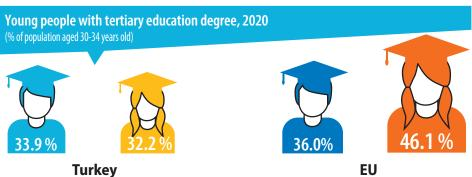
EU: 3.4

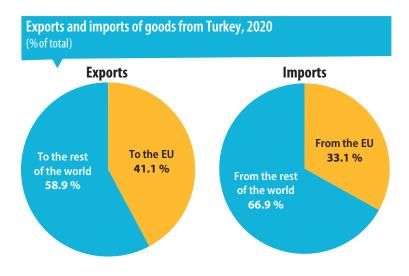
Youth unemployment, 2020 (% of labour force aged 15-24 years)


> 25.1 EU: 17.5





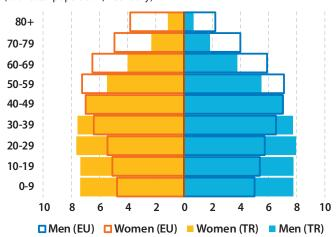






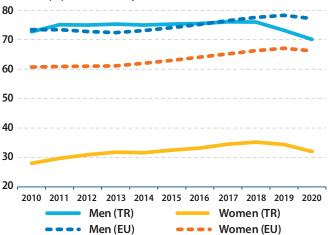
# Population by age group, Turkey and EU, 2021

(% of total population, 1 January)



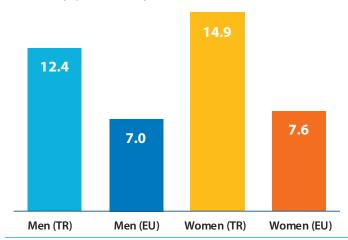
# **Employment rate, Turkey and EU**

(% of total population, 20-64 years old)



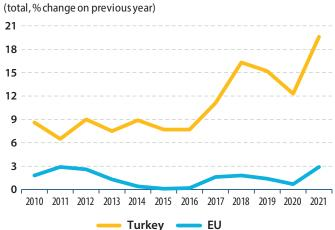
# Unemployment rate, Turkey and EU, 2020

(% of active population 15-74 years old)



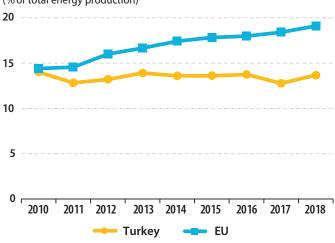
# Annual average inflation rate (HICP),

Turkey and EU



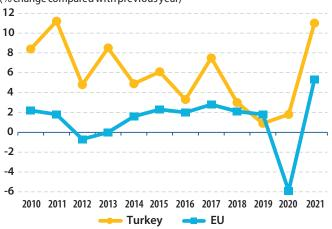
# Renewable energy sources, Turkey and EU

(% of total energy production)

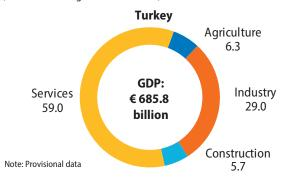


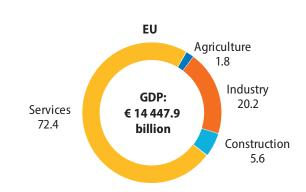
# Real change in gross domestic product, **Turkey and EU**

(% change compared with previous year)



# Distribution of the economy by sector, Turkey and EU, 2021





# **Bosnia and Herzegovina**



(million, 1 January) Most similar EU Member State:

Note: Bosnia and Herzegovina: provisional.

GDP per capita, 2017 (EUR)

Note: Bosnia and Herzegovina: data supplied by and under the responsibility of the national statistical authority.

Population, 2019 Croatia: 4.1

> Infant mortality, 2019 (per 1 000 live births) Data not available

EU: 3.4

Total fertility rate, 2019

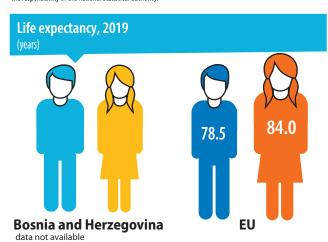


Ireland: 71.9 Note: Bosnia and Herzegovina: data supplied by and under

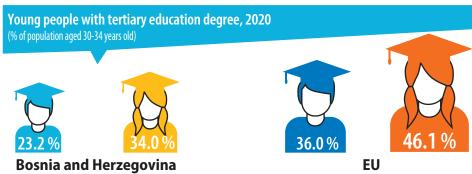
the responsibility of the national statistical authority.

Youth unemployment, 2020 (% of labour force aged 15-24 years)

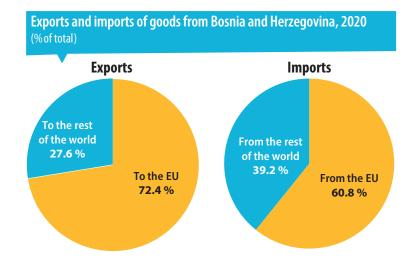
Note: Bosnia and Herzegovina: data supplied by and under the responsibility of the national statistical authority.








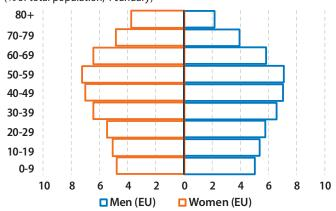
Note: Bosnia and Herzegovina: data supplied by and under the responsibility of the national statistical authority.





# Population by age group, Bosnia and Herzegovina and EU, 2021

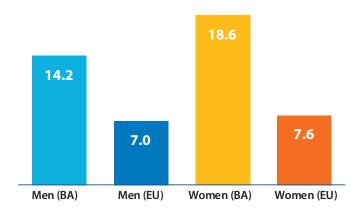
(% of total population, 1 January)



Note: Bosnia and Herzegovina: data not available

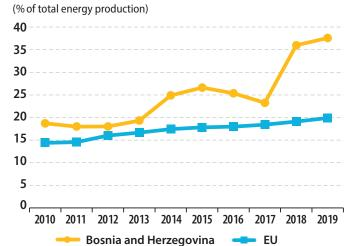
# Unemployment rate, Bosnia and Herzegovina and EU, 2020

(% of active population 15-74 years old)



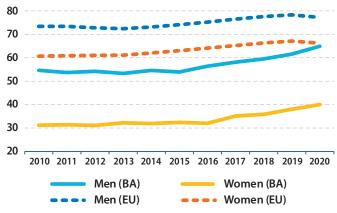
Note: Bosnia and Herzegovina: data supplied by and under the responsibility of the national statistical authority.

# Renewable energy sources, Bosnia and Herzegovina and EU



# Employment rate, Bosnia and Herzegovina and EU

(% of total population, 20-64 years old)

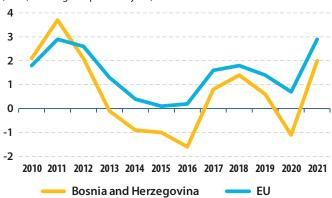


Note: Bosnia and Herzegovina: data supplied by and under the responsibility of the national statistical authority.

# Annual average inflation rate,

## Bosnia and Herzegovina (CPI) and EU (HICP)

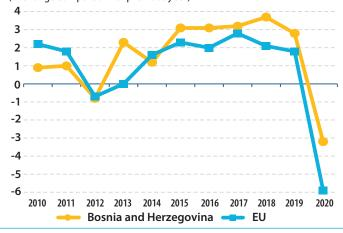
(total, % change on previous year)



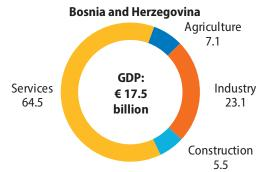
Note: Bosnia and Herzegovina: data supplied by and under the responsibility of the national statistical authority.

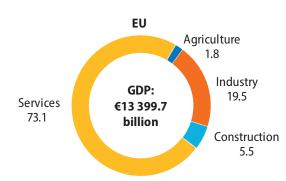
# Real change in gross domestic product, Bosnia and Herzegovina and EU

(% change compared with previous year)



# Distribution of the economy by sector, Bosnia and Herzegovina and EU, 2020





# Kosovo



Population, 2020 (million, 1 January) Most similar EU Member State: Latvia: 1.9

163.4

Population density, 2019 (persons per km²)

Most similar EU Member State: **Denmark: 138.5** 

Note: Kosovo: data supplied by and under the responsibility of the national statistical authority.

Youth unemployment, 2020 (% of labour force aged 15-24 years)

Note: Kosovo: data supplied by and under the responsibility



Note: Kosovo: data supplied by and under the responsibility of the national statistical authority.



Infant mortality, 2019 (per 1 000 live births)

8.7

EU: 3.4



Kosovo



**Total fertility rate, 2019** (average number of children per woman)



(% of population aged 30-34 years old)

Young people with tertiary education degree, 2020

Kosovo

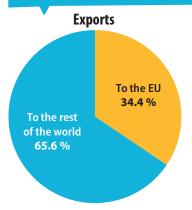


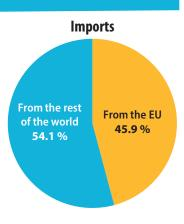
36.0%




Note: Kosovo: data supplied by and under the responsibility of the national statistical authority.

# Exports and imports of goods from Kosovo, 2020 (% of total)

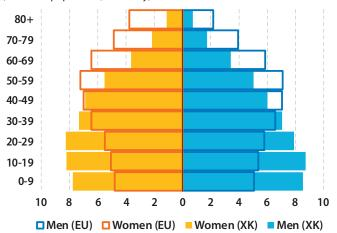






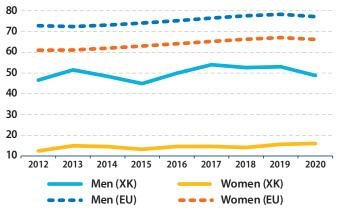
## Population by age group, Kosovo and EU, 2020

(% of total population, 1 January)



# **Employment rate, Kosovo and EU**

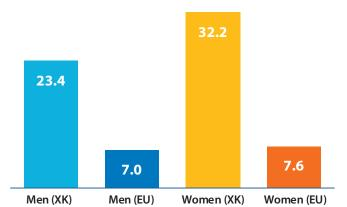
(% of total population, 20-64 years old)



Note: Kosovo: data supplied by and under the responsibility of the national statistical authority.

# Unemployment rate, Kosovo and EU, 2020

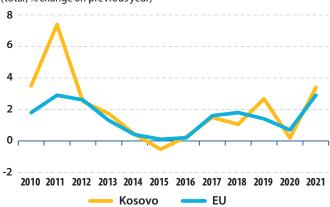
(% of active population 15-74 years old)



Note: Kosovo: data supplied by and under the responsibility of the national statistical authority.

# Annual average inflation rate (HICP), Kosovo and EU

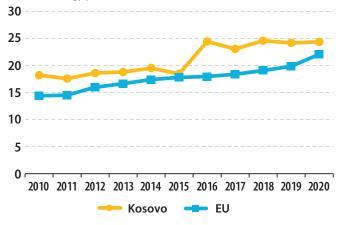
(total, % change on previous year)



Note: Kosovo: data supplied by and under the responsibility of the national statistical authority.

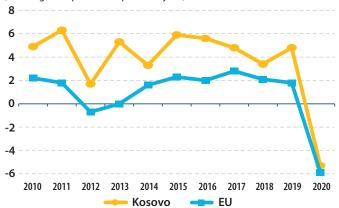
# Renewable energy sources, Kosovo and EU

(% of total energy production)

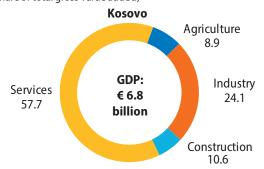


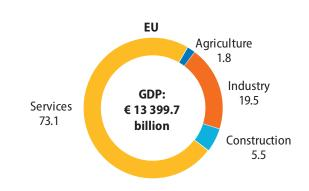
# Real change in gross domestic product, Kosovo and EU

(% change compared with previous year)



# Distribution of the economy by sector, Kosovo and EU, 2020





# Statistical cooperation with the Western Balkans and Turkey

Among the EU Member States, statistics are coordinated by Eurostat, the statistical office of the EU, through the European statistical system (ESS). The ESS is based on the harmonisation of statistical concepts, methodologies, definitions and methods, which enable the collection of reliable, robust and comparable statistics among EU Member States, EFTA and the Western Balkans and Turkey.

Reliable and comparable statistics are a precondition for a successful accession process. The EU acquis in the field of statistics requires the existence of a statistical infrastructure based on principles such as professional independence, objectivity, impartiality, commitment to quality, reliability, transparency, confidentiality of individual data and equal access of official statistical data for all users. The EU acquis also covers methodology, classifications and procedures for data collection. Little transposition into national legislation is needed, as the majority of the EU acquis takes the form of regulations which are directly applicable in EU Member States.

# Official statistics play a triple role in the enlargement process:

- the EU acquis (Chapter 18) defines the harmonisation of statistics with EU standards and rules which have to be achieved in the pre-accession period;
- they serve other EU policy areas by providing data for monitoring changes and assessing the impact of policies chosen;
- they provide statistical indicators for monitoring the implementation of the Instruments of pre-Accession (IPA) programmes.

Eurostat monitors the compliance of national statistical systems with the EU acquis in the field of statistics. Eurostat also provides technical assistance and support to national statistical authorities and other producers of official statistics. Some instruments — statistical training courses, traineeships, study visits, management training, and participation in meetings within the ESS — aim to reinforce human skills in the Western Balkans and Turkey. In addition, Eurostat conducts peer reviews and adapted global assessments of the statistical systems in the Western Balkans and Turkey.

While basic principles and institutional frameworks for producing statistics are already in place, the Western Balkans and Turkey are expected to increase the volume and quality of their data progressively and to transmit these data to Eurostat in the context of the EU's enlargement process. The final objective of the EU in relation to official statistics is to obtain harmonised, high-quality data that conform to both European and international standards. Eurostat collects data on an annual basis and this exercise also provides an opportunity to offer methodological recommendations to the Western Balkans and Turkey. Eurostat plays a key role in improving transparency for the Western Balkans and Turkey by publishing data, both in publications such as this one and through its free dissemination database (Eurobase).

# For more information, see:

 $https://ec.europa.eu/eurostat/statistics-explained/index.php/Enlargement\_policy\_and\_statistical\_cooperation$ 

# National statistical authorities of the Western Balkans and Turkey

#### **MONTENEGRO**

Statistical Office of Montenegro

http://www.monstat.org/eng/

#### **NORTH MACEDONIA**

State Statistical Office

http://www.stat.gov.mk/Default\_en.aspx

# **ALBANIA**

Institute of Statistics

http://www.instat.gov.al/en/home.aspx

# **SERBIA**

Statistical Office of the Republic of Serbia

http://www.stat.gov.rs/en-US/

#### **TURKEY**

Turkish Statistical Institute

http://www.turkstat.gov.tr/

# **BOSNIA AND HERZEGOVINA**

Agency for Statistics of Bosnia and Herzegovina

http://www.bhas.ba/?lang=en

# **KOSOVO**

Kosovo Agency of Statistics

http://ask.rks-gov.net/en/

# **Sources**

The figures shown in this document are based on statistics extracted in March 2022 from Eurostat's database:

## https://ec.europa.eu/eurostat/data/database

Unless otherwise stated, data for the candidate countries and potential candidates have been collected and validated by Eurostat according to the standards used for EU Member States.

Data were extracted from the following specific Eurostat datasets:

#### **DEMOGRAPHY AND HEALTH**

- Population (demo\_gind)
- Population density (demo\_r\_d3dens);
   national data for Bosnia and Herzegovina and Kosovo
- Population by age groups (demo\_pjangroup); Bosnia and Herzegovina not available
- Life expectancy at birth (demo\_mlexpec); Bosnia and Herzegovina not available
- Fertility rate (demo\_find); Bosnia and Herzegovina not available
- Infant mortality rate (demo\_minfind)

## LABOUR MARKET AND EDUCATION

- Employment rate (Ifsi\_emp\_a); national data for Albania, Bosnia and Herzegovina and Kosovo
- Unemployment rate (une\_rt\_a); national data for Albania, Bosnia and Herzegovina and Kosovo
- Youth unemployment rate (une\_rt\_a); national data for Albania, Bosnia and Herzegovina and Kosovo
- Attained tertiary education (30-34 years old) (edat\_lfs\_9914);
   national data for Albania, Bosnia and Herzegovina and Kosovo

# **ECONOMY, TRADE AND FINANCE**

- Gross domestic product (GDP) (nama\_10\_gdp)
- GDP per capita (nama\_10\_pc); national data for Bosnia and Herzegovina and Kosovo
- Real change in GDP (nama\_10\_gdp);
   Albania not available
- Consumer price inflation (prc\_hicp\_aind);
   national data for Montenegro, Albania, Bosnia and Herzegovina and Kosovo
- Exports of goods (ext\_lt\_intercc)
- Imports of goods (ext\_lt\_intercc)

# **INDUSTRY, ENERGY AND COMMUNICATIONS**

- Distribution of economy by sector (nama\_10\_a10)
- Share of renewables in energy production (nrg\_ind\_ren); Eurostat SHARES data for Turkey
- Households with internet access (isoc\_ci\_in\_h)

# Basic figures on the Western Balkans and Turkey

**2022 EDITION** 

The Factsheets of Basic figures on Western Balkans and Turkey presents series of basic statistical data for five candidate countries and two potential candidates and compares them with EU data. The candidate countries, at the time of writing, were: Montenegro, North Macedonia, Albania, Serbia and Turkey, while the potential candidates were Bosnia and Herzegovina and Kosovo.

With data up to and including the year 2021, this publication presents indicators from various domains such as demography, education, labour market, inflation, trade, GDP, energy, etc.

For more information <a href="https://ec.europa.eu/eurostat/">https://ec.europa.eu/eurostat/</a>

