Demographic developments in the Western Balkans and Turkey

FACTSHEETS 2021 edition





This document should not be considered as representative of the European Commission's official position.

Luxembourg: Publications Office of the European Union, 2021

© European Union, 2021



The reuse policy of European Commission documents is implemented based on Commission Decision 2011/833/EU of 12 December 2011 on the reuse of Commission documents (OJ L 330, 14.12.2011, p. 39).

Except otherwise noted, the reuse of this document is authorised under a Creative Commons Attribution 4.0 International (CC-BY 4.0) licence (https://creativecommons.org/licenses/by/4.0/). This means that reuse is allowed provided appropriate credit is given and any changes are indicated.

Copyright for illustrations: © European Union

Cover image: Max Yakovlev (http://www.pixabay.com)

For any use or reproduction of elements that are not owned by the European Union, permission may need to be sought directly from the respective rightholders.

For more information, please consult: https://ec.europa.eu/eurostat/about/policies/copyright

PDF KS-02-21-839-EN-N ISBN 978-92-76-39457-0 doi:10.2785/070122

Contents

Introduction	4
Montenegro	5
North Macedonia	7
Albania	9
Serbia	11
Turkey	13
Bosnia and Herzegovina	15
Kosovo*	16
European Union	18
Statistical cooperation with the Western Balkans and Turkey	20
National statistical authorities of the Western Balkans and Turkey	20
Sources	21

* This designation is without prejudice to positions on status, and is in line with UNSCR 1244/1999 and the ICJ Opinion on the Kosovo declaration of independence.

Introduction

Demographic developments in the Western Balkans and Turkey — 2021 edition

The 2021 edition of the Demographic developments in the Western Balkans and Turkey presents, for five candidate countries and two potential candidates, same or similar statistical indicators as Eurostat's Demographic change in Europe — Country factsheets that contain information on the EU Member States. The factsheets on the Member States accompanied the Report from the Commission on the impact of demographic change. Although in the selection of the indicators a maximum country coverage has been sought, there is missing information for Albania (Population by education level), Bosnia and Herzegovina (Population by age group (pyramid); Population age structure; Total fertility rate; Life expectancy at birth and at age 65; Median age; Old-age dependency ratio; Share of single households; Young adults neither in employment nor in education or training (NEET); Population by education level) and Kosovo (Consumption per capita; Population by education level).

The candidate countries, at the time of writing, were: Montenegro, North Macedonia, Albania, Serbia and Turkey, while the potential candidates were Bosnia and Herzegovina and Kosovo.

Eurostat collects data from national statistical authorities and releases a range of publications, all of which are free of charge, on its website in PDF format: https://ec.europa.eu/eurostat/web/main/publications/all-publications.

More details on the statistical cooperation with the Western Balkans and Turkey, and links to the websites of their national statistical authorities and to the data sources of the figures and graphs can be found at the end of the publication.

Statistics Explained

Statistics Explained (https://ec.europa.eu/eurostat/statistics-explained/index.php) is a wiki-based system that presents statistical topics in an easy to understand way; it is composed of articles that together make up an encyclopaedia of statistics. There is a wide range of articles on enlargement countries: https://ec.europa.eu/eurostat/statistics-explained/index.php/Enlargement_countries_-_statistical_overview

Extraction date

Data were extracted in May 2021.

Contact details

Eurostat — Unit B3: Enlargement, neighbourhood and development cooperation

5, rue Alphonse Weicker

2721 Luxembourg

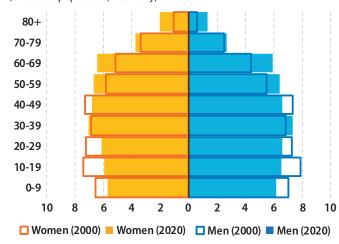
LUXEMBOURG

E-mail: estat-statistical-cooperation@ec.europa.eu

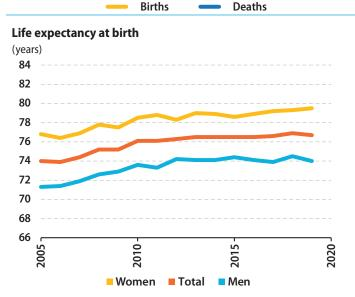
Montenegro



Population by age group, 2000 and 2020 (% of total population, 1 January)



Live births and deaths (thousand) 12 10 8 6 2 0 2005-2010-2015-2020-1995 2000 1990

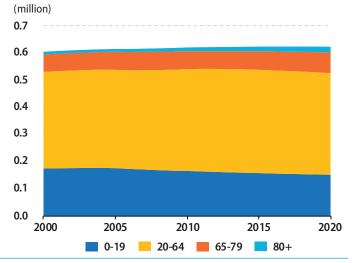


Population age structure, age groups

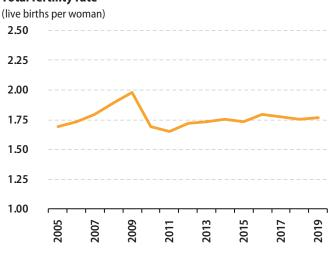
n%

of the EU average

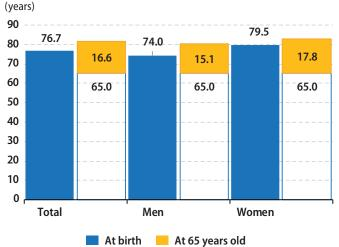
(in PPP)

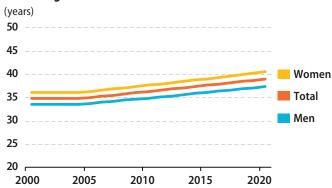






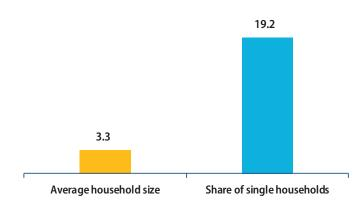
Life expectancy, at birth and at 65 years old, 2019



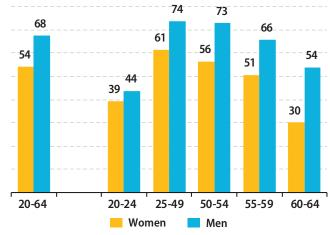




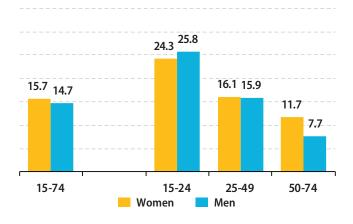
(persons per household; % of households)



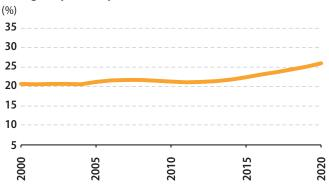






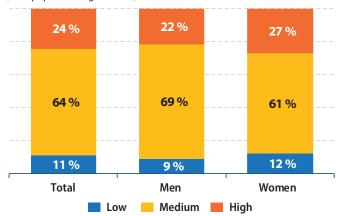


Old-age dependency ratio

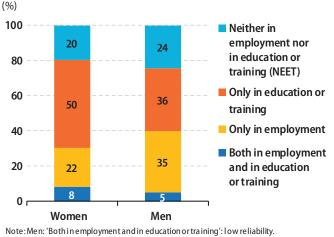


Population by education level, 2019

(% of population aged 20-64)

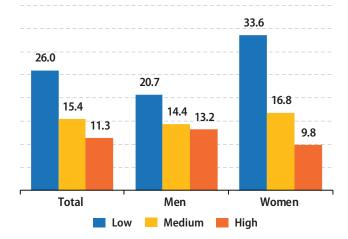


Education and employment status of young adults (18-24 years), 2019

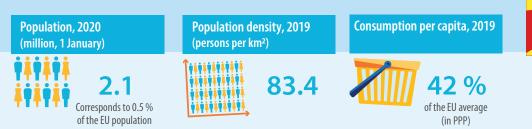




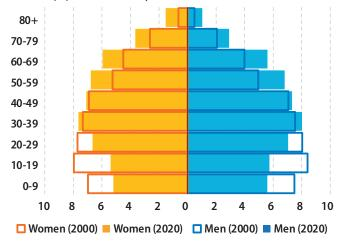
(% of active population 15-74 years old)

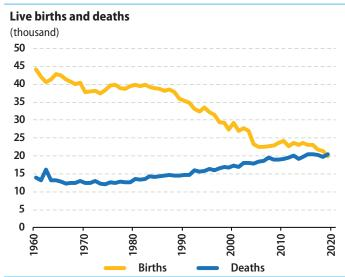


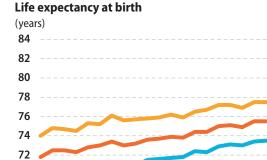
North Macedonia



Population by age group, 2000 and 2020 (% of total population, 1 January)







2005 -

Women Total Men

70

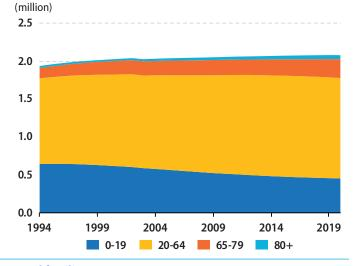
68

66

1995

2000

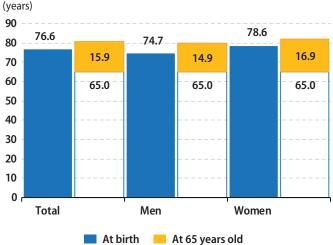
Population age structure, age groups







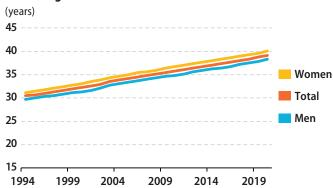
Life expectancy, at birth and at 65 years old, 2019



2010

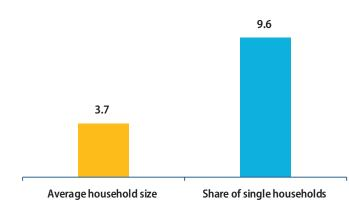
2015 -

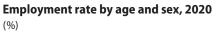
2020-

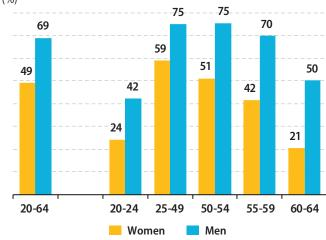


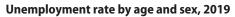


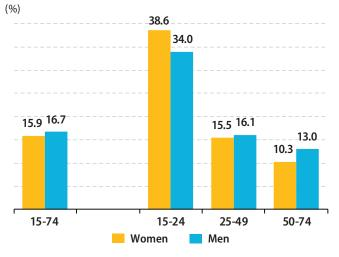
(persons per household; % of households)



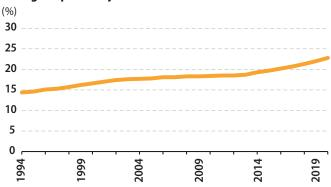






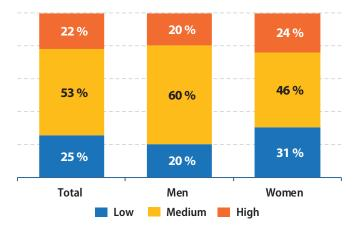


Old-age dependency ratio

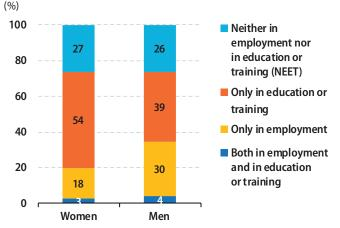


Population by education level, 2020

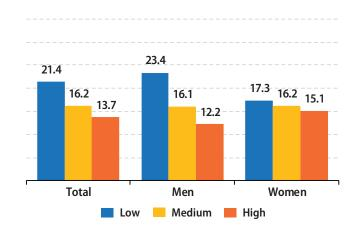
(% of population aged 20-64)



Education and employment status of young adults (18-24 years), 2020



Unemployment rate by education level and sex, 2020 (% of active population 15-74 years old)

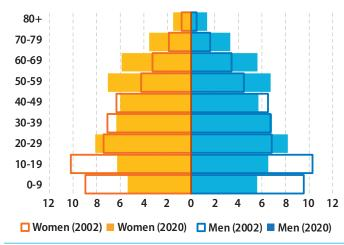


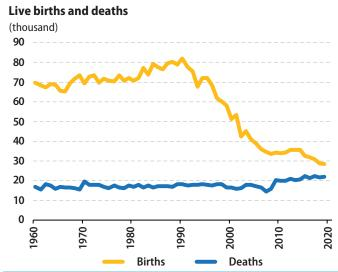
. Demographic developments in the Western Balkans and Turkey — factsheets 2021 edition 🔳 eurostat

Albania

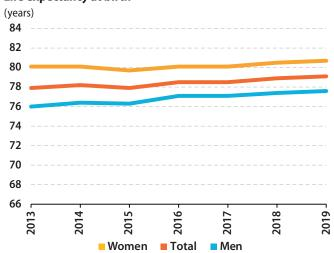


Population by age group, 2002 and 2020 (% of total population, 1 January)







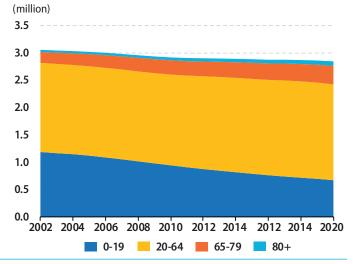


Population age structure, age groups

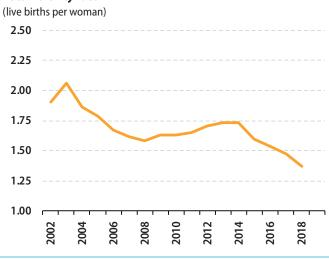
%

of the EU average

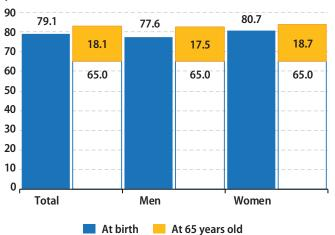
(in PPP)

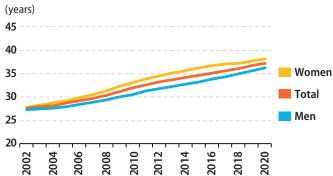


Total fertility rate



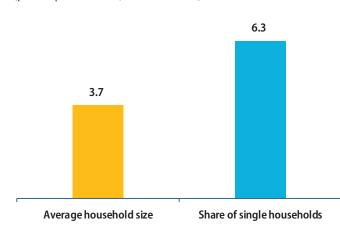
Life expectancy, at birth and at 65 years old, 2019 (years)

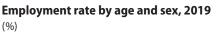


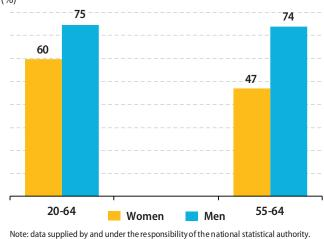


Household structure, 2019

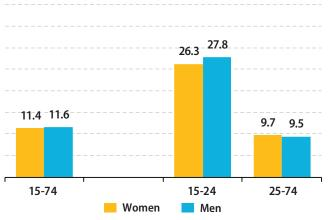
(persons per household; % of households)





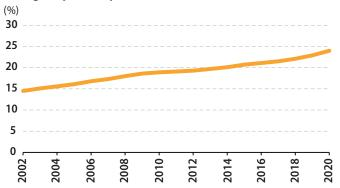






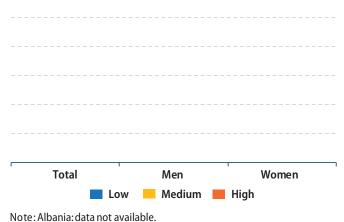
Note: data supplied by and under the responsibility of the national statistical authority.

Old-age dependency ratio

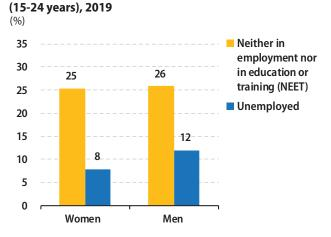


Population by education level, 2020

(% of population aged 20-64))

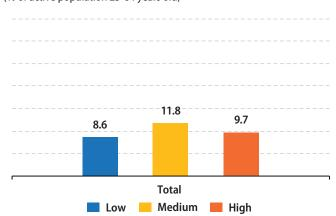


Unemployment status of young adults



Note: data supplied by and under the responsibility of the national statistical authority.

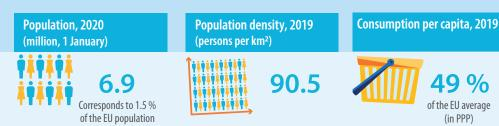
Unemployment rate by education level, 2019 (% of active population 25-64 years old)



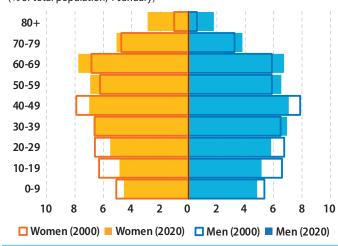
Note: data supplied by and under the responsibility of the national statistical authority.

(%)

Serbia

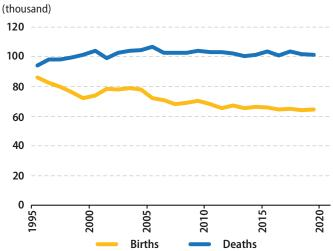


Population by age group, 2000 and 2020 (% of total population, 1 January)



Live births and deaths

Note: break in series 2011.

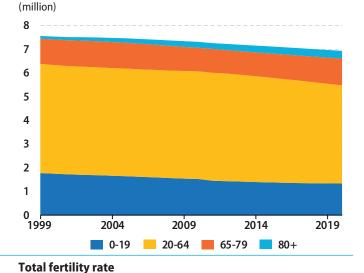



Population age structure, age groups

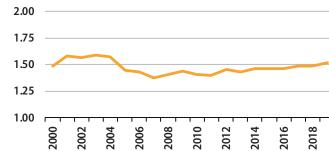
%

of the EU average

(in PPP)



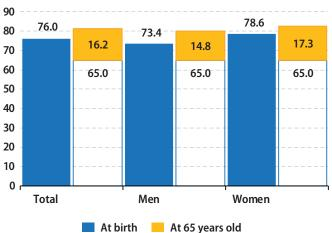




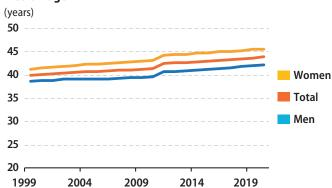
Note: break in series 2011.

Life expectancy at birth (years) . 84 82 80 78 76 74 72 70 68 66 2015 -2020 -2010 2000 2005 Women Total Men

Life expectancy, at birth and at 65 years old, 2019 (years)

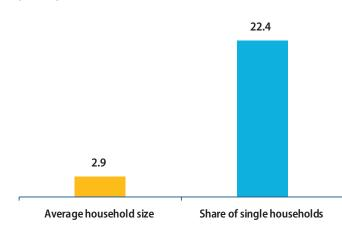


eurostat Demographic developments in the Western Balkans and Turkey — factsheets 2021 edition_

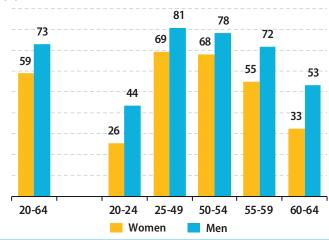




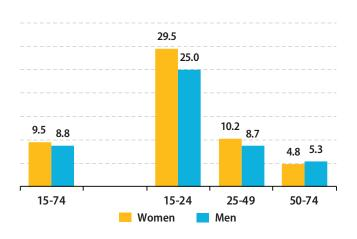
(persons per household; % of households)



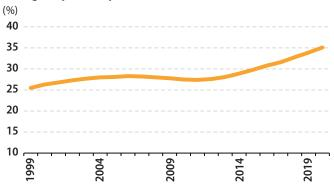
Employment rate by age and sex, 2020 (%)





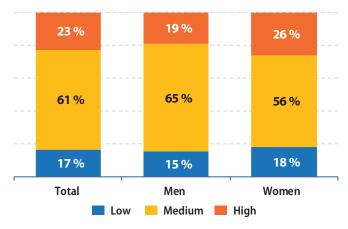


Old-age dependency ratio

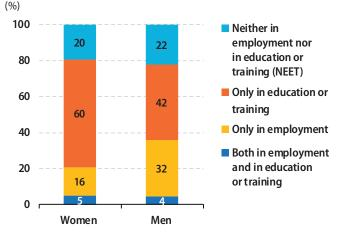


Population by education level, 2020

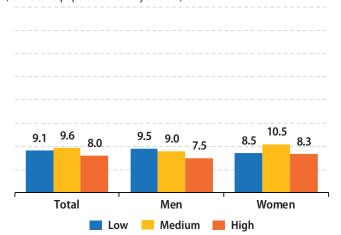
(% of population aged 20-64)



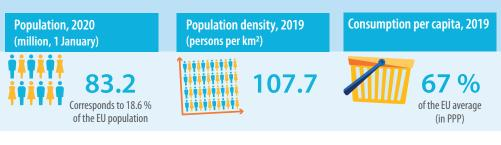
Education and employment status of young adults (18-24 years), 2020



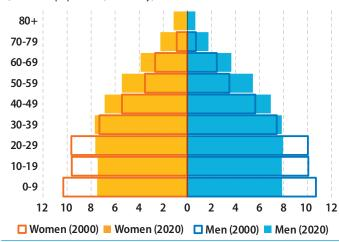
Unemployment rate by education level and sex, 2020 (% of active population 15-74 years old)



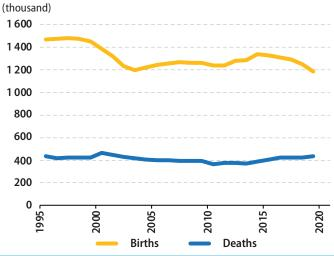
Turkey



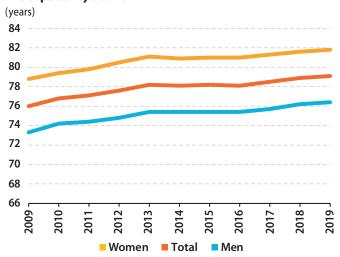
Population by age group, 2000 and 2020 (% of total population, 1 January)



Live births and deaths

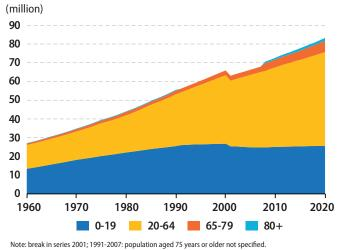




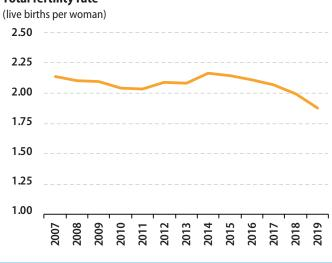




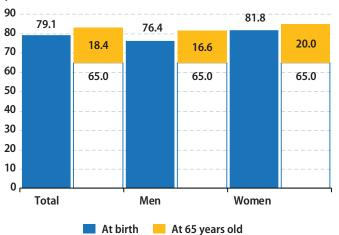
Population age structure, age groups

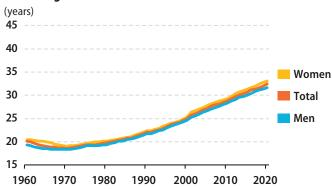


Total fertility rate



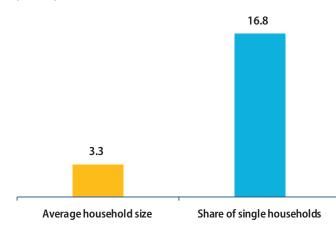
Life expectancy, at birth and at 65 years old, 2019 (years)



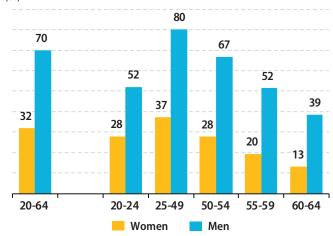




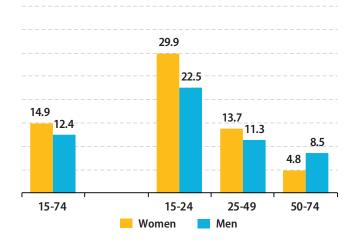
(persons per household; % of households)



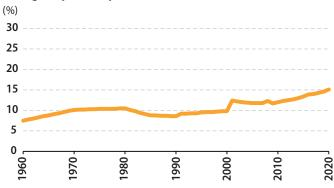
Employment rate by age and sex, 2020 (%)





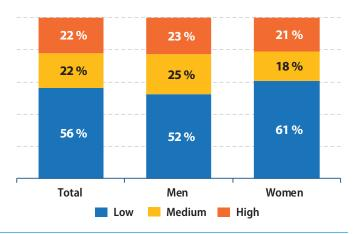


Old-age dependency ratio

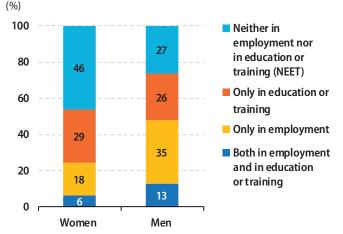


Population by education level, 2020

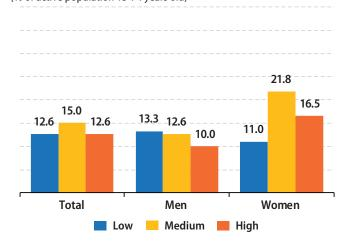
(% of population aged 20-64)



Education and employment status of young adults (18-24 years), 2020

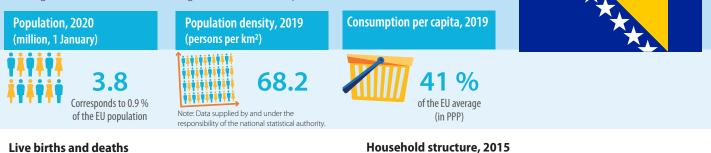


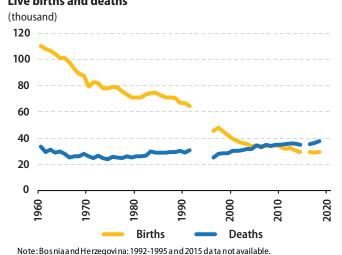
Unemployment rate by education level and sex, 2020 (% of active population 15-74 years old)



Bosnia and Herzegov

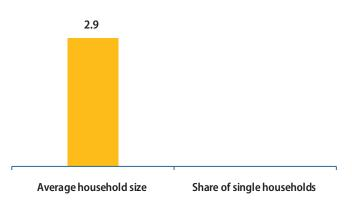
Missing charts on Bosnia and Herzegovina could not be presented because of lack of data



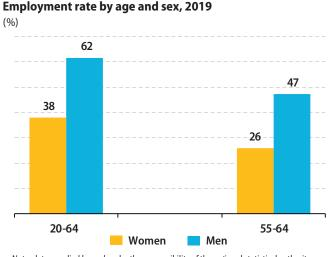


Household structure, 2015

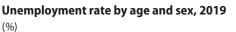
(persons per household; % of households)

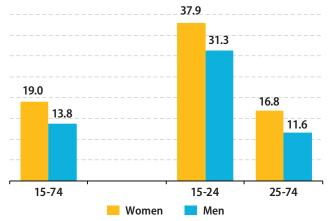


Note: data on the share of single households not a vailable.



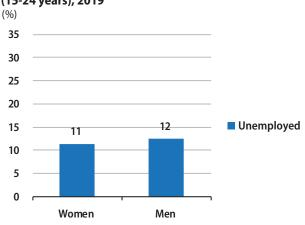






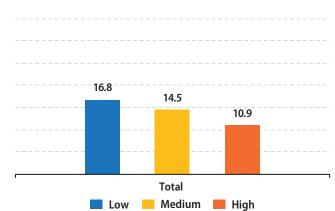


Unemployment status of young adults (15-24 years), 2019



Note : data supplied by and under the responsibility of the national statistical authority. NEET data not available


Unemployment rate by education level, 2019 (% of active population 15-74 years old)



Note: data supplied by and under the responsibility of the national statistical authority.

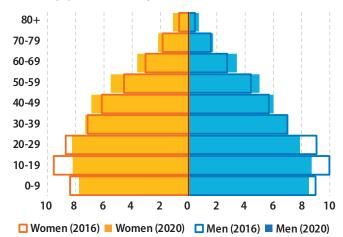
eurostat Demographic developments in the Western Balkans and Turkey — factsheets 2021 edition_

Kosovo

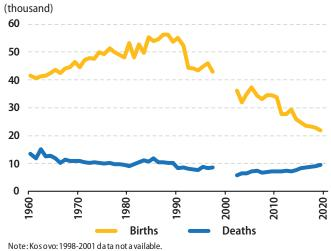


responsibility of the national statistical authority

Population by age group, 2016 and 2020 (% of total population, 1 January)

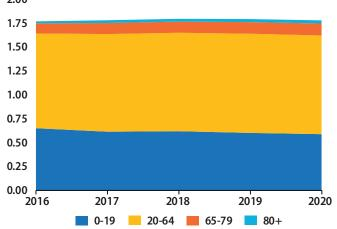


Live births and deaths

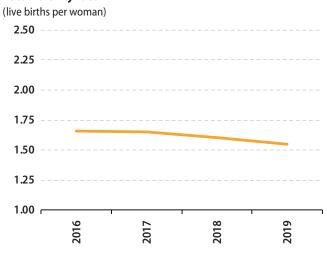


Population age structure, age groups (million) 2.00

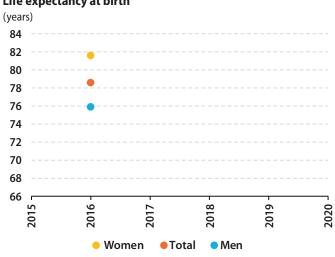
Data not available



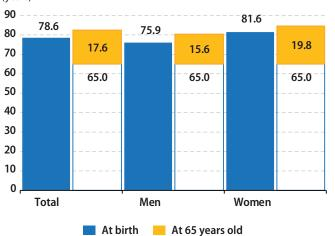


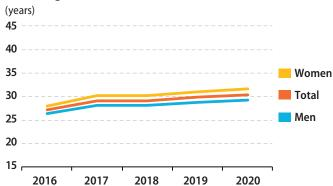


Life expectancy at birth

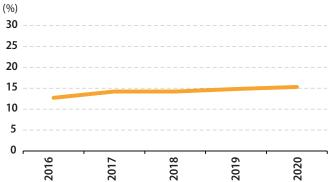


Life expectancy, at birth and at 65 years old, 2016 (years)



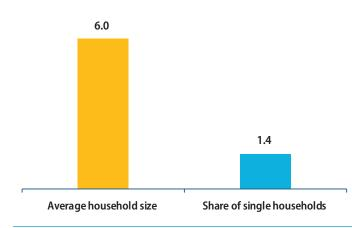


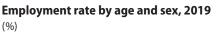
Old-age dependency ratio

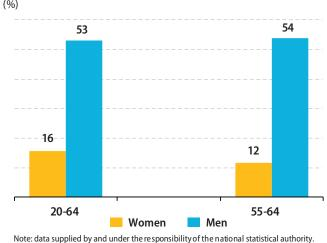


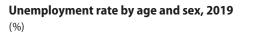
Household structure, 2018

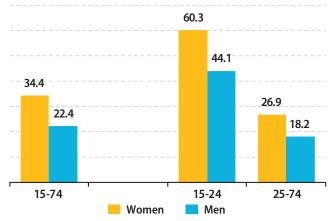
(persons per household; % of households)







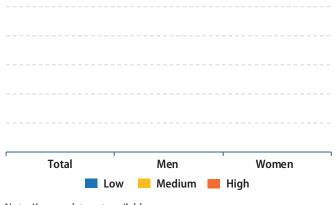






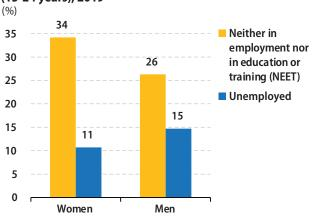
Population by education level, 2020

(% of population aged 20-64)



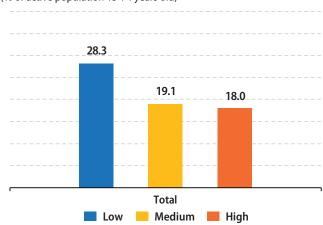
Note: Kosovo: data not available.

Unemployment status of young adults (15-24 years), 2019



Note: data supplied by and under the responsibility of the national statistical authority. NEET data: 2016.

Unemployment rate by education level, 2019 (% of active population 15-74 years old)



Note: data supplied by and under the responsibility of the national statistical authority.

European Union



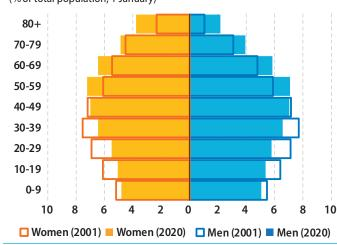
Population density, 2019 (million, 1 January) (persons per km²) 109

Consumption per capita, 2019 (EUR)

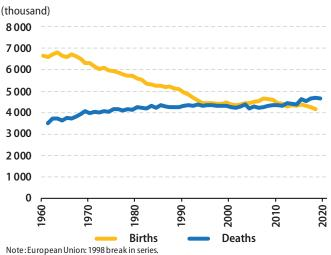
20 606

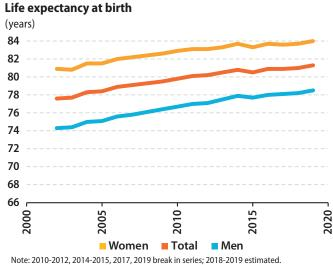
Population by age group, 2001 and 2020 (% of total population, 1 January)

Population, 2020

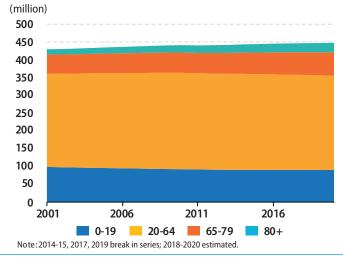


Live births and deaths

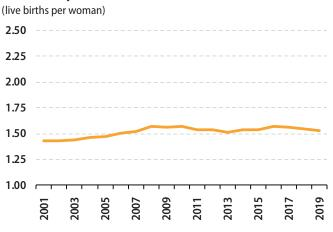




Population age structure, age groups

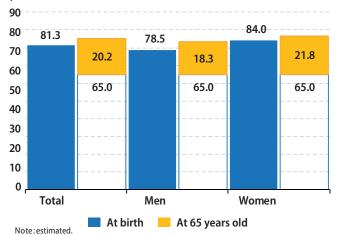


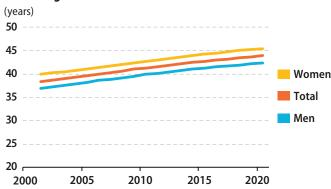
Total fertility rate



Note: 2010-12, 2014-2015, 2017, 2019 break in series; 2018-2019 estimated.

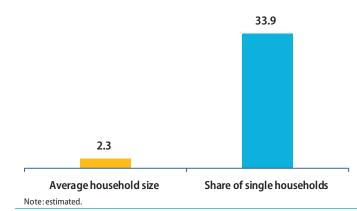
Life expectancy, at birth and at 65 years old, 2019 (years)

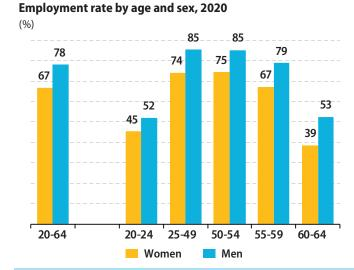




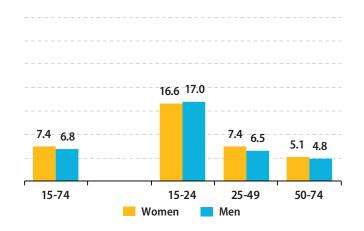


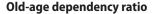
(persons per household; % of households)

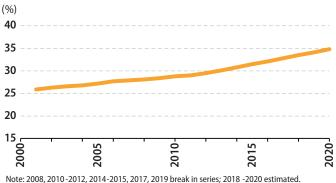




Unemployment rate by age and sex, 2020 (%)

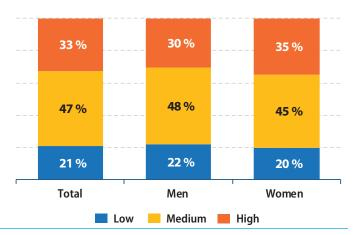






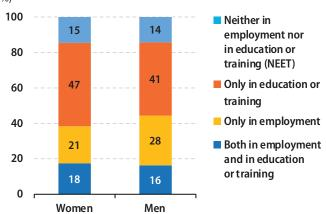
Population by education level, 2020

(% of population aged 20-64)

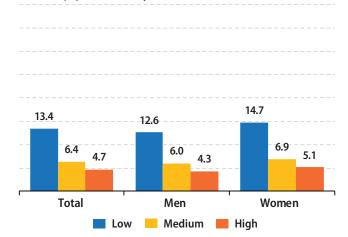


Education and employment status of young adults (18-24 years), 2020

(%)



Unemployment rate by education level and sex, 2020 (% of active population 15-74 years old)



Statistical cooperation with the Western Balkans and Turkey

Among the EU Member States, statistics are coordinated by Eurostat, the statistical office of the EU, through the European statistical system (ESS). The ESS is based on the harmonisation of statistical concepts, methodologies, definitions and methods, which enable the collection of reliable, robust and comparable statistics among EU Member States, EFTA and enlargement countries.

Reliable and comparable statistics are a precondition for a successful accession process. The EU *acquis* in the field of statistics requires the existence of a statistical infrastructure based on principles such as professional independence, objectivity, impartiality, commitment to quality, reliability, transparency, confidentiality of individual data and equal access of official statistical data for all users. The EU acquis also covers methodology, classifications and procedures for data collection. Little transposition into national legislation is needed, as the majority of the EU acquis takes the form of regulations which are directly applicable in EU Member States.

Official statistics play a triple role in the enlargement process:

- the EU acquis (Chapter 18) defines the harmonisation of statistics with EU standards and rules which have to be achieved in the pre-accession period;
- they serve other EU policy areas by providing data for monitoring changes and assessing the impact of policies chosen;
- they provide statistical indicators for monitoring the implementation of the Instrument for Pre-Accession Assistance (IPA) programmes.

Eurostat monitors the compliance of national statistical systems with the EU acquis in the field of statistics. Eurostat also provides technical assistance and support to national statistical authorities and other producers of official statistics. Some instruments — statistical training courses, traineeships, study visits, management training, and participation in meetings within the ESS — aim to reinforce human skills in candidate countries and potential candidates. In addition, Eurostat conducts peer reviews and adapted global assessments of the statistical systems in the candidate countries and potential candidates.

While basic principles and institutional frameworks for producing statistics are already in place, the candidate countries and potential candidates are expected to increase the volume and quality of their data progressively and to transmit these data to Eurostat in the context of the EU's enlargement process. The final objective of the EU in relation to official statistics is to obtain harmonised, high-quality data that conform to both European and international standards. Eurostat collects data on an annual basis and this exercise also provides an opportunity to offer methodological recommendations to candidate countries and potential candidates. Eurostat plays a key role in improving transparency for the candidate countries and potential candidates by publishing data, both in publications such as this one and through its free dissemination database (Eurobase).

For more information, see:

https://ec.europa.eu/eurostat/statistics-explained/index.php/Enlargement_policy_and_statistical_cooperation; https://ec.europa.eu/eurostat/statistics-explained/index.php?title=Enlargement_countries_-_statistical_overview

National statistical authorities of the Western Balkans and Turkey

MONTENEGRO

Statistical Office of Montenegro http://www.monstat.org/eng/

NORTH MACEDONIA

State Statistical Office http://www.stat.gov.mk/Default_en.aspx

ALBANIA

Institute of Statistics http://www.instat.gov.al/en/home.aspx

SERBIA

Statistical Office of the Republic of Serbia http://www.stat.gov.rs/en-US/

TURKEY

Turkish Statistical Institute http://www.turkstat.gov.tr/

BOSNIA AND HERZEGOVINA

Agency for Statistics of Bosnia and Herzegovina http://www.bhas.ba/?lang=en

KOSOVO Kosovo Agency of Statistics http://ask.rks-gov.net/en/

Sources

The factsheets do not include detailed notes on quality, or on methodological issues. For research or in-depth analysis, users are advised to access directly the data sources listed below and the associated metadata, as well as the dedicated sections and Statistics explained articles on Eurostat's web site:

- Population: demography, population projections, census, asylum & migration
- Labour Market, including Labour Force Survey
- SDG 10 Reduced inequalities
- GDP per capita, consumption per capita and price level indices

The figures shown in this document are based on statistics extracted in May 2021 from Eurostat's database:

https://ec.europa.eu/eurostat/data/database

Unless otherwise stated, data for the candidate countries and potential candidates have been collected and validated by Eurostat according to the standards used for EU Member States.

Data were extracted from the following specific Eurostat datasets:

- Population (demo_pjan)
- Population density (demo_r_d3dens); national data for Bosnia and Herzegovina and Kosovo
- Actual individual consumption per capita in purchasing power standards (prc_ppp_ind); Kosovo not available
- Population pyramid (demo_pjangroup); Bosnia and Herzegovina not available
- Population age structure (demo_pjangroup) ; Bosnia and Herzegovina not available
- Live births and deaths (demo_gind)
- Total fertility rate (demo_frate); Bosnia and Herzegovina not available
- Life expectancy at birth (demo_mlexpec); Bosnia and Herzegovina not available
- Life expectancy at birth and at age 65 (demo_mlexpec); Bosnia and Herzegovina not available

- Median age (demo_pjanind); Bosnia and Herzegovina not available
- Old-age dependency ratio (demo_pjanind); Bosnia and Herzegovina not available
- Household structure (ilc_lvph01 and ilc_lvph03); Bosnia and Herzegovina not available for single households
- Population by education level (edat_lfs_9901); Albania, Bosnia and Herzegovina and Kosovo not available
- Employment rate by age and sex (Ifsa_ergan); national data for Albania, Bosnia and Herzegovina and Kosovo
- Status of young adults (18-24 years) (edat_lfse_18); national data for Albania, Bosnia and Herzegovina and Kosovo
- Unemployment rate by age and sex (Ifsa_urgan); national data for Albania, Bosnia and Herzegovina and Kosovo
- Unemployment rate by education level and sex (une_educ_a); national data for Albania, Bosnia and Herzegovina and Kosovo

Demographic developments in the Western Balkans and Turkey

2021 EDITION

The 2021 edition of the Demographic developments in the Western Balkans and Turkey presents, for five candidate countries and two potential candidates, same or similar statistical indicators as Eurostat's Demographic change in Europe — Country factsheets which contain information on the EU Member States. The candidate countries, at the time of writing, were: Montenegro, North Macedonia, Albania, Serbia and Turkey, while the potential candidates were Bosnia and Herzegovina and Kosovo.

With data up to and including the year 2020, this publication includes indicators shedding light on different aspects of the demographic development and living conditions in the candidate countries and potential candidates, from domains such as demography, fertility and mortality, education, labour market, etc.

For more information https://ec.europa.eu/eurostat/

