

ENVIRONMENT AND ENERGY

THEME 8 - 14/2002

ENVIRONMENT

Contents

Total environmental protection expenditure2
Environmental protection expenditure by branch of industry3
Environmental protection expenditure by environmental domain4
Environmental protection investment5
Current expenditure on

environmental protection6



Manuscript completed on: 25.10.2002 ISSN 1562-3106 Catalogue number: KS-NQ-02-014-EN-N © European Communities, 2002

Environmental protection expenditure by industry in the European Union

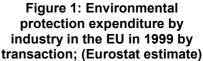
Ulf Johansson

Industry in the EU spent about 33 billion euro on environmental protection in 1999, according to recent Eurostat estimates. This is equal to 0.4% of total EU GDP or 2% of total industry gross value added (see Table 1).

Most money invested in new equipment focuses on improving ambient air and combating climate change. Half of the money aims at preventing the actual generation of pollution at the source, which may directly contribute to de-coupling environmental pressure from economic growth. According to the European Commission Enterprise DG, environmental protection measures have contributed to a significant de-coupling in manufacturing industry in the 1990s, in particular as regards emissions of acidifying substances such as sulphur dioxide and nitrogen oxides (*European competitiveness report 2002*).

Environmental protection activities do not only result in extra costs. They can generate substantial benefits to society in terms of human health and improved environment. They also create new markets for environmental goods and services. The Environment

DG has identified the environment technology sector as a key to sustainable development: it can boost economic growth and help protect the environment. Based on environmental expenditure data, it has been estimated that the total turnover of the EU eco-industry sector was 183 billion euro in 1999 (a figure corresponding to 2.3% of EU GDP) and some 1.6 million people were directly employed in this sector (1% of total employment). It is expected that this market will continue to see growth rates in the future. (Environmental technology for sustainable development, COM (2002) 122).



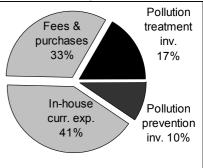


Table 1: Environmental protection expenditure by industry in the EU in 1999: (Eurostat estimate)

	Total (million euro)	Air	Waste- water	Waste	Other	% of GDP	% of GVA	euro per capita
Total capital expenditure of which Pollution treatment	8 724 5 530	42% 40%	27% 29%	12% 12%	20% 19%	0.11% 0.07%		23 15
Pollution prevention	3 194 24 636	44% 17%	23% 30%	11% 35%	22% 18%	0.04%		9
Total current expenditure of which In-house Fees/purchases	13 614 11 021	27% 4%	30% 30% 31%	22% 50%	22% 15%	0.31% 0.17% 0.14%	0.82%	36 29
Total EPE	33 360	23%	29%	29%	19%	0.42%	2.00%	89

GDP is Gross domestic product for the whole economy

GVA is Gross value added for industry

Total environmental protection expenditure

Each year industry in most EU Member States spends an amount representing between 1.5 and 2.5 percent of industrial gross value added (GVA) on environmental protection. As can be seen in **Figure 2**, industry in Austria and Germany spends most when measured as a share of GVA (over 2.5%) or as a share of GDP (nearly 0.6%). The significantly lower figures for Italy, Spain and Ireland could be an indication that the data reported underestimate the actual expenditure.

On average, about 30 percent of total environmental protection expenditure in the EU is on new machinery and equipment and 70 percent is current expenditure (payments for energy, material, labour and purchases of environmental services). However, the relative importance of capital and current expenditure differs greatly among Member States.

A substantial proportion of current expenditure is spent on the operation of environmental equipment, and this increases as the size of the total capital stock increases. One would therefore expect a country in a phase of building up or substantially upgrading the environmental capital stock to have relatively high investments and relatively low current expenditure. Countries where much of the capital stock is in place and where no major new upgrading takes place would on the other hand have relatively low investments and high current expenditure. In this respect, the EU Member States can be divided into two groups:

- In most north European Member States, investments account for between 20 and 30 percent of total environmental protection expenditure by industry.
- Industry in IRL, I, E, P and EL on the other hand spends between 50 and 60 percent of the total expenditure on new machinery and equipment, which is similar to the situation in many of the Accession Countries.

Figure 2: Environmental protection expenditure by industry as percent of GVA,

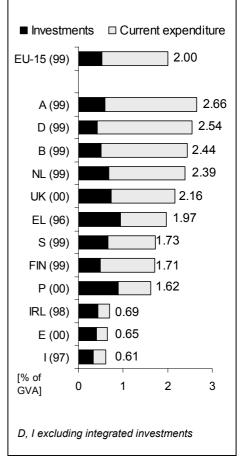


Table 2: Environmental protection expenditure by industry

						Latest	availabl	e year	of which
	1996	1997	1998	1999	2000	% of	% of	euro per	investments
		(mi	llion euro)			GDP	GVA	capita	(%)
Belgium	:	:	:	1 165	:	0.49	2.44	114	21
Denmark	:	:	:	:	:	:	:	:	:
Germany 1)	:	11 082	8 974	9 126	:	0.59	2.54	135	16
Greece	281	:	:	:	:	0.29	1.97	27	48
Spain	:	681	824	1 000	1 455	0.24	0.65	37	60
France	:	:	:	:	:	:	:	:	:
Ireland	:	:	166	:	:	0.21	0.69	45	63
Italy 2)	:	1 392	:	:	:	0.14	0.61	24	54
Luxembourg	:	:	:	:	:	:	:	:	:
Netherlands 3)	:	1 393	1 269	1 662	:	0.44	2.39	105	29
Austria	1 230	1 317	1 208	1 142	:	0.58	2.66	141	22
Portugal	219	180	261	340	444	0.39	1.62	44	55
Finland	577	554	525	490	:	0.41	1.71	95	29
Sweden	:	975	:	1 073	:	0.37	1.73	95	38
United Kingdom	:	6 175	:	6 030	6 931	0.44	2.16	116	34

¹⁾ Excluding integrated investments. 1998, 1999 excluding total current expenditure for energy&water. Latest available year refers to 1997.



²⁾ Including only enterprises with 20 employees and more. Excluding integrated investments.

^{3) 1997-1998} excluding fees/purchases

Environmental protection expenditure by branch of industry

In most EU Member States, 'Manufacturing' accounts for more than 80 percent of the total amount of money industry spends on environmental protection, while 'Energy and water supply' accounts for about 10 percent and 'Mining and quarrying' only a minor share (see **Table 3**). The dominance of 'Energy and water supply' in Greece suggests that expenditure for public sewage treatment and similar activities performed by industrial companies (e.g. integrated water companies) might be included, though it would not be included in the industry sector in other Member States.

There are often a few specific industries in a country, with potentially high environmental impact, which account for the majority of spending on environmental protection. However, the relative importance of different industries varies according to the industry structure in the respective countries. **Figure 3** shows that the three highest spending industries account for between 45 and 75 percent of total industry spending on environmental protection. The most important industries in terms of environmental protection expenditure are:

- <u>Chemicals, rubber & plastics,</u> which is the highest spending industry in I, B, NL, D, F and E and the second highest in all other Member States except S, P and EL.
- Metal products, which is the industry with the highest spending in UK and A and the second highest in I, S, F, E and P.
- Food, beverages & tobacco, which is the industry which spends most in IRL and DK and is the second highest spending industry in NL.
- Pulp & paper, which is the industry with the highest spending in FIN and S.

Figure 3: Distribution of total industry environmental protection expenditure: three largest branches of industries, selected Member States




Table 3: Distribution of total industry environmental protection expenditure by branch of industry

		Mining & quarrying	Energy & water	Manuf- acturing	Food, beverages & tobacco	Textiles & leather	Wood & wood products	Pulp, paper & printing		Chemicals plastics & rubber		Basic metals	Metal products & other man.
							[% of total	industry]					
В	99	0	13	87	9	3	2	7	10	35	6	8	9
DK 1)	99	0	15	85	23	0	19	2	0	20	13	0	7
D 2)	98	4	22	74	1	2	1	6	7	32	4	16	4
EL	96	:	73	27	6	3	0	1	8	3	2	4	1
E	00	2	9	89	10	4	1	9	7	24	7	11	16
F 3)	00	2	11	87	11	1	3	6	6	30	5	9	17
IRL 4)	98	:	9	91	24	:	:	:	:	24	:	:	:
l 1)	99	0	1	99	5	4	6	2	1	46	2	9	23
L	:	:	:	:	:	:	:	:	:	:	:	:	:
NL	99	6	8	86	14	2	1	5	7	33	3	9	13
Α	99	4	6	90	17	2	2	8	0	19	6	12	24
Р	00	3	5	92	11	11	3	11	14	10	15	3	15
FIN	99	2	8	90	7	1	2	32	5	17	4	12	9
S	99	2	10	87	9	:	2	25	:	14	5	9	20
UK	00	12	11	78	12	3	1	8	1	20	4	4	25

¹⁾ End-of-pipe investments only, Source Structural Business Statistics (SBS)

⁴⁾ Some manufacturing industries not allocated



²⁾ No integrated investments included. Estimate using 1997 for Energy and water. Excluding current expenditure for Food and Metal products industries.

³⁾ Investments only

Environmental protection expenditure by environmental domain

Over 80 percent of the total spending on environmental protection by industry in the EU in 1999 was in the core environmental protection domains: air, wastewater or waste. The domain "other" includes Noise, Biodiversity and Soil protection, which could be important in some Member States and sectors, as well as general administration and other expenditure items that could not be broken down by domain.

The relative importance of different domains is related to the industry structure in the countries. A large energy sector based on fossil fuels could for example be one reason for relatively high expenditure in the air domain (Germany), while a large pulp and paper industry could be one explanation for high expenditure in the wastewater domain (Finland). There are also inherent differences in the capital intensity between the different environmental domains:

- Wastewater treatment and air protection are generally capital intensive activities. Measures to reduce air emissions account for most of the environmental protection investments in eight of the Member States, while industry in FIN, F and B invested most in measures to reduce emissions to water (including sewage treatment).
- Waste collection and treatment is more dependent on labour. Waste-related activities also account for most of the current expenditure on environmental protection in P, B, A, D and the UK, while wastewater accounted for most of the current expenditure in EL, I, FIN and the NL.

Figure 4: Environmental protection expenditure by industry by domain (%)

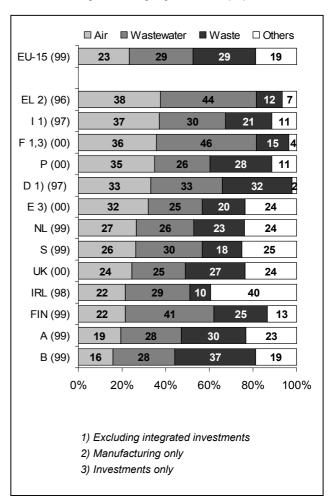


Table 4: Environmental protection expenditure by industry by domain

(% of total)		Envi	ronment	al protec	tion		Invest	ments		C	urrent ex	penditu	·e
			expen	diture									
		Air	Waste-	Waste	Other	Air	Waste-	Waste	Other	Air	Waste-	Waste	Other
			water				water				water		
Belgium	99	16	28	37	19	41	42	14	3	9	25	43	23
Denmark		:	:	:	:	:	:	:	:	:	:	:	:
Germany 1)	97	33	33	32	2	46	35	14	5	30	33	35	1
Greece 2)	96	38	44	12	7	43	43	8	6	32	45	16	7
Spain	00	:	:	:	:	32	25	20	24	:	:	:	:
France 1)	00	:	:	:	:	36	46	15	4	:	:	:	:
Ireland	98	22	29	10	40	23	35	5	36	19	20	17	45
Italy 1)	97	37	30	21	11	60	20	7	13	11	42	37	10
Luxembourg		:	:	:	:	:	:	:	:	:	:	:	:
Netherlands	99	27	26	23	24	47	20	13	20	18	29	27	26
Austria	99	19	28	30	23	28	31	6	35	17	27	36	20
Portugal	00	35	26	28	11	53	27	10	11	12	24	51	13
Finland	99	22	41	25	13	30	49	11	10	18	37	30	15
Sweden	99	26	30	18	25	52	28	9	11	11	32	24	34
United Kingdom	00	24	25	27	24	46	15	13	26	13	29	35	23

¹⁾ EP investments exclude integrated investments



²⁾ Including manufacturing only

Environmental protection investment

In 1999, about 9 billion euro or nearly 30 percent of the total expenditure on environmental protection by industry in the EU consisted of investments, according to the latest Eurostat estimate. Industry in Sweden and the UK invests most in environmental protection when measured as a share of total gross fixed capital formation (GFCF), about 5 percent. However, there are in most Member States several specific branches of industry where "environmental share" is much higher. Environmental protection investments can vary considerably from year to year. It is not unusual for individual enterprises or specific industries to have very large investments one year, e.g. as a result of increased governmental demands or the availability of new standard technology, followed by small amounts over a number of years.

In the United Kingdom and Belgium more than half of the total amounts invested in environmental protection are spent on cleaner technologies and other measures to reduce the generation of pollution at the source. In most Member States the majority of the environmental protection investments aim at taking care of and treating the pollution generated by production activities. It should be stressed that pollution prevention investments are sometimes difficult to measure correctly, which may lead to some underestimation. In addition, pollution prevention may occur as a side-effect from for example replacement of worn-out machinery, where no expenditure specifically linked to environmental protection can be identified.

Figure 5: Environmental protection investment by industry as a share of GFCF

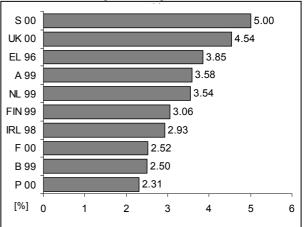


Figure 6: Environmental protection investment by industry by type (%)

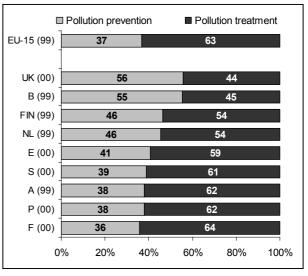


Table 5: Environmental protection investment by industry

						Latest a	vailable	year	of which
	1996	1997	1998	1999	2000	% of	% of	% of	pollution
		(mil	lion euro)			GDP	GVA	GFCF	prevention (%)
Belgium	301	309	315	240	:	0.10	0.50	2.50	55
Denmark 2)	:	:	:	26	:	0.02	0.09	0.44	:
Germany 1)	2 608	1 807	1 620	1 759	1 559	0.08	0.34	1.83	:
Greece	135	:	:	:	:	0.14	0.95	3.85	:
Spain	:	440	538	647	878	0.14	0.74	:	41
France	891	950	950	925	877	0.06	0.34	2.52	36
Ireland	:	:	104	:	:	0.13	0.43	2.93	:
Italy 2,3)	:	747	:	318	:	0.07	0.33	1.53	:
Luxembourg	:	:	:	:	:	•	:	:	:
Netherlands	:	776	483	477	:	0.13	0.70	3.54	46
Austria	366	438	318	252	•	0.13	0.59	3.58	38
Portugal	154	104	167	168	244	0.21	1.10	2.31	38
Finland	294	238	186	140	:	0.12	0.49	3.06	46
Sweden	:	515		323	343	0.14	0.65	5.00	39
United Kingdom	:	1 677	:	1 975	2 332	0.15	0.73	4.54	56

¹⁾ Excludes integrated investments



GDP = Gross domestic product for the whole economy

²⁾ Excludes integrated investments. 1999: Source: Structural Business Statistics (SBS). GVA = Gross value added for industry

GFCF = Gross fixed capital formation for industry

Current expenditure on environmental protection

In 1999, according to the latest Eurostat estimate, about 24 billion euro or more than 70 percent of the total expenditure on environmental protection by industry in the EU consists of current expenditure. It has increased gradually during the 1990s in most Member States where data are available. This is probably partly an effect of higher operation and maintenance costs of environmental equipment and increased expenditure on, for example environmental management schemes. Industry in Austria and Germany has the highest current expenditure on environmental protection, representing over 0.8 per cent of total industrial output or over 2 percent of industrial GVA. The relatively low current expenditure reported by Italy and Spain is the main explanation for the low total environmental protection expenditure shown earlier in **Figure 2**.

Companies could, in principle, decide whether the environmental protection activities should be performed in-house or if they should buy these services from the market. Increased outsourcing of these would lead to growing markets for environmental consultants and other companies which specialise in the provision of environmental services.

- On average, staff costs and use of raw materials and consumables for activities performed in-house account for about 60 percent of the current expenditure: e.g. linked to operation and maintenance of environmental equipment, measurement and monitoring of pollution levels, environmental management, information and education or environmental R&D.
- Purchases of environmental services from other organisations, public or private account for about 40 percent of the current expenditure. Most fees/purchases are in the environmental domains of waste and wastewater, in particular payments for the collection and treatment of waste and sewage treatment. In the waste domain, as much as two thirds of the total current expenditure is in fact payments to other organisations.

Figure 7: Current expenditure by industry as a share of output (%)

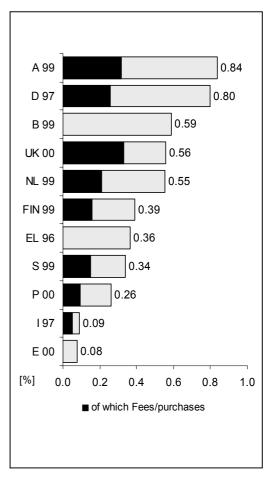


Table 6: Current expenditure on environmental protection by industry

						Latest a	vailable y	year	of which
	1996	1997	1998	1999	2000	% of	% of	% of	fees/
		(mil	lion euro)			GDP	GVA	output	purchases (%)
Belgium	:	:	:	925	:	0.39	1.94	0.59	:
Denmark	:	:	:	:	:	:		:	:
Germany 1)	:	9275	7354	7367	:	0.50	2.13	0.80	38
Greece	146	:	:	:	:	0.15	1.03	0.36	:
Spain	:	240	286	353	577	0.09	0.49	0.08	:
France	:	:	:	:	:	:		:	:
Ireland	:	:	62	:	:	0.08	0.26	:	:
Italy	:	645	:	:	:	0.06	0.28	0.09	54
Luxembourg	:	:	:	:	:	:		:	:
Netherlands 2)	:	617	786	1185	:	0.32	1.74	0.55	38
Austria	864	879	890	890	:	0.45	2.08	0.84	14
Portugal	65	76	95	172	200	0.17	0.90	0.26	37
Finland	283	317	339	350	:	0.29	1.22	0.39	41
Sweden	:	460	:	520	:	0.23	1.07	0.34	44
United Kingdom	:	4497	:	4055	4599	0.30	1.44	0.56	59

¹⁾ Excludes energy $\overline{\&}$ water in 1998 and 1999. Latest available year refers to 1997.



²⁾ Excludes fees/purchases in 1997 and 1998

> ESSENTIAL INFORMATION - METHODOLOGICAL NOTES

DEFINITIONS

Environmental protection expenditure (EPE) is the money spent on all purposeful activities directly aimed at the prevention, reduction and elimination of pollution or any other degradation of the environment.

Environmental protection expenditure does not include:

- · Activities that, while beneficial to the environment, primarily satisfy technical needs or health and safety requirements.
- Expenditure linked to mobilisation of natural resources (e.g., water supply).
- Calculated cost items such as depreciation (consumption of fixed capital) or the cost of capital.
- Payments of interest, fines and penalties for non-compliance with environmental regulations or compensations to third parties.

Activities such as energy and material saving are only included to the extent that they mainly aim at environmental protection. An important example is recycling which is included only to the extent that it constitutes a substitute for waste management.

ENVIRONMENTAL DOMAINS

Environmental protection expenditure is further defined by the Classification of environmental protection expenditure and activities (CEPA). CEPA is also used to classify expenditure items into different environmental domains according to the environmental media or type concerned. pollution/degradation The domains presented in this publication include the following activities:

Air

Protection of Ambient Air and Climate.

Wastewater

Emission to water. wastewater management.

Waste

Waste collection, treatment and prevention Other

Protection of soil and groundwater, Noise, Biodiversity and landscape, Radiation, Research and development, General administration and multifunctional activities

ECONOMIC VARIABLES

Total environmental protection expenditure presented in this publication is the sum of investments and current expenditure.

EP investments

All outlays in a given year (purchases and own-account production) for machinery, equipment and land used for environmental protection purposes. Total investments are the sum of two categories:

i) Pollution treatment investments

Investments that do not affect the production process itself and the amount of pollution generated. Instead they serve to collect and remove, measure the level, treat and dispose of pollution and pollutants

generated by the activities of the company.

ii) Pollution prevention investments

Investments that lead to a modified or adapted production process. They serve to reduce the amount of pollution generated. When a new production process is introduced, the environmental protection expenditure consists of the outlays over and above what would have been paid for cheaper, viable, but less environmentally benign equipment. Where an existing plant is modified, the environmental investment is equal to the total outlays for the environmental adaptation.

Current expenditure on EP

The money spent during they year for the execution of environmental protection activities (excluding investment expenditure). It is the sum of two categories:

i) In-house current expenditure:

Own production of environmental services for own use: wages and salaries, rents, energy, maintenance expenditure and other intermediate inputs used for environmental protection purposes

ii) Fees/Purchases

All purchases of environmental protection services bought in from the market (e.g. a firm has its waste collected by a specialized enterprise), both from public and private producers. These payments are clearly linked with an environmental protection activity done outside the enterprise and exclude e.g. fines and penalties.

This publication covers only expenditure by Industry. The industry sector includes enterprises and other units whose main activity is in the following branches of industries according to NACE Rev. 1:

10-14 MINING AND QUARRYING 15-37 MANUFACTURING

15-16 Food products, beverages and tobacco:

17-19 Textiles and textile products; Leather and leather products

20 Wood and wood products

21-22 Pulp, paper and paper products; publishing and printing

23 Refineries: Coke, refined petroleum products and nuclear fuel

24-25 Chemicals, chemical products and man-made fibres; Rubber and plastic products

26 Other non-metallic mineral products 27 Basic metals

28-36 Metal products and other 40-41 ELECTRICITY, GAS AND WATER **SUPPLY**

INDICATORS

Comparisons have been made with GDP at current princes, Population, Gross Fixed Capital Formation (GFCF), Gross value added (GVA) and Output derived from the Eurostat database NewCronos. The ECU/euro exchange rates are averages for the year.

DATA QUALITY

The data presented in this publication is a selection of the data reported by the Statistical Services in the countries through the Joint Eurostat/ OECD Questionnaire 2002. More detailed information is available in the Eurostat database NewCronos.

Environmental protection expenditure statistics are under development and the coverage and quality of the data still vary countries, limiting between data comparability and effective interpretation. The data presented here are those reported by the countries. No estimates have been made to compensate for variations in coverage or possible underestimations. Although this has been minimized through the choice of sectors and variables and through aggregations, there is still some differences in coverage for some countries. For more information see footnotes to tables and graphs and the Eurostat database NewCronos.

Environmental protection expenditure is an indicator of the response from society to reduce environmental pressure and move towards sustainability. However, improvements are also made as part of dayto-day activities, where no specific expenditure to protect the environment can be identified. In addition, high levels of spending could be a result of new, stricter policies in a country where much already has been done to reduce pollution and where the marginal cost is high, or could be a result of long periods of no spending. As a complementary exercise, a further analysis focused on the links to physical data (size of emissions, amounts of waste etc) is recommended.

EU-15 ESTIMATES

An estimate of total spending on environmental protection in the EU-15 1999 has been made based on the data reported in the Joint Questionnaire taking into account other data available at Eurostat, national publications applications of Environmental Protection Expenditure Accounts in several countries. In this estimate, compensations have been made for clear data gaps in the data reported by the countries, but not for possible inherent underestimation. The results should be seen as a low-end estimate.



Further information:

Databases

New Cronos:Theme 8 Domain: milieu

BELGIQUE/BELGIË	DANMARK	DEUTSCHLAND	ESPAÑA	FRANCE	ITALIA – Roma
Eurostat Data Shop Bruxelles/Brussel	DANMARKS STATISTIK Bibliotek og Information	STATISTISCHES BUNDESAMT Eurostat Data Shop Berlin	INE Eurostat Data Shop Paseo de la Castellana, 183	INSEE Info Service Eurostat Data Shop	ISTAT Centro di Informazione Statistic
lanistat Belgique	Eurostat Data Shop	Otto-Braun-Straße 70-72	Despacho 011B	195, rue de Bercy	Sede di Roma, Eurostat Data S
ue du Commerce 124	Sejrøgade 11	(Eingang: Karl-Marx-Allee)	Entrada por Estébanez Calderón	Tour Gamma A	Via Cesare Balbo, 11a
landelsstraat 124 -1000 BRUXELLES / BRUSSEL	DK-2100 KØBENHAVN Ø Tlf. (45) 39 17 30 30	D-10178 BERLIN Tel. (49) 1888 644 94 27/28	E-28046 MADRID Tel. (34-91) 583 91 67/ 583 95 00	F-75582 PARIS CEDEX 12 Tél. (33-1) 53 17 88 44	I-00184 ROMA Tel. (39-06) 46 73 31 02/06
el. (32-2) 234 67 50	Fax (45) 39 17 30 03	Fax (49) 1888-644 94 30	Fax (34-91) 583 03 57	Fax (33-1) 53 17 88 22	Fax (39-06) 46 73 31 02/07
ax (32-2) 234 67 51 i-mail: datashop@planistat.be	E-mail: bib@dst.dk	E-Mail: datashop@destatis.de	E-mail: datashop.eurostat@ine.es		E-mail: dipdiff@istat.it
JRL: http://www.datashop.org/	URL:: http://www.dst.dk/bibliotek	URL:http://www.eu-datashop.de/	URL: http://www.datashop.org/		
ITALIA – Milano	LUXEMBOURG	NEDERLAND	NORGE	PORTUGAL	SCHWEIZ/SUISSE/SVIZZ
STAT fficio Regionale per la Lombardia	Eurostat Data Shop Luxembourg 46A, avenue J.F. Kennedy	STATISTICS NETHERLANDS Eurostat Data Shop-Voorburg	Statistics Norway Library and Information Centre	Eurostat Data Shop Lisboa INE/Serviço de Difusão	Statistisches Amt des Kantons Zürich, Eurostat Data Shop
urostat Data Shop	BP 1452	Postbus 4000	Eurostat Data Shop	Av. António José de Almeida, 2	Bleicherweg 5
ia Fieno 3	L-1014 LUXEMBOURG	2270 JM VOORBURG	Kongens gate 6	P-1000-043 LISBOA	CH-8090 Zürich
20123 MILANO el. (39-02) 80 61 32 460	Tél. (352) 43 35-2251 Fax (352) 43 35-22221	Nederland Tel. (31-70) 337 49 00	Boks 8131 Dep. N-0033 OSLO	Tel. (351-21) 842 61 00 Fax (351-21) 842 63 64	Tel. (41-1)225 12 12 Fax (41-1)225 12 99
ax (39-02) 80 61 32 304	E-mail: dslux@eurostat.datashop.lu	Fax (31-70) 337 59 84	Tel. (47) 21 09 46 42/43	E-mail: data.shop@ine.pt	E-mail: datashop@statistik.zh.ch
-mail: mileuro@tin.it	URL: http://www.datashop.org/	E-mail: datashop@cbs.nl	Fax (47) 21 09 45 04 E-mail: Datashop@ssb.no		URL: http://www.statistik.zh.ch
SUOMI/FINLAND	SVERIGE	UNITED KINGDOM	UNITED STATES OF AMER	RICA	
TATISTICS FINLAND	STATISTICS SWEDEN	Eurostat Data Shop	HAVER ANALYTICS		
urostat Data Shop Helsinki astokirjasto	Information service Eurostat Data Shop	Office for National Statistics Room 1.015	Eurostat Data Shop 60 East 42nd Street		
. 2B	Karlavägen 100 - Box 24 300	Cardiff Road	Suite 3310		
N-00022 Tilastokeskus röpajakatu 13 B, 2.Kerros, Helsinki	S-104 51 STOCKHOLM	Newport South Wales NP10 8XG	NEW YORK, NY 10165		
(358-9) 17 34 22 21 (358-9) 17 34 22 79	Tfn (46-8) 50 69 48 01 Fax (46-8) 50 69 48 99	United Kingdom Tel. (44-1633) 81 33 69	USA Tel. (1-212) 986 93 00		
ähköposti: datashop@stat.fi	E-post: infoservice@scb.se	Fax (44-1633) 81 33 33	Fax (1-212) 986 69 81		
RL: http://www.tilastokeskus.fi/tk/kk/datashop/	URL:http://www.scb.se/tjanster/datasho p/datashop.asp	E-mail: eurostat.datashop@ons.gov.uk	E-mail: eurodata@haver.com		
edia Support Eurostat (for professio	onal journalists only): xembourg • Tel. (352) 4301 33408 • Fax				
or information on m					
DRIGINAL: English	www.europa.eu.int/comr	n/eurostat/ for further info	rmation		
	www.europa.eu.mi/com	iliteui ostati ioi iuitiilei iiilo			
A list of worldwide sales ou	tlets is available at the Offi			nmunities.	
rue Mercier – L-2985 Luxembourg	BELGIQUE/BE	ce for Official Publicatio	ns of the European Con - GREECE/ELLADA - ESPAÑA - F	RANCE - IRELAND - ITALIA - LUXEMB	
rue Mercier – L-2985 Luxembourg fel. (352) 2929 42118 Fax (352) 2929 43	BELGIQUE/BE 2709 PORTUGAL –	ce for Official Publicatio LGIË – DANMARK – DEUTSCHLAND SUOMI/FINLAND – SVERIGE – UNITI	ns of the European Con - GREECE/ELLADA - ESPAÑA - F ED KINGDOM - ÍSLAND - NORGE	RANCE – IRELAND – ITALIA – LUXEMB – SCHWEIZ/SUISSE/SVIZZERA – BALGA	ARIJA – CESKÁ REPUBLIKA – CYPF
A list of worldwide sales ou 1 rue Mercier – L-2985 Luxembourg rel. (352) 2929 42118 Fax (352) 2929 4: JRL: http://publications.eu.int -mail: info-info-opoce@cec.eu.int	BELGIQUE/BE 2709 PORTUGAL – EESTI – HRVA	ce for Official Publicatio LGIË – DANMARK – DEUTSCHLAND SUOMI/FINLAND – SVERIGE – UNITI	ns of the European Com - Greece/Ellada - España - F ED KINGDOM - ÍSLAND - NORGE - POLSKA - ROMÂNIA - RUSSIA - ITH KOREA - THAILAND - UNITED :	RANCE – IRELAND – ITALIA – LUXEMB – SCHWEIZ/SUISSE/SVIZZERA – BALGA SLOVAKIA – SLOVENIA – TÜRKIYE – AL STATES OF AMERICA	ARIJA – CESKÁ REPUBLIKA – CYPR USTRALIA – CANADA – EGYPT – INI
rue Mercier – L-2985 Luxembourg el. (352) 2929 42118 Fax (352) 2929 4: RL: http://publications.eu.int -mail: info-info-opoce@cec.eu.int	BELGIQUE/BE 2709 PORTUGAL – EESTI – HRVA ISRAËL – JAP/	ce for Official Publicatio LGIË – DANMARK – DEUTSCHLAND SUOMI/FINLAND – SVERIGE – UNITI TSKA – MAGYARORSZÁG – MALTA	ns of the European Com - Greece/Ellada - España - F ED KINGDOM - ÍSLAND - NORGE - - POLSKA - ROMÂNIA - RUSSIA - JTH KOREA - THAILAND - UNITED :	RANCE – IRELAND – ITALIA – LUXEMB – SCHWEIZ/SUISSE/SVIZZERA – BALGÆ SLOVAKIA – SLOVENIA – TÜRKIYE – AL STATES OF AMERICA	ARIJA – CESKÁ REPUBLIKA – CYPF JSTRALIA – CANADA – EGYPT – IN
rue Mercier – L-2985 Luxembourg el. (352) 2929 42118 Fax (352) 2929 4: RL: http://publications.eu.int -mail: info-info-opoce@cec.eu.int	BELGIQUE/BE 2709 PORTUGAL – EESTI – HRVA ISRAËL – JAP/	ce for Official Publicatio LGIË – DANMARK – DEUTSCHLAND SUOMI/FINLAND – SVERIGE – UNITI TSKA – MAGYARORSZÁG – MALTA	ns of the European Con - GREECE/ELLADA - ESPAÑA - F ED KINGDOM - ÍSLAND - NORGE - POLSKA - ROMÂNIA - RUSSIA - JTH KOREA - THAILAND - UNITED	RANCE - IRELAND - ITALIA - LUXEMB - SCHWEIZ/SUISSE/SVIZZERA - BALGA SLOVAKIA - SLOVENIA - TÜRKIYE - AL STATES OF AMERICA 	RIJA – CESKÁ REPUBLIKA – CYPF JSTRALIA – CANADA – EGYPT – IN guide' (catalogue
rue Mercier – L-2985 Luxembourg el. (352) 2929 42118 Fax (352) 2929 4: RL: http://publications.eu.int -mail: info-info-opoce@cec.eu.int	BELGIQUE/BE 2709 PORTUGAL – EESTI – HRVA	ce for Official Publicatio LGIË – DANMARK – DEUTSCHLAND SUOMI/FINLAND – SVERIGE – UNITI TSKA – MAGYARORSZÁG – MALTA	ns of the European Com - GREECE/ELLADA - ESPAÑA - F ED KINGDOM - ÍSLAND - NORGE - POLSKA - ROMÂNIA - RUSSIA - JTH KOREA - THAILAND - UNITED - Please send me a containing a sele	RANCE - IRELAND - ITALIA - LUXEMB - SCHWEIZ/SUISSE/SVIZZERA - BALGA SLOVAKIA - SLOVENIA - TÜRKIYE - AL STATES OF AMERICA 	RIJA – CESKÁ REPUBLIKA – CYPI JSTRALIA – CANADA – EGYPT – IN
rue Mercier – L-2985 Luxembourg sl. (352) 2929 42118 Fax (352) 2929 4: RL: http://publications.eu.int mail: info-info-opoce@cec.eu.int	BELGIQUE/BE 2709 PORTUGAL - EESTI - HRVA ISRAËL - JAP/	CE FOR OFFICIAL PUBLICATION LGIË – DANMARK – DEUTSCHLAND SUOMI/FINLAND – SVERIGE – UNIT TSKA – MAGYARORSZÁG – MALTA LN – MALAYSIA – PHILIPPINES – SOL	ns of the European Com - GREECE/ELLADA - ESPAÑA - F ED KINGDOM - ÍSLAND - NORGE - POLSKA - ROMÂNIA - RUSSIA - JTH KOREA - THAILAND - UNITED - Please send me a containing a select	RANCE - IRELAND - ITALIA - LUXEMB - SCHWEIZ/SUISSE/SVIZZERA - BALGA SLOVAKIA - SLOVENIA - TÜRKIYE - AL STATES OF AMERICA 	RIJA – CESKÁ REPUBLIKA – CYPI JSTRALIA – CANADA – EGYPT – IN guide' (catalogue d services)
rue Mercier – L-2985 Luxembourg sl. (352) 2929 42118 Fax (352) 2929 4: RL: http://publications.eu.int mail: info-info-opoce@cec.eu.int	BELGIQUE/BE 2709 PORTUGAL – EESTI – HRVA ISRAËL – JAP/	CE FOR OFFICIAL PUBLICATION LGIË – DANMARK – DEUTSCHLAND SUOMI/FINLAND – SVERIGE – UNIT TSKA – MAGYARORSZÁG – MALTA LN – MALAYSIA – PHILIPPINES – SOL	ns of the European Com - GREECE/ELLADA - ESPAÑA - F ED KINGDOM - ÍSLAND - NORGE - POLSKA - ROMÂNIA - RUSSIA - JTH KOREA - THAILAND - UNITED - Please send me a containing a selec Language require - I would like a free	RANCE - IRELAND - ITALIA - LUXEMB - SCHWEIZ/SUISSE/SVIZZERA - BALGA SLOVAKIA - SLOVENIA - TÜRKIYE - AL STATES OF AMERICA a free copy of 'Eurostat mini-ction of Eurostat products an ed: DE	RIJA – CESKÁ REPUBLIKA – CYPI JSTRALIA – CANADA – EGYPT – IN guide' (catalogue d services)
rue Mercier – L-2985 Luxembourg sl. (352) 2929 42118 Fax (352) 2929 43 RL: http://publications.eu.int mail: info-info-opoce@cec.eu.int Ordo would like to subscribe to	BELGIQUE/BE PORTUGAL - EESTI - HRVA ISRAĒL - JAP/ Statistics in focus (from 1.*	ce for Official Publicatio LGIË – DANMARK – DEUTSCHLAND SUOMI/FINLAND – SVERIGE – UNIT TSKA – MAGYARORSZÁG – MALTA NN – MALAYSIA – PHILIPPINES – SOI	ns of the European Con - GREECE/ELLADA - ESPAÑA - F ED KINGDOM - ÍSLAND - NORGE - POLSKA - ROMÂNIA - RUSSIA - JTH KOREA - THAILAND - UNITED : - Please send me a containing a select Language require - I would like a free	RANCE - IRELAND - ITALIA - LUXEMB - SCHWEIZ/SUISSE/SVIZZERA - BALGA SLOVAKIA - SLOVENIA - TÜRKIYE - AL STATES OF AMERICA a free copy of 'Eurostat miniction of Eurostat products an ed: DE BN FR e subscription to 'Statistical R products and services	ARIJA - CESKÁ REPUBLIKA - CYPI USTRALIA - CANADA - EGYPT - IN guide' (catalogue d services) deferences', the information
rue Mercier – L-2985 Luxembourg el. (352) 2929 42118 Fax (352) 2929 4: RL: http://publications.eu.int -mail: info-info-opoce@cec.eu.int Ordo would like to subscribe to for the Data Shop and sale	BELGIQUE/BE PORTUGAL - EESTI - HRVA ISRAÉL - JAP/ PET form Statistics in focus (from 1.2 es office addresses see abo	Ce for Official Publicatio LGIË – DANMARK – DEUTSCHLAND SUOMI/FINLAND – SVERIGE – UNIT TSKA – MAGYARORSZÁG – MALTA NN – MALAYSIA – PHILIPPINES – SOI 1.2002 to 31.12.2002): DVe)	ns of the European Con - GREECE/ELLADA - ESPAÑA - F ED KINGDOM - ÍSLAND - NORGE - POLSKA - ROMÂNIA - RUSSIA - JTH KOREA - THAILAND - UNITED : - Please send me a containing a select Language require - I would like a free	RANCE - IRELAND - ITALIA - LUXEMB - SCHWEIZ/SUISSE/SVIZZERA - BALGA SLOVAKIA - SLOVENIA - TÜRKIYE - AL STATES OF AMERICA a free copy of 'Eurostat miniction of Eurostat products an ed: DE BN FR e subscription to 'Statistical R products and services	ARIJA - CESKÁ REPUBLIKA - CYPI USTRALIA - CANADA - EGYPT - IN guide' (catalogue d services) deferences', the information
rue Mercier – L-2985 Luxembourg el. (352) 2929 42118 Fax (352) 2929 4: RL: http://publications.eu.int -mail: info-info-opoce@cec.eu.int Ord would like to subscribe to for the Data Shop and sale Formula 1: All 9 them	BELGIQUE/BE PORTUGAL – EESTI – HRVA ISRAÊL – JAP/ PUT FORM Statistics in focus (from 1.* es office addresses see abones (approximately 180 issues)	Ce for Official Publicatio LGIË – DANMARK – DEUTSCHLAND SUOMI/FINLAND – SVERIGE – UNIT TSKA – MAGYARORSZÁG – MALTA NN – MALAYSIA – PHILIPPINES – SOI 1.2002 to 31.12.2002): DVe)	ns of the European Con - GREECE/ELLADA - ESPAÑA - F ED KINGDOM - ÍSLAND - NORGE - POLSKA - ROMÂNIA - RUSSIA - JTH KOREA - THAILAND - UNITED : - Please send me a containing a select Language require - I would like a free	RANCE - IRELAND - ITALIA - LUXEMB - SCHWEIZ/SUISSE/SVIZZERA - BALGA SLOVAKIA - SLOVENIA - TÜRKIYE - AL STATES OF AMERICA af free copy of 'Eurostat miniction of Eurostat products and ci DE RN FR e subscription to 'Statistical R products and services ed: DE RN FR	ARIJA - CESKÁ REPUBLIKA - CYPI USTRALIA - CANADA - EGYPT - IN guide' (catalogue d services) deferences', the information
rue Mercier – L-2985 Luxembourg el. (352) 2929 42118 Fax (352) 2929 4: RL: http://publications.eu.int -mail: info-info-opoce@cec.eu.int Ordo would like to subscribe to for the Data Shop and sale	BELGIQUE/BE PORTUGAL – EESTI – HRVA ISRAÊL – JAP/ PUT FORM Statistics in focus (from 1.* es office addresses see abones (approximately 180 issues)	Ce for Official Publicatio LGIË – DANMARK – DEUTSCHLAND SUOMI/FINLAND – SVERIGE – UNIT TSKA – MAGYARORSZÁG – MALTA NN – MALAYSIA – PHILIPPINES – SOI 1.2002 to 31.12.2002): DVe)	ns of the European Com - GREECE/ELLADA - ESPAÑA - F ED KINGDOM - ÍSLAND - NORGE - POLSKA - ROMÂNIA - RUSSIA - JTH KOREA - THAILAND - UNITED : Please send me a containing a sele Language require I would like a free letter on Eurostat Language require Language require Mr	RANCE - IRELAND - ITALIA - LUXEMB - SCHWEIZ/SUISSE/SVIZZERA - BALGA SLOVAKIA - SLOVENIA - TÜRKIYE - AL STATES OF AMERICA a firee copy of 'Eurostat miniction of Eurostat products and climated DE	ARIJA - CESKÁ REPUBLIKA - CYPI USTRALIA - CANADA - EGYPT - IN guide' (catalogue d services) deferences', the information
rue Mercier - L-2985 Luxembourg el. (352) 2929 42118 Fax (352) 2929 4: RL: http://publications.eu.int -mail: info-info-opoce@cec.eu.int Ord would like to subscribe to for the Data Shop and sale Formula 1: All 9 them Paper: EUR 360	BELGIQUE/BE PORTUGAL – EESTI – HRVA ISRAÊL – JAP/ PUT FORM Statistics in focus (from 1.* es office addresses see abones (approximately 180 issues)	Lee for Official Publication Legië – DANMARK – DEUTSCHLAND SUOMI/FINLAND – SVERIGE – UNIT TSKA – MAGYARORSZÁG – MALTA LIN – MALAYSIA – PHILIPPINES – SOU 1.2002 to 31.12.2002): DVe) LIES)	ns of the European Com - GREECE/ELLADA - ESPAÑA - F ED KINGDOM - ÍSLAND - NORGE - POLSKA - ROMÂNIA - RUSSIA - JTH KOREA - THAILAND - UNITED : - Please send me a containing a selec Language require - I would like a free letter on Eurostat Language require - Mr (Please use block capi	RANCE - IRELAND - ITALIA - LUXEMB - SCHWEIZ/SUISSE/SVIZZERA - BALGA SLOVAKIA - SLOVENIA - TÜRKIYE - AL STATES OF AMERICA - TÜRKIYE - AL STATES OF AMERICA	ARIJA - CESKÁ REPUBLIKA - CYPI USTRALIA - CANADA - EGYPT - IN guide' (catalogue d services) deferences', the information
rue Mercier - L-2985 Luxembourg el. (352) 2929 42118 Fax (352) 2929 4: Rt.: http://publications.eu.int -mail: info-info-opoce@cc.eu.int Would like to subscribe to for the Data Shop and sale Formula 1: All 9 them Paper: EUR 360 Language requir	BELGIQUE/BE PORTUGAL - EESTI - HRVA ISRAËL - JAP/ PUT FORM Statistics in focus (from 1.* es office addresses see abo nes (approximately 180 issue)	Ce for Official Publication LIGIË - DANMARK - DEUTSCHLAND SUOMI/FINLAND - SVERIGE - UNIT TSKA - MAGYARORSZÁG - MALTA LIN - MALAYSIA - PHILIPPINES - SOI 1.2002 to 31.12.2002): LICYCH LICYCHART	ns of the European Con - GREECE/ELLADA – ESPAÑA – FED KINGDOM – ISLAND – NORGE. - POLSKA – ROMÂNIA – RUSSIA – JITH KOREA – THAILAND – UNITED: - Please send me a containing a seler Language require letter on Eurostat Language require - Mr	RANCE - IRELAND - ITALIA - LUXEMB - SCHWEIZ/SUISSESVIZZERA - BALGA SLOVAKIA - SLOVENIA - TÜRKIYE - AL STATES OF AMERICA a free copy of 'Eurostat miniction of Eurostat products an ed: DE	ARIJA - CESKÁ REPUBLIKA - CYPF JISTRALIA - CANADA - EGYPT - IN
rue Mercier - L-2985 Luxembourg el. (352) 2929 42118 Fax (352) 2929 4: Rt.: http://publications.eu.int -mail: info-info-opoce@cc.eu.int Would like to subscribe to for the Data Shop and sale Formula 1: All 9 them Paper: EUR 360 Language requir	BELGIQUE/BE PORTUGAL - EESTI - HRVA ISRAÉL - JAP/ Statistics in focus (from 1.' es office addresses see abo nes (approximately 180 issue) red: DE DE EN D nore of the following nine the	Ce for Official Publication LIGIË - DANMARK - DEUTSCHLAND SUOMI/FINLAND - SVERIGE - UNIT TSKA - MAGYARORSZÁG - MALTA LIN - MALAYSIA - PHILIPPINES - SOI 1.2002 to 31.12.2002): LICYCH LICYCHART	ns of the European Con - GREECE/ELLADA – ESPAÑA – FED KINGDOM – ISLAND – NORGE – POLSKA – ROMÂNIA – RUSSIA – JITH KOREA – THAILAND – UNITED : Please send me a containing a seler Language require letter on Eurostat Language require Mr	RANCE - IRELAND - ITALIA - LUXEMB - SCHWEIZ/SUISSE/SVIZZERA - BALGA SLOVAKIA - SLOVENIA - TÜRKIYE - AL STATES OF AMERICA a free copy of 'Eurostat miniction of Eurostat products an ed: DE	ARIJA - CESKÁ REPUBLIKA - CYPF JSTRALIA - CANADA - EGYPT - IN
rue Mercier - L-2985 Luxembourg el. (352) 2929 42118 Fax (352) 2929 4: RL: http://publications.eu.int -mail: info-info-opoce@cec.eu.int Ord would like to subscribe to for the Data Shop and sale Formula 1: All 9 them Paper: EUR 360 Language requii Formula 2: One or m Theme 1 'Genei	BELGIQUE/BE PORTUGAL - EESTI - HRVA ISRAÉL - JAP/ ET form Statistics in focus (from 1. des office addresses see aboutes (approximately 180 issue) red: DE EN During of the following nine the real statistics'	Ce for Official Publication LIGIË - DANMARK - DEUTSCHLAND SUOMI/FINLAND - SVERIGE - UNIT TSKA - MAGYARORSZÁG - MALTA LIN - MALAYSIA - PHILIPPINES - SOI 1.2002 to 31.12.2002): LICYCH LICYCHART	ns of the European Com - GREECE/ELLADA - ESPAÑA - F ED KINGDOM - ÍSLAND - NORGE - POLSKA - ROMÂNIA - RUSSIA - JTH KOREA - THAILAND - UNITED: Please send me a containing a selet Language require I would like a free letter on Eurostat Language require Mr	RANCE - IRELAND - ITALIA - LUXEMB - SCHWEIZ/SUISSE/SVIZZERA - BALGA SLOVAKIA - SLOVENIA - TÜRKIYE - AL STATES OF AMERICA a free copy of 'Eurostat miniction of Eurostat products and ed: DE BN FR e subscription to 'Statistical R products and services ed: DE BN FR S MS tals) Forename: Department:	ARIJA - CESKÁ REPUBLIKA - CYPF JSTRALIA - CANADA - EGYPT - IN
rue Mercier – L-2985 Luxembourg el. (352) 2929 42118 Fax (352) 2929 4: RL: htp://publications.eu.int -mail: info-info-opoce@cec.eu.int Ord would like to subscribe to for the Data Shop and sale Formula 1: All 9 them Paper: EUR 360 Language requii Formula 2: One or m Theme 1 'Genei Theme 6 'Extern	BELGIQUE/BE PORTUGAL - EESTI - HRVA ISRAÉL - JAP/ PET FORM Statistics in focus (from 1. des office addresses see aboutes (approximately 180 issue) red: DE EN During of the following nine the real statistics' neal trade'	Ce for Official Publication LIGIË - DANMARK - DEUTSCHLAND SUOMI/FINLAND - SVERIGE - UNIT TSKA - MAGYARORSZÁG - MALTA LIN - MALAYSIA - PHILIPPINES - SOI 1.2002 to 31.12.2002): LICYCH LICYCHART	ns of the European Com - GREECE/ELLADA - ESPAÑA - F ED KINGDOM - ÍSLAND - NORGE - POLSKA - ROMÂNIA - RUSSIA - JTH KOREA - THAILAND - UNITED: Please send me a containing a selet Language require I would like a free letter on Eurostat Language require Mr	RANCE - IRELAND - ITALIA - LUXEMB - SCHWEIZ/SUISSE/SVIZZERA - BALGA SLOVAKIA - SLOVENIA - TÜRKIYE - AL STATES OF AMERICA a free copy of 'Eurostat miniction of Eurostat products and ed: DE BN FR e subscription to 'Statistical R products and services ed: DE BN FR S MS tals) Forename: Department:	ARIJA - CESKÁ REPUBLIKA - CYPF JSTRALIA - CANADA - EGYPT - IN
rue Mercier - L-2985 Luxembourg el. (352) 2929 42118 Fax (352) 2929 4: RL: http://publications.eu.int -mail: info-info-opoce@cec.eu.int Ord would like to subscribe to for the Data Shop and sale Formula 1: All 9 them Paper: EUR 360 Language requii Formula 2: One or m Theme 1 'Gener Theme 6 'Exterr Theme 7 'Trans	BELGIQUE/BE PORTUGAL - EESTI - HRVA ISRAÉL - JAP/ ET form Statistics in focus (from 1.' es office addresses see abo nes (approximately 180 issue) red: DE EN D ore of the following nine the ral statistics' nal trade' port'	Ce for Official Publication LIGIË - DANMARK - DEUTSCHLAND SUOMI/FINLAND - SVERIGE - UNIT TSKA - MAGYARORSZÁG - MALTA LIN - MALAYSIA - PHILIPPINES - SOI 1.2002 to 31.12.2002): LICYCH LICYCHART	ns of the European Com - GREECE/ELLADA - ESPAÑA - F ED KINGDOM - ÍSLAND - NORGE - POLSKA - ROMÂNIA - RUSSIA - JTH KOREA - THAILAND - UNITED : - Please send me a containing a selet Language require - I would like a free letter on Eurostat Language require - Mr	RANCE - IRELAND - ITALIA - LUXEMB - SCHWEIZ/SUISSE/SVIZZERA - BALGA SLOVAKIA - SLOVENIA - TÜRKIYE - AL STATES OF AMERICA a free copy of 'Eurostat miniction of Eurostat products and ed: DE EN FR e subscription to 'Statistical R products and services and DE EN FR e MS FR MS TALGAR FREE MS TALGAR FOR MS TALGAR FOR MS TALGAR FOR MS TALGAR TALGAR FOR MS TALGAR TALGAR	ARIJA - CESKÁ REPUBLIKA - CYPI JSTRALIA - CANADA - EGYPT - IN
rue Mercier – L-2985 Luxembourg al. (352) 2929 42118 Fax (352) 2929 47 RL: http://publications.eu.int mail: info-info-opoce@cc.eu.int Would like to subscribe to for the Data Shop and sale Formula 1: All 9 them Paper: EUR 360 Language requir Formula 2: One or m Theme 1 'Gener Theme 6 'Exterr Theme 7 'Trans Theme 9 'Science	BELGIQUE/BE PORTUGAL - EESTI - HRVA ISRAÉL - JAP/ ET form Statistics in focus (from 1.7 es office addresses see aboutes (approximately 180 issue) red: DE EN ore of the following nine the ral statistics' nal trade' port' ce and technology'	Ce for Official Publication LIGIË - DANMARK - DEUTSCHLAND SUOMI/FINLAND - SVERIGE - UNIT TSKA - MAGYARORSZÁG - MALTA LIN - MALAYSIA - PHILIPPINES - SOI 1.2002 to 31.12.2002): LICYCH LICYCHART	ns of the European Con - GREECE/ELLADA - ESPAÑA - F ED KINGDOM - ÍSLAND - NORGE - POLSKA - ROMÂNIA - RUSSIA - JTH KOREA - THAILAND - UNITED - Please send me a containing a selet Language require - I would like a free letter on Eurostat Language require - Mr (Please use block capi Surname: Company: Function: Address: Post code:	RANCE - IRELAND - ITALIA - LUXEMB - SCHWEIZ/SUISSE/SVIZZERA - BALGA SLOVAKIA - SLOVENIA - TÜRKIYE - AL STATES OF AMERICA a free copy of 'Eurostat minicition of Eurostat products an ed: DE EN FR e subscription to 'Statistical R products and services ed: DE EN FR S MS tals) Forename: Department: Town:	ARIJA - CESKÁ REPUBLIKA - CYPI USTRALIA - CANADA - EGYPT - IN
rue Mercier - L-2985 Luxembourg el. (352) 2929 42118 Fax (352) 2929 4: RL: http://publications.eu.int -mail: info-info-opoce@cec.eu.int Ord would like to subscribe to for the Data Shop and sale Formula 1: All 9 them Paper: EUR 360 Language requii Formula 2: One or m Theme 1 'Genei Theme 6 'Exterr Theme 7 'Trans Theme 9 'Science Paper: EUR	BELGIQUE/BE PORTUGAL - EESTI - HRVA ISRAÉL - JAP/ ET form Statistics in focus (from 1.7 es office addresses see aboutes (approximately 180 issue) red: DE EN ore of the following nine the ral statistics' nal trade' port' ce and technology' 42	Ce for Official Publication LIGIË - DANMARK - DEUTSCHLAND SUOMI/FINLAND - SVERIGE - UNIT TSKA - MAGYARORSZÁG - MALTA LIN - MALAYSIA - PHILIPPINES - SOI 1.2002 to 31.12.2002): LICYCH LICYCHART	ns of the European Con - GREECE/ELLADA - ESPAÑA - F ED KINGDOM - ÍSLAND - NORGE - POLSKA - ROMÂNIA - RUSSIA - JTH KOREA - THAILAND - UNITED - Please send me a containing a selet Language require - I would like a free letter on Eurostat Language require - Mr Mr Mr (Please use block capi Surname: Company: Function: Address: Post code: Country:	RANCE - IRELAND - ITALIA - LUXEMB - SCHWEIZ/SUISSES/VIZZERA - BALG/S SLOVAKIA - SLOVENIA - TÜRKIYE - AL STATES OF AMERICA a free copy of 'Eurostat minicition of Eurostat products and ed: DE	ARIJA - CESKÁ REPUBLIKA - CYPI USTRALIA - CANADA - EGYPT - IN
would like to subscribe to for the Data Shop and sale Formula 1: All 9 them Paper: EUR 360 Language requir Theme 1 'Gener Theme 7 'Trans Theme 9 'Scient Paper: EUR 360 Language requir Theme 2 'Econo Theme 2 'Econo Theme 2 'Econo	BELGIQUE/BE PORTUGAL - EESTI - HRVA ISRAÉL - JAP/ PET FORM Statistics in focus (from 1.7 es office addresses see aboutes (approximately 180 issue) red: DE EN Decreof the following nine the ral statistics' nal trade' port' ce and technology' 42 omy and finance'	Ce for Official Publicatio LGIË – DANMARK – DEUTSCHLAND SUOMI/FINLAND – SVERIGE – UNIT TSKA – MAGYARORSZÁG – MALTA NN – MALAYSIA – PHILIPPINES – SOI 1.2002 to 31.12.2002): DVe) LIES) FR emes:	ns of the European Con - GREECE/ELLADA - ESPAÑA - F ED KINGDOM - ÍSLAND - NORGE - POLSKA - ROMÁNIA - RUSSIA - JTH KOREA - THAILAND - UNITED: Please send me a containing a sele: Language require I would like a free letter on Eurostat Language require Mr Mr (Please use block capi Surname: Company: Function: Address: Post code: Country: Tel.:	RANCE - IRELAND - ITALIA - LUXEMB - SCHWEIZ/SUISSESVIZZERA - BALGA SLOVAKIA - SLOVENIA - TÜRKIYE - AL STATES OF AMERICA a free copy of 'Eurostat miniction of Eurostat products an ed: DE	ARIJA - CESKÁ REPUBLIKA - CYPI USTRALIA - CANADA - EGYPT - IN
would like to subscribe to for the Data Shop and sale Formula 1: All 9 them Paper: EUR 360 Language requir Theme 1 'Gener Theme 7 'Trans Theme 9 'Scient Paper: EUR 360 Language requir Theme 2 'Econo Theme 2 'Econo Theme 2 'Econo	BELGIQUE/BE PORTUGAL - EESTI - HRVA ISRAÉL - JAP/ ET form Statistics in focus (from 1.7 es office addresses see aboutes (approximately 180 issue) red: DE EN ore of the following nine the ral statistics' nal trade' port' ce and technology' 42	Ce for Official Publicatio LGIË – DANMARK – DEUTSCHLAND SUOMI/FINLAND – SVERIGE – UNIT TSKA – MAGYARORSZÁG – MALTA NN – MALAYSIA – PHILIPPINES – SOI 1.2002 to 31.12.2002): DVe) LIES) FR emes:	ns of the European Con - GREECE/ELLADA - ESPAÑA - F ED KINGDOM - ÍSLAND - NORGE POLSKA - ROMÂNIA - RUSSIA - J JTH KOREA - THAILAND - UNITED: Please send me a containing a sele: Language require I would like a free letter on Eurostat Language require Mr Mr Mi (Please use block capi Surname: Company: Function: Address: Post code: Country: Tel.: E-mail:	RANCE - IRELAND - ITALIA - LUXEMB - SCHWEIZ/SUISSESVIZZERA - BALGA SLOVAKIA - SLOVENIA - TÜRKIYE - AL STATES OF AMERICA a free copy of 'Eurostat miniction of Eurostat products an ed: DE	ARIJA - CESKÁ REPUBLIKA - CYPI USTRALIA - CANADA - EGYPT - IN
would like to subscribe to for the Data Shop and sale Formula 1: All 9 them Paper: EUR 360 Language requir Theme 1 'Gener Theme 7 'Trans Theme 9 'Scient Paper: EUR 3 Theme 2 'Econo Theme 3 'Popul	BELGIQUE/BE PORTUGAL - EESTI - HRVA ISRAÉL - JAP/ PET FORM Statistics in focus (from 1.7 es office addresses see aboutes (approximately 180 issue) red: DE EN Decreof the following nine the ral statistics' nal trade' port' ce and technology' 42 omy and finance'	Ce for Official Publicatio LGIË – DANMARK – DEUTSCHLAND SUOMI/FINLAND – SVERIGE – UNIT TSKA – MAGYARORSZÁG – MALTA NN – MALAYSIA – PHILIPPINES – SOI 1.2002 to 31.12.2002): DVe) LIES) FR emes:	ns of the European Con - GREECE/ELLADA - ESPAÑA - F ED KINGDOM - ÍSLAND - NORGE POLSKA - ROMÂNIA - RUSSIA - J JTH KOREA - THAILAND - UNITED: Please send me a containing a sele: Language require I would like a free letter on Eurostat Language require Mr Mr Mi (Please use block capi Surname: Company: Function: Address: Post code: Country: Tel.: E-mail:	RANCE - IRELAND - ITALIA - LUXEMB - SCHWEIZ/SUISSESVIZZERA - BALGA SLOVAKIA - SLOVENIA - TÜRKIYE - AL STATES OF AMERICA a free copy of 'Eurostat miniction of Eurostat products an ed: DE	ARIJA - CESKÁ REPUBLIKA - CYP USTRALIA - CANADA - EGYPT - II
rue Mercier - L-2985 Luxembourg el. (352) 2929 42118 Fax (352) 2929 4: RL: http://publications.eu.int -mail: info-info-opoce@cc.eu.int Would like to subscribe to for the Data Shop and sale Formula 1: All 9 them Paper: EUR 360 Language requir Theme 1 'Gener Theme 6 'Exterr Theme 7 'Trans Theme 9 'Scient Paper: EUR 360 Theme 9 'Scient Theme 2 'Econo Theme 3 'Popul	BELGIQUE/BE PORTUGAL - EESTI - HRVA ISRAÉL - JAP/ Statistics in focus (from 1.* es office addresses see abo nes (approximately 180 issue) red: DE EN D nore of the following nine the ral statistics' nal trade' port' ce and technology' 42 omy and finance' ation and social conditions' try, trade and services	Ce for Official Publicatio LGIË – DANMARK – DEUTSCHLAND SUOMI/FINLAND – SVERIGE – UNIT TSKA – MAGYARORSZÁG – MALTA NN – MALAYSIA – PHILIPPINES – SOI 1.2002 to 31.12.2002): DVe) LIES) FR emes:	ns of the European Con - GREECE/ELLADA - ESPAÑA - F ED KINGDOM - ÍSLAND - NORGE POLSKA - ROMÂNIA - RUSSIA - J JTH KOREA - THAILAND - UNITED: Please send me a containing a sele: Language require I would like a free letter on Eurostat Language require Mr Mr Mi (Please use block capi Surname: Company: Function: Address: Post code: Country: Tel.: E-mail:	RANCE - IRELAND - ITALIA - LUXEMB - SCHWEIZ/SUISSESVIZZERA - BALGA SLOVAKIA - SLOVENIA - TÜRKIYE - AL STATES OF AMERICA a free copy of 'Eurostat miniction of Eurostat products an ed: DE	ARIJA - CESKÁ REPUBLIKA - CYP USTRALIA - CANADA - EGYPT - II

Language required: \square DE \square EN \square FR Statistics in focus can be downloaded (pdf file) free of charge from the Eurostat web site. You only need to register. For other solutions, contact your Data Shop.

☐ Paper: EUR 84

Address:	
	Town:
Country:	
	Fax:
E-mail:	
Payment on receipt of invoice,	preferably by:
□ Bank transfer	
☐ Visa ☐ Eurocard	
Card No:	/Expires on:/
Please confirm your intra-Com	nmunity VAT number: pe automatically applied. Subsequent