

## 2014-2020 Rural Development Programme: Key facts & figures

#### **LITHUANIA**

Version 1 - September 2015

#### 1. General information

	Country	Lithuania		
Geographical Area	Region	1		
	Inhabitants (5)	1.0 million		
Rural population (1)	% of total population (5)	35.4 %		
	Density - Inhab/km2 (5)	18.9		
Rural area (1)	Km2 (5)	55 570		
Kurai area (1)	% of total area (5)	85.1 %		
Agricultural area	Ha (2)	2.7 million		
Total Utilised Agricultural Area (UAA)	% of total territory (2)	42.0 %		
Forest and other	Ha (2)	2.2 million		
wooded land	% of total area (2)	35.9 %		
Total employment	People (3)	1.3 million		
Rural employment	% of total workforce (3)	38.4 %		

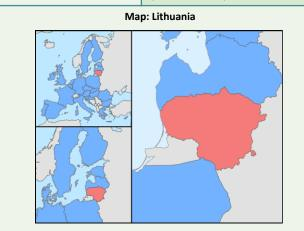
Data source: Lithuania 2014-2020 Rural Development Programme (RDP).

Note: (1) OECD definition applies, including intermediate and predominantly rural regions; (2) 2010 data; (3) 2011 data; (4) 2012 data; (5) 2013 data.



National contribution: EUR 364 683 385 Planned total public expenditure: EUR 1 977 771 625

Primary sector contribution to Gross Value Added (GVA)	% of total (5)	3.8 %			
No of of agricultural holdings	No (2)	200 000			
Average farm size	ha UAA/holding (2)	13.7			
High Nature Value farming	% of total UAA (5)	20.8 %			
	Index 2000 = 100	72.2			
Farmland Birds Index (FBI)	From 2000 to 2013 the FBI measuring the relative abundance of farmland bird species decreased by 27.8 %.				



#### **Examples of expected achievements**

\* European Agricultural Fund for Rural Development (EAFRD)

- The RDP will support investments in the modernisation of more than 5 000 farms (2.5 % of the total number of farms), the development of more than 2 700 small farms and the setting up of more than 1 100 young farmers.
- Seven EIP Operational Groups will be established. In order to improve the competitiveness of farming and forestry, more than 60 000 people will also be trained.
- The RPD aims to better integrate more than 600 farms into the food chain and into the overall market. Almost 1 500 farmers will take part in a risk management scheme so that they can improve the insurance cover.
- The programme will encourage the conversion to, and maintenance of, organic farming (135 000 ha will be supported). Nearly 150 000 ha of agricultural land will be under voluntary agri-environmental and climate-related commitments by farmers.
- More than 6 % of agricultural land will be under agri-environmental and climate-related commitments by farmers so that Greenhouse Gas (GHG) and ammonia emissions are reduced.
- The RDP aims at non-agricultural business development and nearly 1 000 projects will be supported. Almost 2 000 jobs will be created, of which half will be created under LEADER through 50 Local Action Groups (LAGs).

#### **Examples of key challenges**

- The agricultural sector in Lithuania faces important challenges including a low competitiveness of small and medium-sized farms; the low productivity of labour; a polarised farm structure with more than 40 % of farms being less than 5 ha; an unfavourable age
- Key challenges also concern the environment and land management are the preservation and improvement biodiversity; halting the decrease of the Farmland Bird index; reducing water and soil pollution from agriculture; addressing soil acidity and erosion etc.
- The unemployment rate in rural areas is 17 %, much higher than the EU average. Although rural tourism is growing, there is still a lack of businesses and jobs in rural areas and only 15 % of the SMEs are in rural areas.
- The rural population is falling and the average age of those that remain is increasing. 40 % of rural people are living below the poverty threshold.

Source: DG AGRI, Factsheet on 2014-2020 Rural Development Programme for Lithuania, February 2015, http://ec.europa.eu/agriculture/rural-development-2014-2020/country-files/lt/factsheet\_en\_pdf

support for EU-28

#### 2. RDP focus areas: planned expenditure, measures and 2023 targets

This section illustrates each rural development priority (P) with a focus on: the indicative budget per Focus Area (FA) and its breakdown by selected measure; and the relation between the indicative planned total public expenditure and the expected 2023 targets set by the Managing Authority for each focus area. The target indicators identified with the country code (LT) are specific to the Lithuania Programme.

## P1 - Knowledge transfer & innovation: Fostering knowledge transfer and innovation in agriculture, forestry, and rural areas

Priority 1 is considered a cross-cutting priority: the budget under Priorities 2 - 6 contributes to the achievement of Priority 1 targets.

#### Focus Area 1A. Innovation & cooperation

Target indicator	Value
T1 - % of expenditure under Articles 14, 15 and 35 of Regulation (EU) No 1305/2013 in relation to the total expenditure for the RDP	2.5 %

#### Focus Area 1B. Links with research & innovation

Target indicator	Value
T2 - Total number of cooperation operations supported under the cooperation measure (Article 35 of Regulation (EU) No 1305/2013) (groups, networks/clusters, pilot projects),	125
of which: Nr of EIP operational groups to be supported (establishment and operation)	7

#### Focus Area 1C. Lifelong learning & vocational training

Target indicator	Value
T3 - Total number of participants trained under Article 14 of Regulation (EU) No 1305/2013	131 600

# P2 – Competitiveness: Enhancing farm viability and competitiveness of all types of agriculture in all regions and promoting innovative farm technologies and sustainable management of forest

### Focus Area 2A. Farm's performance, restructuring & modernization

Total public budget (million FLIR)

Total public bu	uget (IIIIIIIIIII LON)		
			525.2
			0_0.
0	200	400	600
0	200	400	600
-			

Breakdown of FA budget by measure (%)	Measure	m EUR
1400	M01	9.6
M06. 3.2%	M02	1.7
91.9% M16.	M04	482.9
M01.	M06	16.9
M02. 1.8%	M16	14.1
0.3%		

Target indicator	Value
T4 - % of agricultural holdings with RDP support for investments in restructuring or modernisation	2.6 %

## Focus Area 2C+. Improvement of economic value of forestry and development of forest areas

#### Total public budget (million EUR)



Breakdown of FA budget by measure (%)	Measure	m EUR
	M01	1.3
M08.	M02	0.3
66.5%	M04	4.2
M04. 7.5%	M08	11.6
24.3% M02.		
1.7%		

Target indicator	Value
LT01 - N° jobs created	100

#### Focus Area 2B. Entry of skilled/younger farmers

#### Total public budget (million EUR)



U	200	400	O	00
Breakdown	of FA budget by measure	e (%)	Measure	m EUR
			M01	0.8
	M06.		M02	0.5
	98.1%		M06	64.7
	M02 0.79			
Target indica	ator			Value

Lithuania

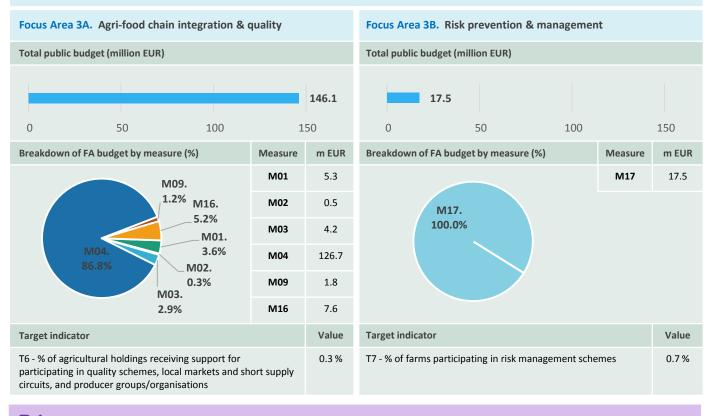
0.6%

T5 - % of agricultural holdings with RDP supported business

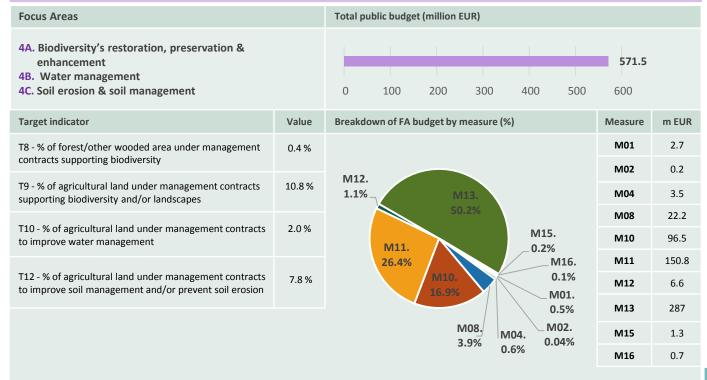
development plan/investments for young farmers



## P3 – Food chain & risk management: Promoting food chain organisation, including processing and marketing of agricultural products, animal welfare and risk management in agriculture



## P4 – Ecosystems management: Restoring, preserving and enhancing ecosystems related to agriculture and forestry

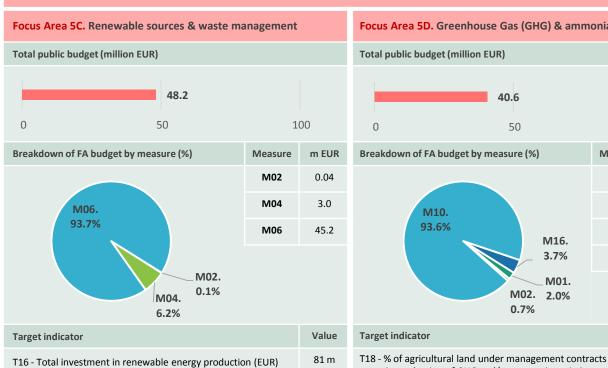


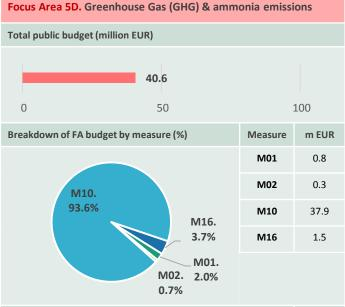


Value

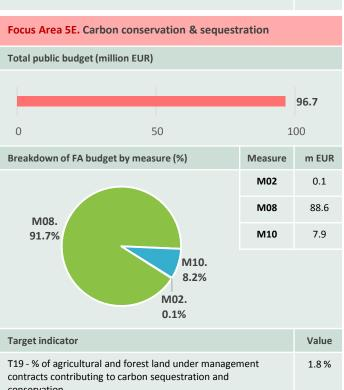
6.3 %

#### P5 - Resource efficiency & climate: Promoting resource efficiency and supporting the shift towards a low carbon and climate resilient economy in agriculture, food and forestry sectors





targeting reduction of GHG and/or ammonia emissions



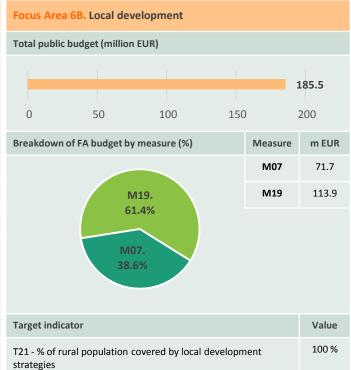
14.3 %

960



## P6 - Social inclusion & local development: Promoting social inclusion poverty reduction and economic development in rural areas

#### Focus Area 6A. Diversification & job creation Total public budget (million EUR) 100.8 0 50 150 200 Breakdown of FA budget by measure (%) Measure m EUR M01 2.9 M02 0.9 M06. 96.2% M06 96.9 M01. 2.9% M02. 0.9% Value **Target indicator** T20 - Jobs created in supported projects 1 940



T22 - % of rural population benefiting from improved

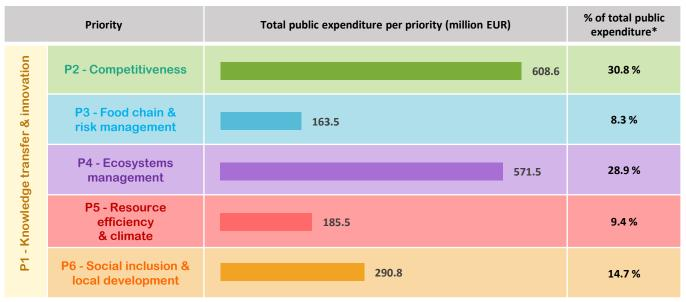
T23 - Jobs created in supported projects (Leader)

services/infrastructures

#### Focus Area 6C. Information & communication technologies (ICT) Total public budget (million EUR) 4.4 200 0 50 100 150 Breakdown of FA budget by measure (%) Measure m EUR M07 4.4 M07. **Target indicator** Value T24 - % of rural population benefiting from new or improved 1.9 % services/infrastructures (ICT)

#### 3. Planned expenditure per priority

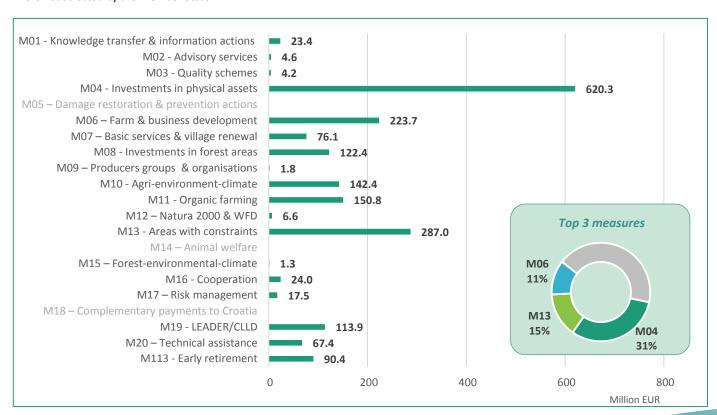
The following table shows how the planned total public expenditure (comprising the EAFRD support and the national contribution) is allocated between rural development priorities. Priority 1 is considered to be cross-cutting and no separate financial allocation is shown as the expenditure is distributed across other focus areas.



<sup>\*</sup> Figures do not add up to 100 % because the budget for technical assistance is not included. The budget for technical assistance is available in Section 4.

#### 4. Planned expenditure per measure (million EUR)

The following chart shows the indicative planned total public expenditure per measure (comprising the EAFRD support and the national contribution). The measures illustrated in the chart are the complete list of measures selected within the RDP. Measures in color light gray were not selected by the Member State.



#### 5. Choice of measures by priority and focus areas

The following chart shows which priorities and focus areas are selected in the RDP and the combination of measures used to address them. For each measure the budget breakdown per focus area is given. Priority 1 is considered to be cross-cutting and no separate financial allocation is shown as the expenditure is distributed across other focus areas. Expenditure under Priority 4 is programmed for the priority as a whole, not for individual focus areas.

whole, not for marviado																			
Priority	tr	P1 nowled ansfer novati	&		P2 Compet ivenes		Food & r man	edain chain risk age- ent	P4 Ecosyst ems manage ment	R		P5 ce effic climate		&		P6 Social sion & /elopm	local		
Focus Area	1A - Innovation & cooperation	1B - Links with research & innovation	1C - Lifelong learning & vocational training	2A - Farm's performance, restructuring & modernisation	2B – Entry of skilled/younger farmers	2C+ - Forestry	3A - Agri-food chain integration & quality	3B - Risk prevention & management	4A – Biodiversity 4B - Water management 4C - Soil erosion & soil management	5A - Water use efficiency	5B - Energy use efficiency	5C - Renewable sources & waste management	5D - Greenhouse gas & ammonia emissions	5E - Carbon conservation & sequestration	6A - Diversification & job creation	68 - Local development	6C – ICT - Information & communication technologies	Total	Planned expenditure (million EUR)
M01 - Knowledge transfer & information actions				41%	3%	6%	22%		12%				3%		12%			100%	23.4
M02 - Advisory services				38%	11%	6%	10%		5			1%	6%	3%	20%			100%	4.6
M03 - Quality schemes							100%											100%	4.2
M04 - Investments in physical assets				78%		1%	20%		1%			0.5%						100%	620.3
M05 – Damage/restoration /prevention actions																			
M06 – Farm & business development				7%	29%							20%			43%			100%	223.7
M07 – Basic services & village renewal																94%	6%	100%	76.1
M08 - Investments in forest areas						9%			18%					72%				100%	122.4
M09 – Producers groups & organisations							100%											100%	1.8
M10 - Agri-environment- climate									68%				27%	6%				100%	142.4
M11 - Organic farming									100%									100%	150.8
M12 – Natura 2000 & WFD									100%									100%	6.6
M13 - Areas with constraints									100%									100%	287.0
M14 – Animal welfare																			
M15 – Forest- environmental-climate									100%									100%	1.3
M16 - Cooperation				59%			32%		3%				6%					100%	23.9
M17 – Risk management								100%										100%	17.5
M18 – Complementary payments to Croatia																			
M19 - LEADER/CLLD																100%		100%	113.9

#### 6. Additional info

Date of RDP approval	13/02/2015
Lithuanian National Rural Network	Lietuvos kaimo tinklas <a href="http://www.kaimotinklas.lt/">http://www.kaimotinklas.lt/</a>
Managing authority	Lietuvos Respublikos žemės ūkio ministerija
Paying agency	Nacionalinė mokėjimo agentūra prie Žemės ūkio ministerijos
RDP country documents	http://ec.europa.eu/agriculture/rural-development-2014-2020/country-files/lt_en.htm
National Partnership Agreement summary	http://ec.europa.eu/contracts_grants/pa/partnership-agreement-lithuania- summary_en.pdf
Partnership Agreement	http://www.esparama.lt/strateginiai-dokumentai1
Rural Development Regulation 2014-2020	Regulation (EU) Nº 1305/2013 of the European Parliament and of the Council on support for rural development by the European Agricultural Fund for Rural Development (EAFRD) [PDF en ]

**Source of information:** All data and the figures presented in this summary come from the European Commission approved version of the Lithuania 2014-2020 Rural Development Programme. The examples of expected achievements and key challenges on page 1 were retrieved from: DG AGRI, *Factsheet on 2014-2020 Rural Development Programme for Lithuania*, February 2015.

**Disclaimer:** This document aims to provide an accessible summary of selected RDP content. The information provided should not be considered a comprehensive account of the original RDP content.

Summary version: Version 1
Last updated: September 2015



ENRD Contact Point
Rue de la Loi, 38 Boîte n.4 - 1040
Brussels, Belgium
Tel. +32 2 801 38 00
email: info@enrd.eu
website: http://enrd.ec.europa.eu/