































Soy in the Netherlands – a practical experience Ruud Tijssens / Director Corporate Affairs

link to success

What is Agrifirm? In a nutshell

- Started in 2010 as a merger of co-ops Cehave Landbouwbelang and Agrifirm.
- > Holding with subsidiaries in livestock and arable farming.
- International company, worldwide sales, production in Europe and China.
- > Members in the Netherlands: 18,000 farmers.
- > 2,956 fte, over 3,500 employees.
- > Turnover 2013: € 2.5 billion.



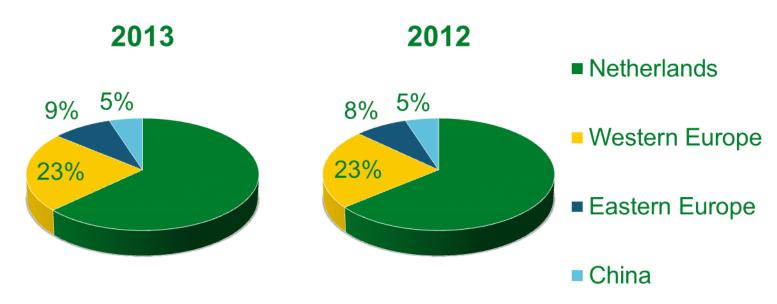
Financial 2013

Group Equity: € 393 million

Solvency: 48,6%

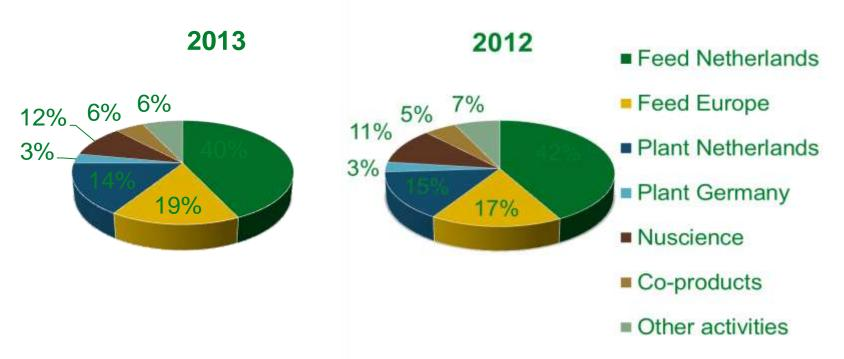


Agrifirm geographical turnover by region





Agrifirm turnover by activity





Background

> Background

- Discussion imports of soy
- Regional protein production
- 2009
 - Experiments with Faba Beans
 - Protein / Starch content
 - Feed value calculation Faba Beans
 - Value calculation for the arable crop farmer



I							
	Crude protein (g/kg)	Crude fat (g/kg)	Crude fibre (g/kg)	Starch (g/kg)	Sugars (g/kg)	NSP (g/kg)	EW (units/kg)
Potato protein	803,0	4,0	7,3	0,0	0,0	99,0	102,9
Wheat gluten meal	763,0	69,0	5,0	30,0	0,0	0,0	117,6
Fish meal	660,0	93,0	2,0	0,0	0,0	0,0	104,2
Maize gluten meal	607,0	37,0	11,0	167,0	1,0	102,4	112,2
Brewers yeast	475,0	16,0	4,8	141,0	18,0	223,4	87,7
Soybean meal 50%	469,0	18,0	37,0	55,0	105,0	207,5	94,4
Lupine	360,0	60,0	60,0	90,0	50,0	363,0	98,3
Wheat DDGS	358,0	47,0	71,0	13,0	20,0	450,0	70,2
Linseed expeller	311,0	77,0	102,0	76,0	46,0	387,6	87,5
Rapeseed expeller	308,0	94,0	140,0	50,0	90,0	328,0	95,7
Sunflower meal 35%	303,0	20,0	215,0	44,0	52,0	432,4	67,5
Maize DDGS	292,0	119,0	64,0	37,0	20,0	417,4	94,5
Sunflower meal 28%	271,0	14,0	270,0	44,0	42,0	488,5	58,5
Horse beans	253,0	12,0	77,0	337,0	34,0	216,7	98,9
Vinasse	244,0	0,0	0,0	0,0	63,7	303,9	48,4
Lentil	230,0	12,0	52,0	402,0	40,0	154,7	101,1
Full fat linseed	218,0	351,0	94,0	55,0	34,0	236,0	145,9
Blauwmaanzaad	216,0	423,0	100,0	0,0	30,0	200,2	174,0
Maize gluten feed	212,0	39,0	74,0	153,0	25,0	426,6	83,1
Peas	206,0	11,0	55,0	438,0	40,0	157,0	108,7
Full fat rape seed	203,0	412,0	105,0	35,0	56,0	193,7	180,5
Wheat gluten feed	169,0	27,0	64,0	231,0	75,0	295,0	88,3
Palm kernel meal	152,0	113,0	212,0	20,0	19,0	591,0	86,2
Alfalfa (dehydrated)	152,0	22,0	286,0	28,0	21,0	564,6	48,3



Illeal digestible lysine

Cprotein	Lysine	IV lysine		IV lysine/ Cprotein
gr/kg	gr/kg	gr/kg		
803,00	64,24	58,46		7,28%
660,00	51,48		45,82	6,94%
206,00	14,63		11,89	5,77%
230,00	15,64		12,98	5,64%
253,00	15,94		14,25	5,63%
475,00	31,26		26,57	5,59%
469,00	28,66		25,50	5,44%
360,00	17,28		15,29	4,28%
308,00	16,48		11,83	3,84%
203,00	10,15		7,51	3,70%
216,00	8,66		6,41	2,97%
311,00	11,51		9,09	2,92%
218,00	8,07		6,37	2,92%
303,00	10,61		8,06	2,66%
271,00	9,21		7,00	2,58%
169,00	5,66		4,13	2,45%
212,00	6,36		3,75	1,77%
292,00	7,90		5,06	1,73%
152,00	6,54		2,61	1,72%
763,00	12,97		12,45	1,63%
152,00	4,26		2,43	1,60%
607,00	10,32		8,67	1,43%
358,00	7,52		4,59	1,28%
244,00	1,61		1,34	0,55%
	gr/kg 803,00 660,00 206,00 230,00 475,00 469,00 360,00 203,00 216,00 311,00 218,00 303,00 271,00 169,00 212,00 292,00 152,00 763,00 152,00 607,00 358,00	gr/kg gr/kg 803,00 64,24 660,00 51,48 206,00 14,63 230,00 15,64 253,00 15,94 475,00 31,26 469,00 28,66 360,00 17,28 308,00 16,48 203,00 10,15 216,00 8,66 311,00 11,51 218,00 8,07 303,00 10,61 271,00 9,21 169,00 5,66 212,00 6,36 292,00 7,90 152,00 6,54 763,00 12,97 152,00 4,26 607,00 10,32 358,00 7,52	gr/kg gr/kg gr/kg 803,00 64,24 660,00 51,48 206,00 14,63 230,00 15,64 253,00 15,94 475,00 31,26 469,00 28,66 360,00 17,28 308,00 16,48 203,00 10,15 216,00 8,66 311,00 11,51 218,00 8,07 303,00 10,61 271,00 9,21 169,00 5,66 212,00 6,36 292,00 7,90 152,00 6,54 763,00 12,97 152,00 4,26 607,00 10,32 358,00 7,52	gr/kg gr/kg gr/kg 803,00 64,24 58,46 660,00 51,48 45,82 206,00 14,63 11,89 230,00 15,64 12,98 253,00 15,94 14,25 475,00 31,26 25,57 469,00 28,66 25,50 360,00 17,28 15,29 308,00 16,48 11,83 203,00 10,15 7,51 216,00 8,66 6,41 311,00 11,51 9,09 218,00 8,07 6,37 303,00 10,61 8,06 271,00 9,21 7,00 169,00 5,66 4,13 212,00 6,36 3,75 292,00 7,90 5,06 152,00 6,54 2,61 763,00 12,97 12,45 152,00 4,26 2,43 607,00 10,32 8,67 <



Feed value calculations showed fababeans close to wheat price (+ 2- 3%)

- Several raw material sources
- > Containing nutrients, e.g.:
 - Starch
 - Energy
 - II. Lysine,
 - Etc.
- Most optimal mix to meet constraints



	Crude protein (g/kg)	Crude fat (g/kg)	Crude fibre (g/kg)	Starch (g/kg)	Sugars (g/kg)	NSP (g/kg)	EW (units/kg)
Potato protein	803,0	4,0	7,3	0,0	0,0	99,0	102,9
Wheat gluten meal	763,0	69,0	5,0	30,0	0,0	0,0	117,6
Fish meal	660,0	93,0	2,0	0,0	0,0	0,0	104,2
Maize gluten meal	607,0	37,0	11,0	167,0	1,0	102,4	112,2
Brewers yeast	475,0	16,0	4,8	141,0	18,0	223,4	87,7
Soybean meal 50%	469,0	18,0	37,0	55,0	105,0	207,5	94,4
Lupine	360,0	60,0	60,0	90,0	50,0	363,0	98,3
Wheat DDGS	358,0	47,0	71,0	13,0	20,0	450,0	70,2
Linseed expeller	311,0	77,0	102,0	76,0	46,0	387,6	87,5
Rapeseed expeller	308,0	94,0	140,0	50,0	90,0	328,0	95,7
Sunflower meal 35%	303,0	20,0	215,0	44,0	52,0	432,4	67,5
Maize DDGS	292,0	119,0	64,0	37,0	20,0	417,4	94,5
Sunflower meal	292,0	119,0	04,0	37,0	20,0	417,4	94,5
28%	271,0	14,0	270,0	44,0	42,0	488,5	58,5
Horse beans	253,0	12,0	77,0	337,0	34,0	216,7	98,9
Vipasse	244,0	0,0	0,0	0.0	63,7	303,9	48,4
Lentil	230,0	12,0	52,0	402,0	40,0	154,7	101,1
Full fat linseed	218,0	351,0	94,0	55,0	34,0	236,0	145,9
Blauwmaanzaad	216,0	423,0	100,0	0,0	30,0	200,2	174,0
Maize gluten feed	212,0	39,0	74,0	153,0	25,0	426,6	83,1
Peas	206,0	11,0	55,0	438,0	40,0	157,0	108,7
Full fat rape seed	203,0	412,0	105,0	35,0	56,0	193,7	180,5
Wheat gluten feed	169,0	27,0	64,0	231,0	75,0	295,0	88,3
Palm kernel meal	152,0	113,0	212,0	20,0	19,0	591,0	86,2
Alfalfa (dehydrated)	152,0	22,0	286,0	28,0	21,0	564,6	48,3

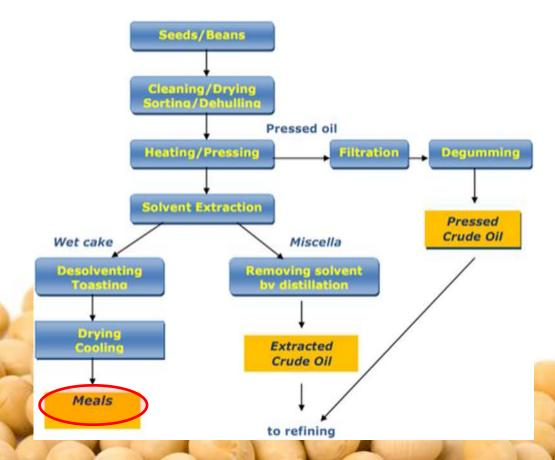


Saldo per hectare → target price

			Horsebeans		
	Wheat	Horse beans	(+25% Yield)	Peas	Lupines
yield (kg/ha)	9000	6000	7500	4500	3000
price (euro/kg)	0,12	0,209	0,167	0,303	0,42
Price of				,	
mainproduct					
(euro/ha)	1080	1254	1252,5	1363,5	1260
Price of byproduct					
(euro/ha)	200	0	0	140	0
Total Prce					
(main+by product)					
(euro/ha)	1280	1254	1252,5	1503,5	1260
Cultivation Costs					
(euro/ha)	570	540	540	790	550
Saldo (euro/ha)	710	714	712,5	713,5	710
Logistics (euro/ton)	0,01	0,01	0,01	0,01	0,015
			_		
Final price at plan	0,13	0,22	0,177	0,313	0,435



Feed industry is applying Soybean meal



Soy experiments

- > 2011 trials in Poland
- > 2011 2012 seed development filing Adsoy & Sunrise
- > 2013 field trials: 11 farmers / 30 hectares
- > 2014 field trials: 34 farmers / 110 hectares
- > 2015 continuation of field trials







1 agrifirm

link to success





SOY FROM THE NETHERLANDS!







4 October 2013

Recently Both ENDS and agricultural and horticultural cooperative Agrifirm organised a field visit for members of the Dutch Soy Coalition. The group visited two farmers in the province of Drenthe who have been participating in the first practice test to grow Soy in Netherlands. One of them is an organic poultry farmer and the other a conventional dairy farmer. Both use soy in animal feed on the farm. Tamara Mohr of Both ENDS was there and explains about this initiative.



Cultivation

Disease prevention



Sclerotinia

- Soy: vulnurable to Sclerotinia
- Organic crop protection: Contans
- Crop protection
 - Switch
 - Prosaro
- Coming soon to market: Luna Experince



link to success

Seeding

The seed bed



Seed bed conditions

- Flat
- Close connection seedlings with seed bed
- No structure problems from earlier harvests





Seeding Sowing seeds



Ready-To-Use

- Varieties:
 - Adsoy
 - Sunrise
- Sowing seeds in 25 kg bags
- Rhizobium inoculated seeds
- Ease of use



Cultivation

Fertilizing



Minerals

- Nitrogen
 - Rhizobium
 - During flowering extra N 50-80 kg
 - Lodging
- Phosphate
- Potassium

















Soy experiments – main findings

- > Field trials: 2800 3000 kg/ha
- > Sales in the food chain:
 - Premium appr. 200 €/ton competitive with barley
 - Challenge: strict conditions on protein content
 - If not meeting conditions: application in feed chain currently no premium
- > To be competitive for wheat / barley without premium:
 - 4000 4500 kg/ha

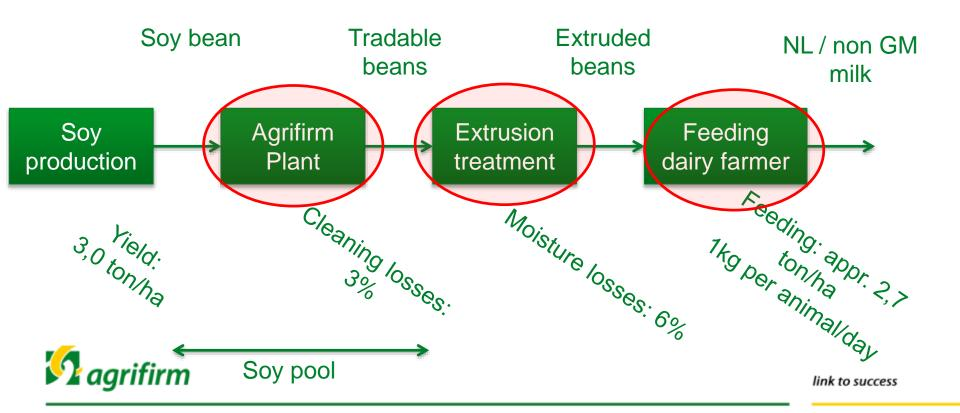


Soy experiments – path forward is on two legs

- > Competitiveness develop 'high end chains'
 - Added value chain (food) 200 €/ton
 - Non-GM chain 100-150 €/ton
 - All European feed chain 0 50 €/ton (estimate)
- > Increase yield
 - Seed development
 - Crop knowledge & experience



Soy experiments – dairy feed application



Main development issues

- > Seed developments
- > Crop protection "small crops"
- > Practical experience
 - N-application
 - Sowing and harvesting
- > Market development



Market development

- > Substantial price premiums necessary:
 - 1000 ton soy: € 200.000 premium
 - Quality requirements
 - Food: Protein content > 38 40% protein
 - If you loose part of this market: fall back is "regular feed application"
 - non-competitiveness arable crop farmer
 - Selling in the Soy Pool



Development programs

- > Stimulate breeding
- > Stimulatie application crop protection development and application "small crops"
- > Stimulate large scale practical trials / field trials
- Stimulate market development studies
- > Including "financial backup or insurance systems"















Thank you for your attention



schakel in succes

Soy experiments

Species	Afrijping Sept LE	Opbrengst 15% vocht LE	Eiwit % LE	Afrijping Sept VP	Opbrengst 15% vocht VP	Eiwit % VP
Adsoy	7.5	3251 (100)	40.0	5.8	3229 (100)	34.7
Sunrise	7.8	2819 (87)	40.2	6.7	2895 (90)	34.5
Gallec	2.7	3559 (109)	39.6	3.0	2910 (90)	34.5
Toliman	1.5	2950 (91)	39.2	1.7	3302 (102)	35.6
06.039	7.0	2406 (74)	40.5	5.0	3430 (106)	39.2
06.094	5.7	3385 (104)	38.2	3.8	3787 (117)	36.6
lsd (0.05)	0.7	301		1.3	329	

2 agrifirm