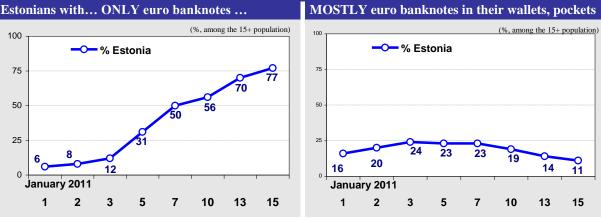
Flash Eurobarometer Switchover to euro: Dual circulation period in Estonia Daily results

EE - Estonia		Date:							
Figures are percentages of the total 15+ population, unless indicated otherwise		1 Jan 2011	2 Jan 2011	3 Jan 2011	5 Jan 2011	7 Jan 2011	10 Jan 2011	13 Jan 2011	15 Jan 2011
Results	N=	338	339	336	337	340	336	334	336
Estonians with only euro banknotes in their wallets, pockets, etc.		6	8	12	31	50	56	70	77
Estonians with mostly euro banknotes in their wallets, pockets, etc		16	20	24	23	23	19	14	11
Estonians with only euro/cent coins in their wallets, pockets, etc.		8	18	22	35	52	62	66	69
Estonians with mostly euro/cent coins in their wallets, pockets, etc.		24	24	30	33	26	23	23	16
Cash payments in shops in euro (only)		20	26	30	54	61	80	84	95
Cash payments in shops in Estonian Kroon (only)		76	70	56	40	32	14	11	5
Cash transactions with change given in euro only		59	73	74	82	87	91	90	97
Cash transactions with change given in Estonian Kroon only		17	6	7	3	4	1	1	0
Cash transactions with change given in euro only (among those who received change)		75	92	88	96	92	97	99	100
Cash transactions with change given in Estonian Kroon only (among those who received change)		22	8	8	3	4	1	1	0



Flash Eurobarometer Switchover to euro: Dual circulation period in Estonia









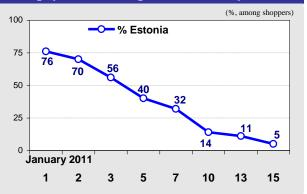
MOSTLY euro/cent coins in their purses, pockets

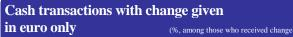


Cash payments in shops in euro (only)

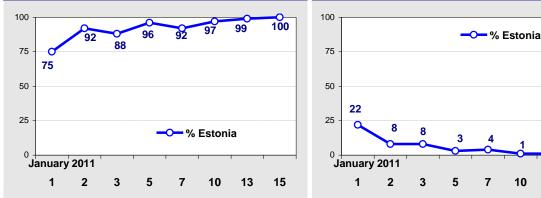


Cash payments in shops in kroon (only)









0

15

10

13