Table 1: Reported new confirmed cases and cumulative number of influenza A(H1N1)v and cumulative deaths among confirmed cases by country as of 20 August 2009, 16:00 hours (CEST) in the EU and EFTA countries

Country	Confirmed cases reported in the last 24h	Cumulative number of confirmed cases	Deaths among confirmed cases ª
Austria	42	264	-
Belgium	-	126	1
Bulgaria	-	57	-
Cyprus	-	297	-
Czech Republic	-	209	-
Denmark	43	487	-
Estonia	-	57	-
Finland	-	204	-
France ^b	-	1125	1
Germany	350	13180	-
Greece	-	1424	-
Hungary	3	148	1
Iceland	-	135	-
Ireland	104	678	2
Italy	-	1238	-
Latvia	-	23	-
Liechtenstein	-	5	-
Lithuania	7	47	-
Luxemburg	11	129	-
Malta	-	231	1
Netherlands ^c	-	1473	1
Norway	-	868	
Poland	1	153	-
Portugal	199	1833	-
Romania	4	273	-
Slovakia	-	99	-
Slovenia	2	205	-
Spain	-	1538	12
Sweden	-	672	-
Switzerland	16	857	-
United Kingdom ^d	-	12903	54
Total	782	40938	73

Note: cases reported in the EU and EFTA countries correspond to the EWRS notifications by Member States or Ministry of Health websites. *Countries shaded with gray are not recommending laboratory tests for all suspect cases, therefore comparisons in time or between these countries should not be made at present.*

^a Deaths are included in the cumulative number of confirmed cases

^b Cases reported from France include those reported from the overseas territories (434)

^c Cases from the Netherlands include those reported from Aruba and the Dutch Antilles

^d Cases reported from the United Kingdom include the number of individual cases from the following overseas

territories: Anguilla, The Falklands, Gibraltar, Sovereign Base Area Cyprus, Turks and Caicos Islands (78)

Table 2: Reported number of confirmed influenza A(H1N1)v cases admitted to hospitals and intensive care by country as of 20 August 2009, 16:00 hours (CEST) in the EU and EFTA countries

Country (date of report)	Most recent number of cases admitted in hospitals	Cumulative number of cases admitted in hospitals	Most recent number of cases admitted to intensive care	Cumulative number of cases admitted to intensive care
Austria (7.8.)	0	-	0	-
Belgium (7.8.)	0	-	0	-
Bulgaria	-	-	-	-
Cyprus	-	-	-	-
Czech Republic (17.8.)	0	-	0	-
Denmark (13.8.)	-	-	-	-
Estonia (14.8.)	0	0	0	0
Finland (18.8.)	-	-	-	-
France ^a (18.8.)	6	65	5	11
Germany (20.8.)	-	-	-	-
Greece (13.8.)	-	-	1	-
Hungary (19.8.)	-	27	-	-
Iceland (19.8.)	0	0	0	0
Ireland (13.8.)	4	41	-	-
Italy (17.7.)	-	-	-	-
Latvia (13.8.)	-	1	-	-
Liechtenstein (19.8.)	-	-	-	-
Lithuania (13.8.)	-	-	-	-
Luxemburg (14.8.)	-	-	0	0
Malta	-	-	-	-
Netherlands (14.8.)	-	28	-	-
Norway (12.8.)	-	-	-	-
Poland (18.8.)	-	-	-	-
Portugal (19.8.)	8	-	-	-
Romania	-	18	-	-
Slovakia (12.8.)	2	33	0	0
Slovenia (10.8.)	-	-	-	-
Spain (14.8.)	-	-	29	77
Sweden (6.8.)	-	-	-	-
Switzerland (19.8.)	-	11	-	1
United Kingdom ^b (20.8.)	263	-	-	-

Note: Data for the EU and EFTA countries correspond to the Ministry of Health or surveillance centre websites. New updates are shaded in yellow. (-) denotes no information readily available in official sources.

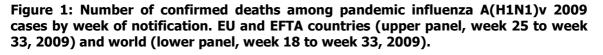
^aCases reported from France include those reported from the overseas territories. ^bData for England only. Does not include Scotland (94 cumulative hospitalisations), Wales (33) and Northern Ireland (14).

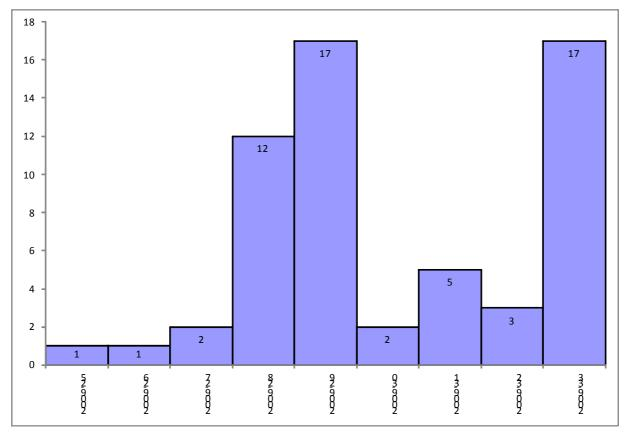
Table 3. Reported number of new and cumulative confirmed fatal pandemic influenza A(H1N1)v 2009 cases by country as of 20 August 2009, 16:00 hours (CEST) outside of the EU/EFTA area

Country	Number of new fatal cases since previous national update	Cumulative number of fatal cases				
OTHER EUROPEAN COUNTRIES & CENTRAL ASIA						
No deaths reported	-	-				
MEDITERRANEAN AND MIDDLE-EAST						
Egypt	-	1				
Iraq	-	1				
Israel	-	10				
Kuwait	1	1				
Lebanon	-	1				
Occupied Palestinian Territory	-	1				
Qatar	-	1				
Saudi Arabia	-	14				
Yemen	-	1				
	AFRICA	-				
Ghana	-	1				
Mauritius	2	5				
South Africa	-	6				
	NORTH AMERICA					
Canada	-	67				
Mexico	-	164				
USA	-	477				
	CENTRAL AMERICA & CARIBBE	AN				
Cayman Islands	-	1				
Costa Rica	2	31				
Dominican Republic	-	5				
El Salvador	3	15				
Guatemala	-	10				
Honduras	-	7				
Jamaica	-	4				
Nicaragua	-	1				
Panama	-	6				
Saint Kitts and Nevis	-	1				
	SOUTH AMERICA					
Argentina	-	404				
/ li geriana						
Bolivia	1	17				

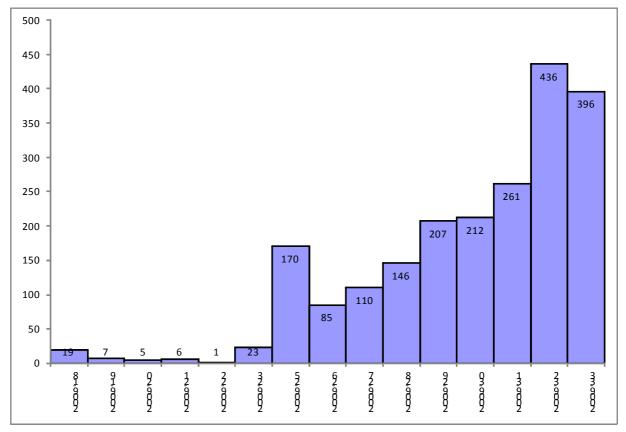
EUROPEAN CENTRE FOR DISEA	SE PREVENTION AND CONTRO	LInfluenza A(H1N1)v		
Chile	16	128		
Colombia	-	23		
Ecuador	-	23		
Paraguay	-	39		
Peru	-	62		
Uruguay	-	22		
Venezuela	-	12		
	NORTH-EAST & SOUTH ASIA			
Hong Kong SAR China	-	4		
India	3	28		
Japan	-	3		
South Korea	-	2		
Taiwan	-	2		
SOUTH-EAST ASIA				
Brunei Darussalam	-	1		
Indonesia	-	4		
Laos Peoples Democratic Republic	-	1		
Malaysia	1	68		
Philippines	-	8		
Singapore	-	11		
Thailand	-	111		
Vietnam	-	2		
AUSTRALIA & PACIFIC				
Australia	7	128		
Cook Islands	-	1		
New Zealand	-	15		
Samoa	-	2		
Tonga	-	1		
TOTAL	37	2323		

Note: cases reported in non-EU and EFTA countries correspond to cases published on Ministry of Health websites, or through WHO, or through credible media source quoting national authorities. Therefore, some of these cases may be taken out at a later stage if not validated. Yellow shading indicates a new update has been recorded for the country during the past 24 hours.





Notification week



Notification week