

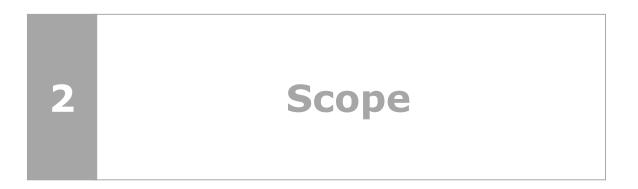
The reusable solution for the dissemination of statistics


EU workshop on recent developments in business and consumer surveys 14/11/2016

ESTAT.B3 - IT solutions for statistical production Marc Vanderperren













Eurostat

Directorates General of the European Commission

Potentially anyone in need of disseminating satistics





stakeholder

scope





Renovation of "dissemination chain"

European statistics



TODAY, disseminating with

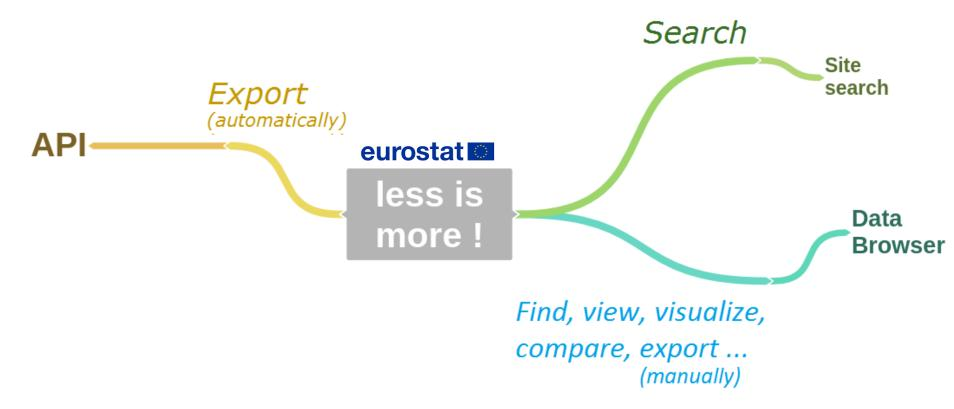




Processing powered (mainly) by multiple back office tools



In the FUTURE, disseminating with





Processing powered by fewer, yet better integrated tools



Benefits

Consistent user experience

Integrated dissemination systems

Simplified operational management, better support for Eurostat Business Processes

Reduced technical complexity and maintenance costs



2017 to 2018 timeline

2017 Q2

consultations

- Data Browser

- API

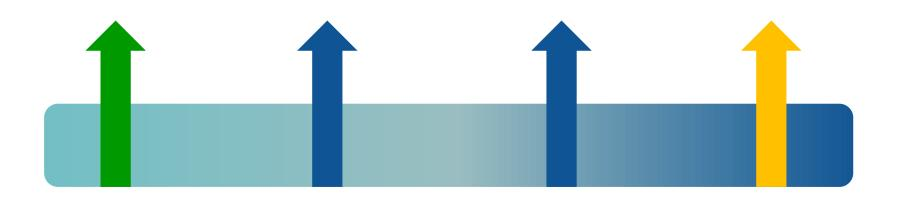
2017 Q4

Completion of Tests & developments

2018 S1 2018 Q3

prep transition **GO LIVE**

// run &







stakeholder

scope

data

eurostat 🖸

Renovation of "dissemination chain"

European statistics

European Commission Reusable solution for dissemination

other statistics



Reusable solution for the dissemination of statistics

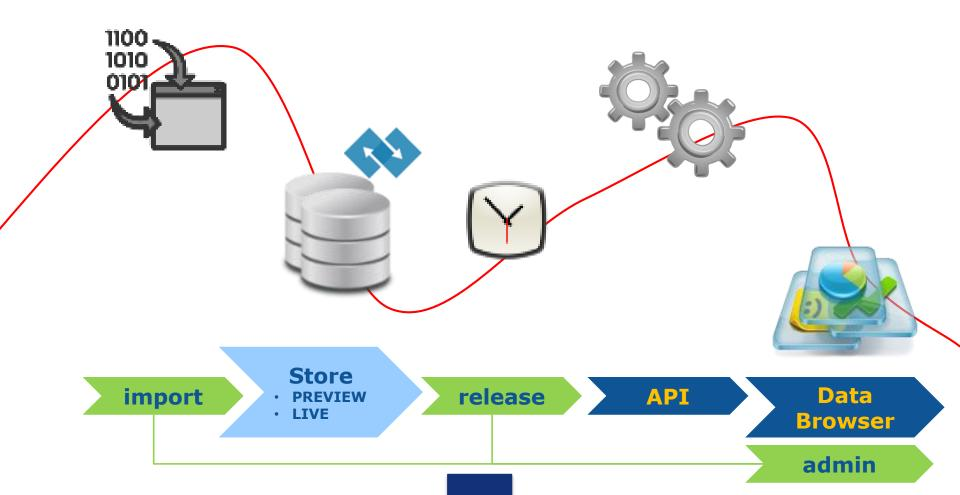
Dissemination means the activity of making statistics and statistical analysis accessible to users.

The project aims at providing a reusable solution for the dissemination of statistics (cross policy & cross sector) to significantly improve technical interoperability in the fields of statistics, i.e. allowing multiple organisation to expose the same dissemination tools towards data consumers.

The dissemination tools included in the solution are based on the established SMDX standards (information model, guidelines for web services, implementations & tools);

Reusable solution for the dissemination of statistics









What benefit?	How is it achieved?	Why is this relevant?
Rationalisation		

Simplification

Strengthening collaborations



Joint project agreements

Currently 2 pilots, more in preparation

Clearly defined

- Responsibilities
- List of deliverables
- Target milestones



ECFIN dissemination data scope

Business Consumer Surveys (BCS) AMECO online (macroeconomic forecasts)




Reusable solution for the dissemination of statistics

2017 timeline

2017 Jan 2nd release 2017 Q2

3rd release 2017 March functional assessment 2 pilot DGs **2017 Q4** 4th release **Ready** for prod (2 pilots + additional DGs) **2018** Maint. releases (not yet planned)







stakeholder

scope



joirup

anybody

Reusable solution for dissemination

any statistics





Collaborative platform

Several services that **aim to help e-Government professionals share their experience with each other**.

Created by the European Commission and funded by the European Union via the Interoperability Solutions for European Public Administrations (ISA) Programme.



Reusable solution for the dissemination of statistics

Timeline joinup

Availability of the reusable solution for the dissemination of statistics on joinup for usage by anyone Target end 2018



ISA² <u>http://ec.europa.eu/isa/isa2/index_en.htm</u>

Programme to support the development of interoperable digital solutions, available to all interested public administrations in Europe

The main beneficiaries of ISA² are public administrators at EU, national, regional and local level (direct beneficiaries), as well as citizens and businesses (indirect beneficiaries).



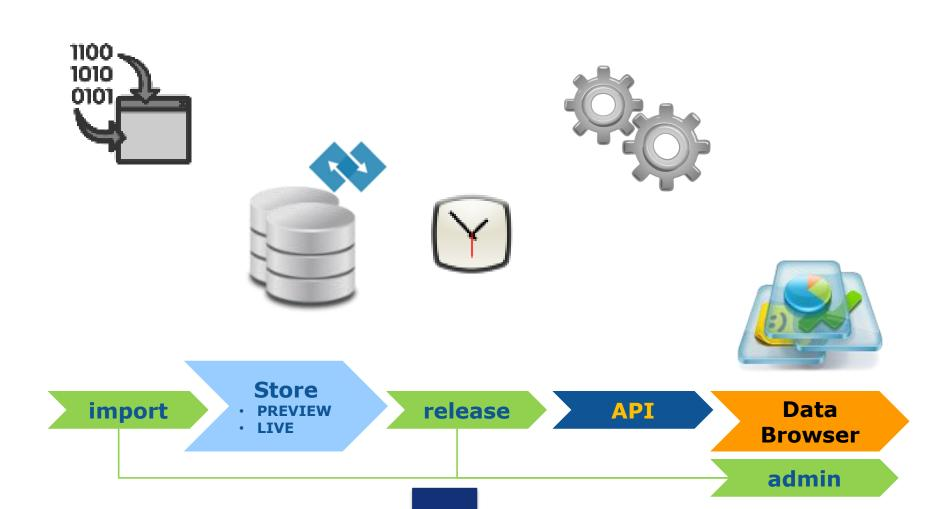








Reusable solution for the dissemination of statistics





Data Browser

FIND

Support the user to **find statistical products in a data** catalogue

VIEW & VISUALIZE

Support an harmonized experience in presenting statistical data to the user with simple configuration mechanisms

EXPORT

Support various **data extractions patterns** and formats to help user engage in **data post-processing** or **sharing**.

sh (en) 🔻
/IS (0)
rs things - updated
2

0					login	****	login register
eui	rostat statistical data				Legal notice Coo	okies Contact 🥐 Help	🔯 Search English (en) 🔽
			All data 👻	Quick access	to tree category		
≡ A	LL DATA EU POLICY INDICATORS WHAT'S NEW AT A GLANCE						SELECTED ITEMS (0)
T.	General and regional statistics	Welcome					
۲	Economy and finance						u can - among others things - at Statistical data is updated
i n	Population and social conditions	twice a day at Ways to acces	t 11.00 and 23. ss data:	00.			
<u> </u>	Industry, trade and services		word using the cting a theme	search tool			
X	Agriculture, forestry and fisheries		-	r and Recent da	ata from the top me	enu	
4-1213 4-1213 9-4	International trade				Hide this	s	
<u>d</u>	Transport						
ş.	Environment and energy						
4	Science and technology						

.....

\sim				login	****	login register	
	rostat statistical data			Legal notice Cookies	Contact 🕜 Help	🔞 Search English (en) 🔽	
		All data 👻	Quick access to	tree category			
= A	LL DATA EU POLICY INDICATORS WHAT'S NEW AT A GLANCE					SELECTED ITEMS (0)	
111	General and regional statistics	Welcome					
0	Economy and finance	Eurostat Statistical data cont find, compare, create your o	-				
.	Population and social conditions	twice a day at 11.00 and 23.00. Ways to access data:					
<u>Q</u>	Industry, trade and services	by keyword using theby selecting a theme	search tool				
¢۷	Agriculture, forestry and fisheries	• or browser the Popula	ar and Recent data	a from the top menu			
1 - 4 	International trade			Hide this			
4	Transport						
ş.	Environment and energy						
1	Science and technology						

$\langle \rangle$					login	****	login register
eui	ostat statistical data				Legal notice Cookies	Contact ? Hel	p <u>द्</u> ति Search English (en) 🔽
		All da	lata 🗸	Quick access t	o tree category		
≡А	LL DATA EU POLICY INDICATORS WHAT'S NEW AT A GLANCE						SELECTED ITEMS (0)
	General and regional statistics	Welcome					
۲	Economy and finance						ou can - among others things - at Statistical data is updated
ii i	Population and social conditions	twice a day at 11.00 a Ways to access data:		00.			
.	Industry, trade and services	by keyword usiby selecting a t	<u> </u>	search tool			
X	Agriculture, forestry and fisheries	· · · · ·		r and Recent da	ta from the top menu		
	International trade				Hide this		
4	Transport						
	Environment and energy						
1	Science and technology						

.....

**** login login register Legal notice | Cookies | Contact | 🕜 Help | 👩 Search English (en) 🔽 eurostat statistical data All data 🗸 Quick access to tree category SELECTED ITEMS (0) ■ ALL DATA EU POLICY INDICATORS WHAT'S NEW AT A GLANCE category date Ē sort: Demography and migration (2) pop Demography and migration ۲

Employment - LFS adjusted series

Persons employed part-time - Total

Employment rate of older workers

Unemployment - LFS adjusted series

Harmonised unemployment rate by sex

Employment rate, by sex

level

Immigration

Population change - Demographic balance and crude rates at national

Immigration by five year age group, sex and citizenship

Employees with a contract of limited duration (annual average)

Employment (main characteristics and rates) - annual averages

Harmonised unemployment rate by sex - age group 15-24

Harmonised unemployment rate by sex - age group 25-74

migr

proj

cens

hlth

edtr

labour

livcon

spr

yth

cult

crim

https://webgate.test.ec.europa.eu/estat/data/#/view/LFSI_EMP_A-DEFAULTVIEW/default/table

Asylum and managed migration (0)

Population and housing census ()

Population projections (0)

Education and training (0)

Living conditions and welfare (1)

• Crime and criminal justice ()

Labour market 14

Social protection (1)

> Health (0)

> Youth 🕧

> Culture 🕕

-ii

<u>Ö</u>g

Ņ

100

a 🗐

5

(showing 10 of 17 references)

more...

+ 🕁 API MÌ

+ 🕁 API 🕅

+ 🕁 API MÌ

+ 🕁 API MÌ

+ 🕁 API M

+ 🕁 API M

+ 🕁 API M

+ 🕁 API M

+ 🕁 API 🕅

+ 🕁 API M

MIGR_IMM1CTZ

TSDDE100

LFSI EMP A

eurostat statistical data

€

4

All data 👻 Quick access to tree category

login

■ ALL DATA EU POLICY INDICATORS WHAT'S NEW AT A GLANCE

Ē > Demography and migration (2) pop Asylum and managed migration (0) migr **_____** Population projections (0) proj Population and housing census () <u>Ö</u>g cens > Health (0) hlth **Ş**i Education and training (0) edtr labour *a*[= labour.employ **()** labour.employ.lfsi • Population, activity and inactivity - LFS adjusted series (0) labour.employ.lfsi.lfsi_act ◎ Employment - LFS adjusted series 🕤 labourtemploy.lfsitlisi_emp O Unemployment - LFS adjusted series 4 labour.employ.lfsi.une LFS series - Detailed quarterly survey results (from 1998) 00 labour.employ.lfsg LFS series - Detailed annual survey results (0) labour.employ.lfsa LFS series - Specific topics (0) labour.employ.lfst LFS ad-hoc modules () labour.employ.lfso Job vacancy statistics (0) labour.jvs Earnings (1) labour.earn Labour costs (4) labour.lc Labour market policy (source: DG EMPL) (0) labour.Imp

sort: category date		:= ::
Employment - LFS adjusted series		
Employees with a contract of limited duration (annual average)	+ 🕁 API 🕅	TPS00073
Persons employed part-time - Total	+ 🕁 API 🕅	TPS00159
Employment rate of older workers	+ 🕁 API 🕅	TSDDE100
Employment rate, by sex	+ 🕁 API 🕅	TSDEC420
Employment (main characteristics and rates) - annual averages	+ 🕁 API M	LFSI_EMP_A
Unemployment - LFS adjusted series		
Harmonised unemployment rate by sex	+ 🕁 API 🕅	TEILM020
Harmonised unemployment rate by sex - age group 15-24	+ 🕁 API 🕅	TEILM021
Harmonised unemployment rate by sex - age group 25-74	+ 🕁 API 🕅	TEILM022
Unemployment rate by sex and age groups - monthly average, %	+ 🕁 API 🕅	UNE_RT_M

Legal notice | Cookies | Contact | 🕜 Help | 👩 Search English (en) 🔽

login register

SELECTED ITEMS (0)

-

**** login login register Legal notice |Cookies |Contact | 🕜 Help | 👩 Search English (en) 🔽 eurostat statistical data All data -Quick access to tree category Harmonised unemployment rate by sex (1) Code: UNE_RT_M\$TEILM020 last update: Aug 6, 2015 PRESENTATION SELECTED ITEMS (0) Ξ All data / Population and social conditions / Labour market / ... / Unemployment - LFS adjusted series + 🕁 🛯 🖻 💼 Frequency (M), Seasonal adjustment (SA), Age class (TOTAL) Presentation: Sex [3]: Females (F) Geopolitical entity (reporting) [38]: All values Time period [12]: All values Time period →)14-11 2014-12 2015-01 2015-02 2015-03 2015-04 2015-05 2015-06 2015-07 m ulte 9 \sim Geopolitical entity (reporting) ~ Euro area (EA11-2000, ... 11,7 11,6 11,4 11,4 11,4 11,3 11,3 11,3 : FILTER 11,7 11,6 11,4 11,4 11,4 11,3 11,3 11,3 Euro area (19 countries) : 11,7 11,6 11,5 11,4 11,4 11,4 11,3 11,3 Euro area (18 countries) Sex European Union (28 cou... 10,1 10 9,9 9,9 9,8 9,8 9,7 9,8 European Union (27 cou... 10,1 9,9 9,9 9,8 9,8 9,7 9,7 9,7 Females (F) 8,3 8,2 8,1 8,1 8,1 8 8 8,1 : Belgium Bulgaria 9,5 9,3 9,2 9,1 9,2 9,2 9,1 8,9 7 6,8 6,9 6,9 6,6 6,4 6,1 6 Czech Republic : Geopolitical entity (reporting) Denmark 6,4 6,2 6,4 6,3 6,3 6,3 6,4 6,6 4,6 4,5 4,5 4,5 4,4 4,4 4,4 4,4 All Germany (until 1990 fo... : 6,5 6,1 5,8 5,8 6,2 6,8 6,6 Estonia

EC data browser (build from Sun, 03 Apr 2016 22:06:15 GMT)

8,5

29,6

24,7

10,1

18,1

14,5

15,6

9,9

8,7

6,3

7,3

5,7

7,4

5,3

8,8

13,7

6,1

10,1

13,5

8,3

7,7

5,3

4.6

Ireland

Greece

France Croatia

Spain

Italy

Cyprus

Latvia Lithuania

Luxembourg

Hungary

Malta Netherlands

> Austria Poland

Portugal

Romania Slovenia

Slovakia

Finland

Sweden

Iceland

United Kingdom

8,4

29,6

24,6

10,1

17,8

13,7

15,7

9,9

8,6

6,2

7,4

5,7

7,6

5,3

8,7

13,9

6,1

10

13,4

8,4

7,2

5,3

4.6

8,3

29,8

24,6

17,3

13,1

15,8

9,4

8,4

6,2

7,5

5,7

7,6

5,3

8,5

14

6,1

10

13,3

8,5

7,8

5,4

4.6

10

8,2

29,8

24,5

16,8

13,1

16

9,4

8,3

6,3

7,6

5,6

7,5

5,2

8,4

6

14,1

10,2

13,1

8,6

7,7

5,3

4.6

10

8

29,7

24,4

16,5

13,2

16

9,4

8,3

6,2

7,3

5,5

7,4

5,2

8,3

13,4

10,4

13,1

8,7

7,4

5,3

4.6

6

9,9

8,2

29,5

24,3

9,9

13

16,1

8,2

6,3

7,1

5,5

7,5

5,6

8,2

13,2

10,5

13,1

8,8

7,5

5,4

4.6

6

16,1

8,3

28,2

24,2

9,9

15,7

12,8

16,2

7,8

6,3

7,2

5,4

7,3

5,8

8,2

12,4

6,2

10,6

13,1

8,9

7,7

4.5

:

8,4

24,2

15,3

13,1

16,3

7,9

6,2

5,3

7,2

5,6

8,1

12,9

5,9

10,6

13,1

9

.

7,5

4.5

10

8,4

:

:

:

:

:

:

ĿГ

Time period

All

Access administration interface

0				login	***		login regist
eurostat statisti	cal data			Legal	notice Cookies Contact	🕜 Help 🔞 S	earch English (en)
			All data 👻	Quick access to tree c	ategory		
🛚 🎳 Harmonised uner	mployment rate by se	ex (1) Code: UNE_RT_M\$TEI	LM020 last update: Aug 6, 2015		🖱 🖺 PRESE	<i>NTATION</i> SELE	CTED ITEMS (0)
data / Population and socia	l conditions / Labour m	arket / / Unemployment	- LFS adjusted series				
esentation: Sex [3]: Females	(F) Geopolitical entity (reporting) [38]: 4 values Ti	me period [12]: All values	+ J API M 🗊	Frequency (M) , Seasonal a	djustment (SA) , A	ge class (TOTAL)
opolitical entity (repGermany (un	til 1990 former territ	France	Italy	United Kingdom	View: 🔟 🗹 🏨	9	
ne period ~	×	~	~	~			
2015-07	1	: 10	:	: 🔺			
2015-06	4,4	9,9	13,1 12,8	1	FILTER	FORMAT	CUSTOMISE
2015-05 2015-04	4,4	9,9	12,5	5,4	Cyprus (C1)		
2015-04	4,4	9,9	13,2	5,3	 Latvia (LV) 		
2015-02	4,5	10	13,1	5,3	 Lithuania (LT) 		
2015-01	4,5	10	13,1	5,4	 Luxembourg (LU) 		
2014-12	4,5	10,1	13,7	5,3	 Hungary (HU) 		
2014-11	4,6	10,1	14,5	5,3			
2014-10	4,6	10,2	14,3	5,5	 Malta (MT) 		
2014-09	4,7	10,2	14	5,6	 Netherlands (NL) 		
2014-08	4,7	10,2	13,8	5,6	 Austria (AT) 		
					 Poland (PL) 		
					 Portugal (PT) 		
					 Romania (RO) 		
					 Slovenia (SI) 		
					 Slovakia (SK) 		
					 Finland (FI) 		
					 Sweden (SE) 		
					United Kingdom	(UK)	
					 Iceland (IS) 		
					 Norway (NO) 		
					 Turkey (TR) 		
					 United States (US) 		
					O Japan (JP)		
					Time period		
				×	All		
्				le le			

			All data			
🎒 Harmonised uner	nployment rate by s	ex (i) Code: UNE_RT_M\$TEI	LM020 last update: Aug 6, 2	015	D 🖺 <i>Presentation</i> se	LECTED ITEMS (0)
		narket / / Unemployment		Download content		
		(reporting) [38]: 4 values Ti	me period [12]: All values	+ 🕁 API 🕅 📑	Frequency (M) , Seasonal adjustment (SA)	, Age class (TOTAL)
olitical entity (repGermany (unt	il 1990 former territ	France	Italy	United Kingdom	View: 🎹 🗠 🏨 ♀	
period ~	1		1	: 🔺		
2015-06	4,4	10	13,1	:	FILTER FORMAT	CUSTOMISE
2015-05	4,4	9,9	12,8	1	Cyprus(Cr)	
2015-04	4,4	9,9	13	5,4	 Latvia (LV) 	
2015-03	4,4	9,9	13,2 13,1	5,3	 Lithuania (LT) 	
2015-02 2015-01	4,5	10	13,1 13,1	5,3	 Litriania (LT) Luxembourg (LU) 	
2013-01	4,5	10,1	13,7	5,3		
2014-11	4,6	10,1	14,5	5,3	Hungary (HU)	
2014-10	4,6	10,2	14,3	5,5	O Malta (MT)	
2014-09	4,7	10,2	14	5,6	 Netherlands (NL) 	
2014-08	4,7	10,2	13,8	5,6	 Austria (AT) 	
					 Poland (PL) 	
					 Portugal (PT) 	
					 Romania (RO) 	
					 Slovenia (SI) 	
					 Slovakia (SK) 	
					 Finland (FI) 	
					 Sweden (SE) 	
					United Kingdom (UK)	
					 Iceland (IS) 	
					Norway (NO) Turkey (TP)	
					• Turkey (TR)	
					O United States (US)	
					O Japan (JP)	
					■ Time period	
					All	

Download - Harmonised unemployment rate by sex

Full extraction	Current view extraction	Source data collection

Download XLS

Download HTML

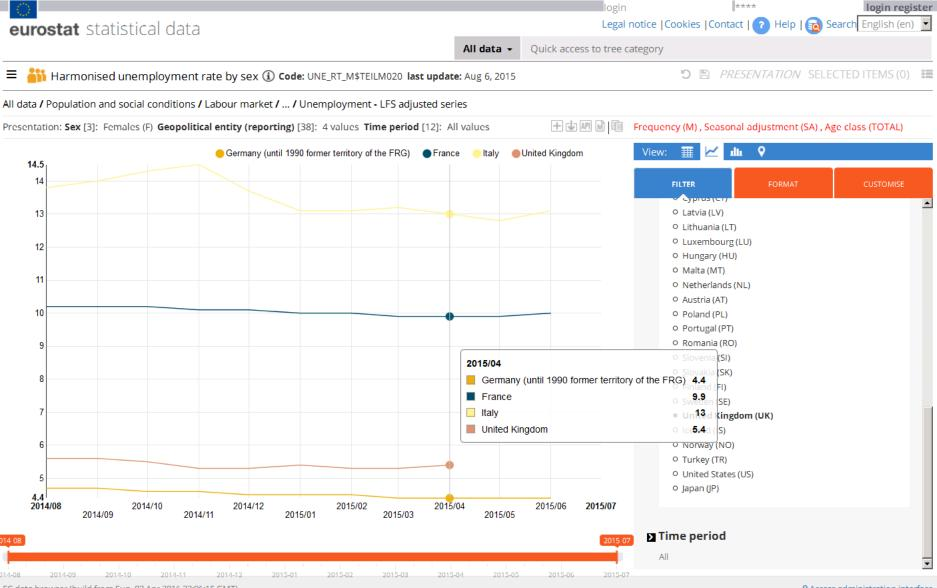
Preview

G

Harmonised unemployment rate by sex

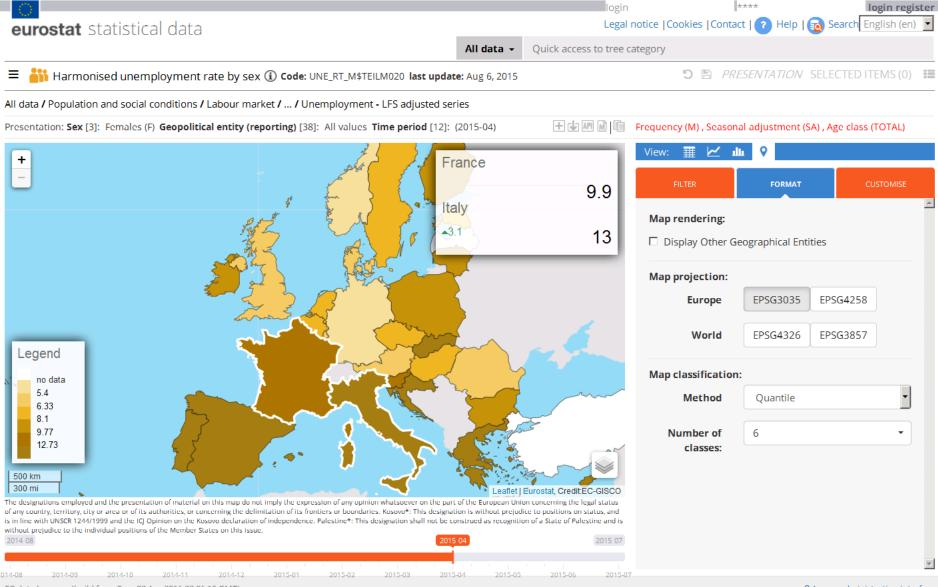
	Geopolitical entity (reporting)		
Time peri	odGermany (until 1990 former territory of the FR	G)Fran	celtalyUnited Kingdom
2014-08	4,7	10,2	13,8 5,6
2014-09	4,7	10,2	14 5,6
2014-10	4,6	10,2	14,3 5,5
2014-11	4,6	10,1	14,5 5,3
2014-12	4,5	10,1	13,7 5,3
2015-01	4,5	10	13,1 5,4
2015-02	4,5	10	13,1 5,3
2015-03	4,4	9,9	13,2 5,3
2015-04	4,4	9,9	13 5,4
2015-05	4,4	9,9	12,8 :
2015-06	4,4	10	13,1 :
2015-07	:	:	: :





EC data browser (build from Sun, 03 Apr 2016 22:06:15 GMT)

Access administration interface



EC data browser (build from Sun, 03 Apr 2016 22:06:15 GMT)

Access administration interface

			login	***	login register
	ECONOMIC AND FIN	IANCIAL AFFAIRS		Legal notice Cookies Contact Search	? Help English (en) ▼
European Commission	statistical data		Outidu contra to topo oto		
	ic and Financial Affairs > statistical data	All data 👻	Quick access to tree cate	gory	
European Commission 7 Econom	ic and Financial Analis / Statistical data				
■ ALL DATA WHAT'S	NEW			SELE	CTED ITEMS (0)
A Annual macro-e	economic database system	sort: category da	te		:= :::
B 1- POPULATION AN	ID EMPLOYMENT (19)	4.1 - DOMESTIC DEM	AND EXCLUDING CHAI	NGE IN INVENTORIES	
2 - CONSUMPTION	(0)	Domestic demand ex	cluding stocks at constant pr		
A ≥ 3 - CAPITAL FORMA	TION AND SAVING, TOTAL ECONOMY AND	Price deflator domes	tic demand excluding stock		
SECTORS (0)		Domestic demand ex	cluding stocks at current pric	es 🕂 🕁 🖓	M UUNF
4 - DOMESTIC AND	FINAL DEMAND (21)	4.2 - DOMESTIC DEM	AND INCLUDING CHAP	NGE IN INVENTORIES	
5 - NATIONAL INCO	0ME (0)	Domestic demand in	cluding stocks at constant pri		
5 6 - DOMESTIC PRO	DUCT (0)	Domestic demand in	cluding stocks at constant pri	ces ; Performance 🕂 🕁 🕅	м олито
7 - GROSS DOMEST COSTS (0)	IC PRODUCT (INCOME APPROACH), LABOUR	relative to the rest of weights	14 EU countries (EU-15 excl.	L): double export	
■ 8 - CAPITAL STOCK	(0)	Price deflator domes	tic demand including stocks	+ J API	M PUNT
9 - EXPORTS AND IN ACCOUNTS (0)	MPORTS OF GOODS AND SERVICES, NATIONAL	Domestic demand in 4.3 - FINAL DEMAND	cluding stocks at current pric	es 🕂 🖬 🖓 🖓 Pl	M UUNT
10 - BALANCES WITH	THE REST OF THE WORLD, NATIONAL	Final demand at cons	tant prices		Μουπ
ACCOUNTS (0)		Price deflator final de			
11 - FOREIGN TRAD	DE (0)	AFinal demand at cur	rent prices		Μ υυττ
12 - NATIONAL ACC	OUNTS BY BRANCH OF ACTIVITY (0)	4.4 - CONTRIBUTION	S TO THE CHANGE OF	THE FINAL DEMAND DEFLATO	R
13 - MONETARY VA	RIABLES (0)	Contribution to the c	hange of the final demand de	flator of import prices 🕀 🕁 🌆	М урито
■ 14 - CORPORATION	IS (S11 + S12) (0)		hange of the final demand de		M YPUT1
■ 15 - HOUSEHOLDS	AND NPISH (S14 + S15) (0)		fective exchange rates		
▶ 16 - GENERAL GOVI	ERNMENT (S13) (0)	Contribution to the c	hange of the final demand de	flator of nominal 🕂 🕁 🎮	M YPUT2
	ISTMENT OF PUBLIC FINANCE VARIABLES (0)	effective exchange ra	tes		
18 - GROSS PUBLIC		Contribution to the c	hange of the final demand de	flator of relative unit 🕂 🕁 🕅	M YPUT3
		labour costs in nation	nal currency		
		Contribution to the c	hange of the final demand de	flator of real effective 🕀 🕁 🕅	М үрита
			hange of the final demand de	flator of domestic 🛨 🕁 🕅 🛛	

login **** login register Legal notice |Cookies |Contact |Search | ? Help | English (en) -

ECONOMIC AND FINANCIAL AFFAIRS

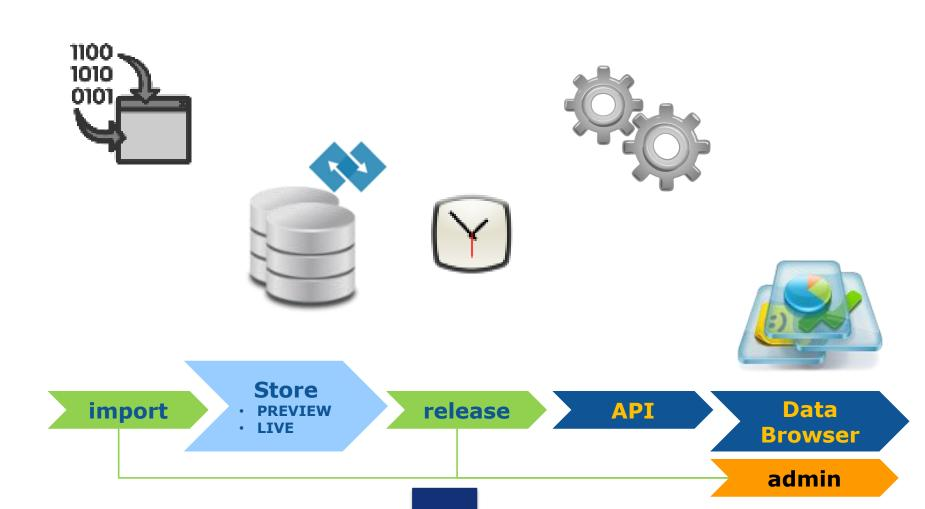
European Commission	statistical data	All data - Quick access to tree category		
uropean Commission > Econom	ic and Financial Affairs > statistical data			
ALL DATA WHAT'S	NEW		SELECTE	D ITEMS (0)
4 Business and co	onsumer surveys	sort: category date		iz i
G Consumer surveys (se	ource: DG ECFIN) (2)	Consumer surveys (source: DG ECFIN)		
	ource: DG ECFIN) (10)	Consumers - monthly data	+ 🕁 API 🕅	EI_BSCO_M
Business surveys -	NACE Rev. 1.1	Consumers - quarterly data	+ 🕁 API 🕅	EI_BSCO_Q
Business surveys -		Business surveys - NACE Rev. 2		
Business surveys -		Construction - monthly data		EI_BSBU_M_R2
business surveys		Construction - quarterly data	+ J API M	EI_BSBU_Q_R2
		Euro-zone Business Climate Indicator - monthly data	+ 🕁 API 🕅	EI_BSCI_M_R2
		Financial services - monthly data	+ J API M	EI_BSFS_M
		Financial services - quarterly data	+ J API M	EI_BSFS_Q
		Industry - monthly data	+ 🕁 API 🕅	EI_BSIN_M_R2
		Industry - quarterly data	+ J API M	EI_BSIN_Q_R2
		Retail sale - monthly data	+ J API M	EI_BSRT_M_R2
-		Services - monthly data	+ J API M	EI_BSSE_M_R2
		Sentiment indicators - monthly data	+ J API M	EI_BSSI_M_R2

	login	****	login register
	Legal notice	Cookies Contact Search ? He	elp English (en) 🔻
TAXATION AND CUST	OMSUNION		
European statistical data	All data - Quick access to tree category		
European Commission > Taxation and Customs Union > statistical data			
ALL DATA WHAT'S NEW AT A GLANCE			
ALL DATA WHATSNEW AT A GLANCE		SELECTE	D ITEMS (0)
E Effective Tax Rates	sort: category date		:= :::
Domestic results 1 annex_c	Domestic results		
E ◆ Cross-borders results 36 annex_d	Domestic results		DOMESTIC-FULL
Country results 35 annex_d.country	Cross-borders results		DOMESTIC-FOLL
• Tax regimes for SME and partnerships 1 annex_e	Cross-border results - All countries	+ J API M	CROSSBORDER-FULL
	—		CROSSBORDER-FOLL
	Country results		
	Cross-border results - Austria		CROSSBORDER-AT
	Cross-border results - Belgium		CROSSBORDER-BE
	Cross-border results - Bulgaria		CROSSBORDER-BG
	Cross-border results - Canada		CROSSBORDER-CA
	Cross-border results - Switzerland		CROSSBORDER-CH
	Cross-border results - Cyprus		CROSSBORDER-CY
	Cross-border results - Czech Republic		CROSSBORDER-CZ CROSSBORDER-DE
	Cross-border results - Germany Cross-border results - Denmark		CROSSBORDER-DE
	Cross-border results - Estonia		CROSSBORDER-EE
	Cross-border results - Greece		CROSSBORDER-EL
	Cross-border results - Spain		CROSSBORDER-ES
	Cross-border results - Finland		CROSSBORDER-FI
	Cross-border results - France		CROSSBORDER-FR
	Cross-border results - Crotia	+ J API M	CROSSBORDER-HR
	Cross-border results - Hungary		CROSSBORDER-HU
	Cross-border results - Ireland		CROSSBORDER-IE
	Cross-border results - Italy	+ JAPI M	CROSSBORDER-IT
	Cross-border results - Japan	+ J API M	CROSSBORDER-JP
	Cross-border results - Lithuania	+ J API M	CROSSBORDER-LT
	Cross-border results - Luxembourg	+ JAPI M	CROSSBORDER-LU

*



Reusable solution for the dissemination of statistics





Admin

Data collections, predefined extractions & presentations

Navigation

Release



All data - Quick access to tree category



✿ ALL DATA WHAT'S NEW

European Commission > REDISSTAT demo > statistical data

Administration interface

Statistical content management

Alpha current implementation details on the statistical content

Currently, the solution is **focusing on the creation** of content against the data storage and the separation between **PREVIEW** and **LIVE** data access with a data release mechanism. It does not includes a complete validation of content after structural modification and necessary automated changes. To test different combination it is recommended to create several element with different IDs, and when necessary, start anew by deleting the Data Collection.

Actions

- Manage data collections (define new collection, update data for existing one)
- Manage predefined extractions
- Manage codelists
- Manage concept schemes

Release management (preview to live)



- Release Perform a release by transitioning all content (statistical and navigation) to be publicly available
- Refresh navigation cache alpha-only the solution keeps in-memory copy of navigation information, in case you do not see your changes in preview/live please execute this task

Audit

Upload audit

Navigation content management

Alpha current implementation details on the navigation content

The navigation content is still stored on the file system for Alpha and therefore not accessible as SDMX artefacts through the API endpoints.

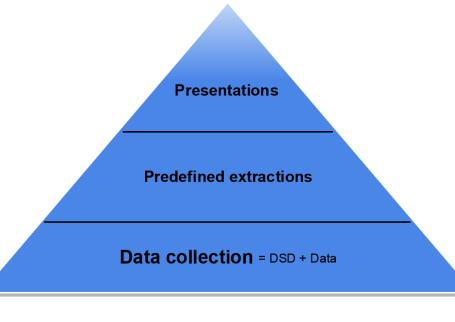
Actions

- Manage themes and subcategories structure (SDMX CategoryScheme)
- Manage tree positions in table view (SDMX Categorisations)
- Manage tree positions in tree view (SDMX categorisations)



Admin

Data collections, predefined extractions & presentations





♠ ALL DATA WHAT'S NEW

Manage Data Collections

Upload a new Data Structure Definition package

Browse No file selected.	(
This is the first step for creating a new Data Collection. If you need help in preparing the DSD package, please refer to the online help.	

Warning about replacing an existing Data collection

In order to upload a DSD with the same ID (code) as an existing one you should first delete the existing. Be cautious when selecting the file to upload.

Afterwards your newly create data collection will be present in the listing below where you can execute additional tasks:

- Update its description
- Upload data

Data Collection listing

	Items per page: 1
type here to filter the list	

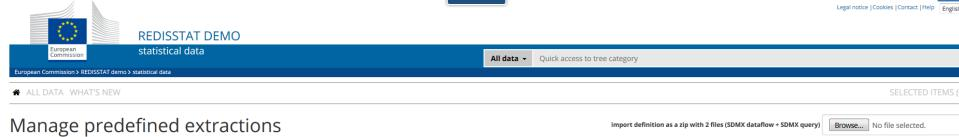
Code 1	Title	Last update information	Actions
BCS 🔳	MISSING_CONTENT	DSD : 2016.10.24 17:44 Data : no data	🖢 🗾 🗙 🏵 Upload sdmx (or csv) data set
BD_ESIZE_R3	MISSING_CONTENT	DSD : 2016.10.25 14:11 Data : no data	🖢 🖍 🗙 🏵 Upload sdmx (or csv) data set
BOP FOI STR	bop	DSD : 2016.10.25 16:11 Data : 2016.10.25 16:11	🔄 🗾 🗙 🟵 Upload sdmx (or csv) data set
DEMO_GIND I	MISSING_CONTENT ubrowser/	DSD : 2016.10.25 16:44	🔄 🗾 🗙 🟵 Upload sdmx (or csv) data set

Properties of data collection : BOP_FDI_STR - bop



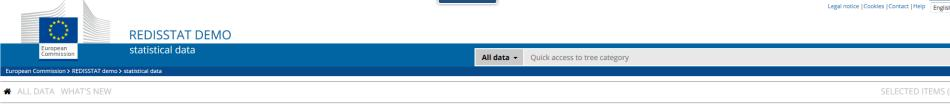
e overview Data series overview

Dimensions			Position list		Code list
Frequency 1/9		Filter			
Balance of payments i	indicator (1/21)	↓ ² Code	Label		
missing_name for cod	delist CL_GEO in en 42/3694	CA1	Credits by geographical zone (cre	dits as % of partner World credits	5)
Time period 20/20		CMLD	Exports (in 1 000 million ECU/EUF)	
		COVR	Cover rates (in %)		
		DA1	Debits by geographical zone (deb	its as % of partner World debits)	
		DMLD	Imports (in 1 000 million ECU/EU	()	
		EMP	Number of persons employed		
		ENT	Number of enterprises		
		FGDP	GDP (flows in % of GDP)		
		FLOWS	Direct investment flows - Million	CU/EUR	
		GIT	Gross investments in tangible go	ods - Million ECU/EUR	
		INCOME	Direct investment income - Millio	n ECU/EUR	
		NGDP	Net balance at current prices (in	6 of GDP)	
		NMLD	Net balance (in 1 000 million ECU	(EUR)	
		PEC	Personnel costs - Million ECU/EU	2	
		SGDP	GDP (stocks in % of GDP)		
					Can
ZE_R3 🔳	MISSING_CONTENT		DSD : 20	6.10.25 14:11	🔄 🖍 🗙 🖲 Upload sdmx (or csv) data set
			Data : no	data	
DI_STR 🔳	bop		DSD : 20	6.10.25 16:11	🔄 🗾 🗙 🖲 Upload sdmx (or csv) data set
			Data : 20	16.10.25 16:11	
_GIND 🔳	MISSING_CONTENT		DSD : 20	6.10.25 16:44	🔄 🗾 🗙 🖲 Upload sdmx (or csv) data set
jate.test.ec.europa.eu/estat/redi	isstat-demo/databrowser/		Data • 20	16 10 25 16:44	



0					
↦1. Select a data collection	BOP_FDI_STR bop			•	
Lagrand 2. Create Or view/edit one ⇒	BOP_FDI_STR\$bip: bip			•	
Data collection summary	Extraction	Presentations	Show © C	odes 🔘 Labels	Codes and
Information Structure					
Data cube estimated size : 840 cells					
Dimensions	Available values				
FREQ: Frequency (1)	A: Annual				
INDIC_BP: Balance of payments indicator (1)	TIFDI: Market integration - Foreign Direct Investment intensity - Average value of inward	and outward Foreign Direct Investment flows divided by GDP, multiplied by 100			
GEO: missing name for codelist CL_GEO in en (42)	EU28: European Union (28 countries) EU27: European Union (27 countries) EU15: E	uropean Union (15 countries) 🛛 EA17: Euro area (17 countries) 🗍 EA12: Euro area (12 countries)	EA11: Euro area (1	countries) BE: F	Belgium
	BG: Bulgaria CZ: Czech Republic DK: Denmark DE: Germany (until 1990 former te	rritory of the FRG) EE: Estonia IE: Ireland EL: Greece ES: Spain FR: France HR: Croatia	IT: Italy CY: Cyp	rus LV: Latvia I	T: Lithuania
	LU: Luxembourg HU: Hungary MT: Malta NL: Netherlands AT: Austria PL: Pola	nd PT: Portugal RO: Romania SI: Slovenia SK: Slovakia FI: Finland SE: Sweden UK:	United Kingdom		
	BLEU: Belgo-Luxembourg Economic Union I IS: Iceland NO: Norway CH: Switzerland	d ME: Montenegro TR: Turkey US: United States JP: Japan			
TIME_PERIOD: Time period (20)	[1993][1994][1995][1996][1997][1998][1999][2000][2001][2002][2003]] 200	4 2005 2006 2007 2008 2009 2010 2011 2012			

https://webgate.test.ec.europa.eu/estat/redisstat-demo/databrowser/



Manage predefined extractions

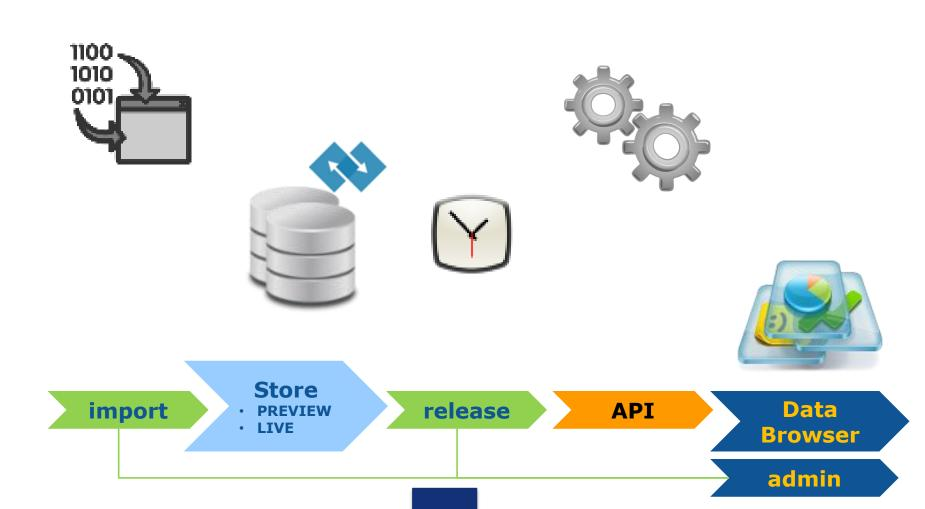
import definition as a zip with 2 files (SDMX dataflow + SDMX query)

Browse... No file selected.

↦ 1. Select a data collection			BOP_FDI_STR	bop					•	
→ 2. Create or view/edit one ⇒			BOP_FDI_STR\$bip: bip						•	
	Data collection summary		Extraction			Presentations	Show	Codes	C Labels	Codes and
1 - Presentation:	+ Add								8	Save all present
Information Layout - common Layout - charts Layout - maps Pre-selection				De	lete presenta					
	First view	view.table								
	Globals	ti Row	Time period Add a breakdown missing_name for codelist CL_GEO in en Add a breakdown		•					
		Highlight mode								



Reusable solution for the dissemination of statistics





Application Programmatic Interface API (automated data access)

API - GET

Data and structural metadata Navigation tree ... in full (bulk) or fine grained (query)

Services – CONVERT, RELEASE, CACHE




AP all_dataflows_sdmx21 https://webgate.acceptance.ec.europa.eu/ecfin/redisstat/databrowser-api/1.0/extraction XML <soapenv:Envelope xmlns:soapenv="http://schemas.xmlsoap.org/soap/envelope/" xmlns:ext="http://estat.e <soapenv:Header/> Raw -< 308 Drd 🙆 C:\Users\vandmar\Desktop.. C:\Users\vandmar\Desktop\demo\All_dataflows_sdmx2.1 queryAttachment- LIVE.xml Ξ F <?xml version="1.0" encoding="UTF-8"?> - <m:Structure xmlns:m="http://www.sdmx.org/resources/sdmxml/schemas/v2_1/message"> - <m:Header xmlns:m="http://www.sdmx.org/resources/sdmxml/schemas/v2_1/message"> <m:ID xmlns:m="http://www.sdmx.org/resources/sdmxml/schemas/v2 1/message">DF1476882408</m:ID> <m:Test xmlns:m="http://www.sdmx.org/resources/sdmxml/schemas/v2_1/message">false</m:Test> <m:Prepared xmlns:m="http://www.sdmx.org/resources/sdmxml/schemas/v2_1/message">2016-10-19T15:06:48+02:00</m:Prepared> <m:Sender xmlns:m="http://www.sdmx.org/resources/sdmxml/schemas/v2_1/message" id="ESTAT"/> </m:Header> <m:Structures xmlns:m="http://www.sdmx.org/resources/sdmxml/schemas/v2_1/message"> - <s:Dataflows xmlns:s="http://www.sdmx.org/resources/sdmxml/schemas/v2_1/structure"> + <str:Dataflow id="AM TESTSUPERNEW" version="1.0" agencyID="ECFIN" urn="urn:sdmx:org.sdmx.infomodel.datastructure.Dataflow=ECFIN: xmlns:str="http://www.sdmx.org/resources/sdmxml/schemas/v2 1/structure"> </sc + <str:Dataflow id="AM_TESTSUPERNEW\$PDE" version="1.0" agencyID="ECFIN" urn="urn:sdmx:org.sdmx.infomodel.datastructure.Dataflow=E </soape xmlns:str="http://www.sdmx.org/resources/sdmxml/schemas/v2_1/structure"> + <str:Dataflow id="AM_TESTSUPERNEW\$PDE2" version="1.0" agencyID="ECFIN" urn="urn:sdmx:org.sdmx.infomodel.datastructure.Dataflow= xmlns:str="http://www.sdmx.org/resources/sdmxml/schemas/v2_1/structure"> + <str:Dataflow id="KA_AMECO_BIS" version="1.0" agencyID="ECFIN" urn="urn:sdmx:org.sdmx.infomodel.datastructure.Dataflow=ECFIN:KA_A xmlns:str="http://www.sdmx.org/resources/sdmxml/schemas/v2_1/structure"> - <str:Dataflow id="KA_AMECO_BIS\$AMECO_Default" version="1.0" agencyID="ECFIN" urn="urn:sdmx:org.sdmx.infomodel.datastructure.Data</p> xmlns:str="http://www.sdmx.org/resources/sdmxml/schemas/v2_1/structure"> - <com:Annotations xmlns:com="http://www.sdmx.org/resources/sdmxml/schemas/v2_1/common"> <com:Annotation> <com:AnnotationTitle>EXTRACTION</com:AnnotationTitle> <com:AnnotationType>DISSEMINATION_OBJECT_TYPE</com:AnnotationType> </com:Annotation> <com:Annotation> <com:AnnotationTitle>KA_AMECO_BIS</com:AnnotationTitle> <com:AnnotationType>DISSEMINATION PARENT ID</com:AnnotationType> </com:Annotation> <com:Annotation> <com:AnnotationTitle>{"cube":[{"code":"GEO","values":[]},{"code":"CONCEPT","values":[]},{"code":"TRANSFORMATION","values":[]} {"code":"REFERENCE","values":[]},{"code":"DL","values":[]}],"timeFilter":{"code":"TIME_PERIOD","values":[],"mode":"/ <com:AnnotationType>INTERNAL_QUERY</com:AnnotationType> </com:Annotation> <com:Annotation> <com:AnnotationTitle>Explanatory texts (metadata)</com:AnnotationTitle> <com:AnnotationType>ESMS_HTML_CHILD</com:AnnotationType> <com:AnnotationURL/> </com:Annotation> <com:Annotation> <com:AnnotationTitle>false</com:AnnotationTitle> <com:AnnotationType>ESMS_HTML_OVERRIDE</com:AnnotationType> </com:Annotation> </com:Annotations>



Deliverable	Purpose
Admin interface	 Load and manage <u>Data Structure Definition</u> (DSD) defining a data collection Statistical data that is part of a data collection to be disseminated Navigation management Release management, i.e. make data publicly available (manual actions)
Data storage	 Dissemination Preview (i.e. containing data for final validation before public data release) Dissemination Live (i.e. containing publicly available data)
API i.e. web services	 Machine-to-machine automated data consumption in multiple formats
Web based data browser (EN), i.e. interface for the access to the data and metadata,	 Consultation of data and metadata,
Documentation	 Architecture documentation Functional specification Online help content (in EN)











Thank you

Contact *ESTAT.B3 - Marc Vanderperren* <u>*Marc.vanderperren@ec.europa.eu*</u> *Tel: 00352 4301 30697*