Smart Water Solutions

Examples of innovative, low-cost technologies for wells, pumps, storage, irrigation and water treatment



The first edition of this booklet was drafted as a contribution to the Third World Water Forum in Kyoto in March 2003 in a collaborative action of Netherlands Water Partnership, Partners for Water, PRACTICA, IRC, SIMAVI and AGROMISA.

This second edition was financially supported by Partners for Water, NCDO, Aqua for All and PRACTICA Foundation.

© 2004 by NWP. All rights reserved. Reproduction permitted for non-commercial use.

Collaboration

Since the World Water Forum 2003 in Kyoto the interest in small-scale low-cost water technologies has increased and now this second revised version is being published in various languages (English, Spanish, French and Portuguese). The publication is a collaborative effort by eight organisations:

Netherlands Water Partnership

NWP, the Netherlands Water Partnership, is an independent organisation formed by government bodies, NGOs, knowledge institutes and businesses involved in the water sector.

The main aim of the NWP is to harmonise initiatives of the Dutch water sector and worldwide promotion of Dutch water expertise. <u>www.nwp.nl</u>

PRACTICA

The **PRACTICA Foundation** facilitates the exchange of knowledge on, and the development of, innovative and low-cost water technologies. <u>www.practicafoundation.nl</u>



IRC International Water and Sanitation Centre provides news, advice, research and training on pro-poor sustainable water supply, sanitation and hygiene behaviour in developing countries. <u>www.irc.nl</u>



SIMAVI funds healthcare initiatives in developing countries with a focus on water and sanitation activities. <u>www.simavi.org</u>



AGROMISA provides information and publications on small-scale and sustainable agriculture in the tropics. <u>www.agromisa.org</u>



NCDO is an independent Dutch organisation working to increase public support for international cooperation and the achievement of the Millennium Development Goals. <u>www.ncdo.nl</u>



AGUA FOR ALL (A4A) foundation supports water and sanitation projects for the poor with funds and knowledge from the Dutch public water sector. www.aquaforall.nl

PARTNERS for WATER is a joint effort of five Dutch ministries to increase the effect of Dutch expertise in sustainable integrated water resources management internationally. www.partnersvoorwater.nl

Table of Contents

Why this publication	5	
For water supply and poverty alleviation,		
technology can make a difference	6	
Wells		
Baptist / Emas well drilling	9	
Rota-sludge well drilling	11	
Stone-hammer well drilling	13	
Bamboo screens	15	
Pumps		
Treadle pumps	17	
Rope pumps	19	
PVC deep well pumps	21	
Fuel efficient motor pumps	23	
Motorised deep well pumps	25	
Horse and wind powered pumps	27	
Storage		
Underground tanks	29	
Austra-Nica wire-cement tanks	31	
Plastic lined tanks	33	
Irrigation		
Lay-flat hose	35	
Spray-head	37	
Pepsi drip / Easy drip	39	
Nica drip	41	
Treatment		
SODIS (Solar Désinfection)	43	
CSP (Ceramic Silver Pot) filter	45	
Safe Water Systems	47	

1 STATE

 \overline{D}

Postscript / Call for information

Why this publication?

In the "Millennium Declaration" the General Assembly of the United Nations agreed to halve the number of people without sustainable access to drinking water and reduce poverty by 50% by the year 2015. The main stakeholders in this process, both the people and their leaders, are aware of the large gap between what should be done and what can be done.

This booklet tries to bridge that gap by showing politicians, managers, health officials and others that implementing low-cost technologies on a big scale can be a cost-effective alternative to costly major water infrastructure projects with their complicated management problems. It illustrates a selection of innovative water technologies, like the use of sunlight to "purify" water, or ceramic water filters for domestic use that can provide clean and bacteria-free water at a cost of around US\$ 3 per family per year.

Water is also essential for economic development. Recent studies indicate that poor rural families can double their income if they have access to their own water well, while low-cost irrigation technologies can triple annual profits. An example is a treadle irrigation pump that costs US\$ 20 in Bangladesh but generates over US\$ 100 per year net income. It now is used by over one million families in Asia and Africa.

During the past ten years, many new technologies have been developed and existing techniques have been improved. The selection of technologies in this booklet is by no means complete but it may become a source of inspiration. Sharing this information can bring "Water for all" closer to reality!



"Whenever in doubt apply the following test: Recall the face of the poorest and the weakest man whom you may have seen and ask yourself if the step you contemplate is going to be of any use to him. Will he gain anything by it? Will it restore him to a control over his own life and destiny? In other words, will it lead to self-reliance for the hungry?" Advice to policy makers by Mahatma Gandhi (1869-1948).

For water supply and poverty alleviation, technology can make a difference

One of the obstacles to reach the millennium development goals for water supply and poverty reduction lies in the wrong technology choice, i.e. in the application of technologies unfit for the purpose. Some basic considerations are:

- Large-scale piped water systems, central water treatment systems, dams, irrigation systems, often have severe management problems.
- Low-cost options applied on a big scale face less problems, as operation and maintenance is the responsibility of the users. (New low-cost technologies are different from most so called "Appropriate Technologies", which often failed in the past.)
- Productive use of water at family level can play an important role in reducing poverty and deserves more attention.
- To produce, deliver and maintain sustainable systems for water supply, involvement of the local private sector is crucial.

Reducing maintenance problems of hand pumps

The VLOM approach (Village Level Operation and Maintenance) reduced maintenance problems with hand pumps for rural water supply, but many of the hand pumps in Africa still remain out of order. Among other reasons, this is due to the high cost of (imported) spare parts and limited local expertise. Experiences in Latin America and Africa indicate that many of the maintenance problems can be solved by using different technologies.

The rope pump case

In Nicaragua 50,000 rope pumps have been installed since 1990. The shift from imported piston pumps to locally produced rope pumps has increased rural water supply coverage in Nicaragua by 23% over the last 10 years, three times faster than in other countries in Latin America. Breakdowns have decreased as users can do maintenance and repair themselves; over 90% of the rope pumps remain in operation on both communal and domestic wells.

Reducing cost of wells

Water wells can be constructed by hand digging, hand drilling or motor drilling. Manual drilling of a tube well is cheaper and safer than making a bigger hole by hand, but using augers or bailer systems has been limited to soft soil formations. New developments are the Rota-sludge and the Stone-hammer methods, which penetrate in medium/-hard soil formations. In Tanzania, 25 m- deep 4-inch wells are drilled in 2-3 days with the Rota-sludge method at a cost of around US\$ 250.

Reducing cost of water treatment at household level

New options to treat water at the household level include solar disinfection, flocculants and CS (Ceramic Silver) filters. CS filters have ceramic filter elements of

different shapes (candle, disc, pot) treated with colloidal silver. Changing from candle to pot-shaped filter elements in Nicaragua resulted in fewer problems in production and maintenance. Some 55,000 filters of this type are currently in use, in Nicaragua, Cambodia and Ghana. The cost of safe drinking water with this option is between US\$ 0.5 and 1 per person per year. Profit-based local production and sales guarantee sustainability.

Water to alleviate poverty

Low-cost well drilling and pumps can reduce the cost of communal systems and also make water systems affordable at <u>household level</u>. In the past there were hardly any deep-well pump options that were affordable for poorer families. Now there is a range of pumps from US\$ 10 – 180 for wells of 10 to 90 m deep.

Moneymaker

In East Africa a <u>treadle pump</u> model for small-scale irrigation is called "Moneymaker". It costs US\$ 60 and generates US\$ 200-500 per year net income. Around 35,000 families are using this pump at present.

Efficiency of investments in water technology

Investments in development, training and marketing of the "right" low-cost technologies, can be highly cost-effective. Some examples:

Product	Input, US\$	Output/Year US\$	
Treadle pumps Bangladesh 1 million installed	7 million	100 million	*
Rope pumps Nicaragua	1 million	10 million	
50,000 installed Fuel-efficient pumps India	0.1 million	1.25 million	sales
Around 3,000 in use			
Latrines Bangladesh	10 million	8 million *	savings in health
6000 private workshops produce over	er 1 million per year	:	

"Poverty alleviation as a business" www.intercoop.ch/sed/product/heierli/main.html

Private sector development for sustainable poverty alleviation

Successes described in this booklet have in common that the technologies are produced and sold by the private sector using local skills and materials. Development aid triggered this, by assisting in product development and promotion. Local workshops and suppliers were stimulated, jobs created and sustainability secured. Concluding it can be stated that the right technology choice, and the involvement of the local private sector is essential to reach the Millenium goals for water supply and poverty alleviation.

Wells

1.11

Baptist/EMAS well drilling

In Santa Cruz, Bolivia, poor rural families want their own well and are willing to pay for it. The organisation that trains people to drill low cost wells cannot cope with the demand.

Traditional wells are big and dug by hand. To reduce cost, smaller wells (boreholes) can be constructed using manual drilling techniques like augers, bailers or other techniques. For instance, millions of US\$ 10 boreholes for irrigation have been made in India with the hand-sludge method. In sandy soils wells can be made with augers.

In Bolivia both the Baptist and EMAS drilling methods are used. In Santa Cruz, families that want a well, form a "water club" and take turns to assist the welldriller. In this way, it takes 2-5 days to drill a well and install a pump. Families pay for their own water systems; demand for the Baptist wells is still growing.

With the Baptist drilling technique, clay and sand layers can be penetrated to depths of 50 m or more. With the EMAS method, wells of 90 m deep have been formed.

Information: Indian hand sludge: EMAS: Baptist:	www.hrwallingford.co.uk www.emas-international.de www.geocities.com/hzoclubs
Numbers: Cost of wells: Cost of introduction:	20,000 in Bolivia, 5,000 in Nicaragua, Honduras and other countries. US\$ 40* for 20 m deep well, incl. casing. Variable, US\$ 2,000-5,000 per project, including hands- on training, drawings and drill set.

* Cost of BAPTIST wells in Bolivia.

Santa Cruz, Bolivia. Drilling of a 30 m deep well in 3 days, using the Baptist method.

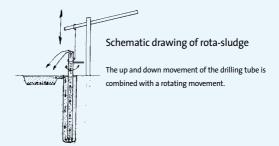


Rota-sludge well drilling

"Last year, digging a well by hand in this hard soil took 20 days. With the Rota-sludge we made a well in just 3 days".

Andres Meza, well driller in Nicaragua

The Rota-sludge method is an adaptation of the Indian hand sludge method. The hardened drill bit is turned 90 degrees during drilling thus chiselling the bottom of the hole. This technology can be used to drill 2-5 inch wells in layers with sand, clay, gravel, tuff stone or weathered rock.



Information: <u>www.practicafoundation.nl</u> www.htnweb.com (general information on well drilling)

Cost of wells: (20 m)	US\$ 30 India.
	US\$ 80 - 200 Nicaragua.
Cost of introduction:	Variable US\$ 5,000 - 20,000 per project, including hands-on training, drill set and drilling of test wells.

Drilling a 20 m deep well in Chinandega, Nicaragua, with the Rota-sludge method.

Insert: Rota-sludge drilling head.



Stone-hammer well drilling

"The Stonehammer is slow but does not give us the headache of the cost and maintenance of motorized drilling rigs".

A. Fajardo, Director of the Nicaraguan NGO Cesade

The previous drilling methods are not suitable for medium -hard soil formations, so ongoing development led to the Stone-hammer. This method consists of a heavy hammer hitting directly on a hollow drill head. Although it does not penetrate very hard stone such as basalt, it is a tougher option than the Rota-sludge method. This technology is being refined further in India and Nicaragua.

The Stone-hammer method recently won a competition for innovative irrigation technologies organized by the World Bank, Winrock and IDE (International Development Enterprises).





Information: www.worldbank.org www.practicafoundation.nl

Capacity: Cost: Cost of introduction:	2-5 inch wells to 40 m. 20-60% less than hand dug wells. Variable US\$ 15,000 - 30,000 per project, including: production drill set, drawings, hands-on training, first wells.
	wells.

The Stone-hammer in India, drilling a 20 m deep well in a stony layer. Insert: Stones lifted with a stone-hammer.

14 Wells



"The fuel consumption of irrigation pumps was decreased by 40% through the use of improved bamboo screens".

F. v. Steenbergen, Arcadis / Euroconsult

Small-scale irrigation in India usually involves the use of diesel or electric-powered suction pumps, drawing water from water tables down to 7 m deep. The India-North Bengal Terai Development Project carried out pump energy analysis, which showed that tube well screens excessively restricted water flow, resulting in low overall pumping efficiency. Improving these screens resulted in a reduction of fuel consumption of over 40%. Since publication of this innovation, thousands of wells have been fitted with the new screens, with benefits for the profitability of farming and for reducing CO2 emissions.

Information: www.practicafoundation. www.teriin.org	<u>nl</u> In 2002, TERI published a book on the subject, entitled "Technology innovation and promotion in practice: pumps, channels and wells".
Numbers: Yield: Initial cost: Application:	3,000 in India. 15 Litres/sec (3 inch well, length of screen 4 m). New screen is 20% of the cost of conventional model. Mainly irrigation.



Low-cost bamboo screens that improve pumping efficiency. Insert: 4-m-long bamboo screen.



One million treadle pumps generate US\$ 100 million per year.

The treadle pump for irrigation was developed in the late 1970's in Bangladesh. After wide-scale promotion by IDE they are now being produced in 300 local workshops and used by more than one million poor rural families that otherwise could not have afforded an irrigation pump. With this technology, many families have increased their income. Some farmers who started with this pedal pump have now bought a motorized pump.

The treadle pump is cost effective; it cost US\$ 20 in Bangladesh and generates US\$ 100 or more per year. Together, these pumps add over US\$ 100 million every year to the GNP of Bangladesh. Production and sales are now sustainable without any external aid.

The treadle pump is also successful in Africa where it is being promoted and installed by organisations like Approtec and Enterprise Works. A "pressure" model of the treadle pump, the so-called Moneymaker, is now widely used for small-scale "spray" irrigation.

Information: Asia Africa East Africa East and West Africa	www.ideorg.org www.fao.org/iptrid www.approtec.org www.enterpriseworks.org
Numbers: Yield: Initial cost:	1.3 million Asia, 35,000 East Africa. 100 litres/min (from 4 m deep). US\$ 20 in Bangladesh. US\$ 50 – 80 in Africa.
Cost of introduction:	Variable. US\$ 20,000 per project, including training, engineering and first production.
Application:	Mainly irrigation from wells 1-7 m deep.

The bamboo version of the treadle pump used in Bangladesh. Insert: The "Moneymaker" used for vegetable irrigation generating US\$ 200 – 500 additional income per year.



Rope pumps

After shifting from piston pumps to rope pumps, rural water supply coverage in Nicaragua increased by 23% in the past ten years, three times faster than in other countries

For wells down to 35 m (or deeper if a double crank is used), a rope pump is an alternative to piston pumps. Evaluations indicate that rope pumps on **Rotating movement** communal wells are being maintained by the users. If introduced (constant force 5-10 Kg.m) properly, over 90% remain operational, even after many years of service. Because of its low cost, the pump is also popular for domestic use. A recent survey among 5,025 rural families in Nicaragua indicates that a rope pump can have considerable impact on income, Schematic even if used only for domestic purposes. Families with a pump drawing of a rope pump earned US\$ 220 per year more than families without a pump. In Nicaragua the pumps are now being produced commercially by over 20 workshops.

Different models of "rope pumps" were introduced in Africa. This introduction was not always successful and in some cases over 80% of the pumps do not work! However, with the right models and user involvement, over 90 % of the pumps remain in operation in Africa too,

as the Victoria model in Ghana and the Elephant model in Zimbabwe have proved.

Information: Evaluations Africa General	www.irc.nl www.pumpaid.org www.ropepump.com, www.ropepumps.org
Numbers: Yield: Range of depth: Application: Initial cost: Cost of introduction:	50,000 in Nicaragua, 20,000 in Mexico, Guatemala, Honduras, Ghana, Zimbabwe. 40 litres/min from 10 m. 1-35 m (60 m with 2 cranks). Communal wells, households, irrigation. US\$ 20 – 90 depending on model. US\$ 10,000 - 20,000 per project, including 20 pumps, engineering and hands-on training. US\$ 60,000 - 100,000 per project, including 1,000 pumps, production workshop and hands-on training.

Rope pump (Victory model) on a hand-dug of 20 m deep well, made in a local workshop in northern Ghana.

Insert: Rope pump (Model AB for boreholes) Minimum boreholediameter 2".

Continous water

PVC pump tubes

Low pressure in

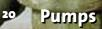
Few, non-corrosive pump parts

(PE pistons, rope, con rete guide block)

(5-10 Kg)

all parts (o, Kg/cm)

flow (1-2 m/s)





"A complete domestic water system costs US\$ 90, including a 15 m deep well, a PVC pump and a water tank in the kitchen".

Wolfgang Buchner: Escuela Movil Agua y Sanamiento, Bolivia

Most direct action pumps such as the Blair pump are not fit to pump water higher than a few meters above ground level. New models such as the EMAS pump can pump up water to tanks as high as 30 m. These pumps are very popular for domestic use, as shown by 20,000 water systems in Bolivia.

The pumps are made from local available PVC tubing and the valves are made with marbles. PVC pumps are used in Malawi and Brazil and many other countries in combination with water storage tanks.

Information: EMAS: Baptist:	www.emas-international.de www.geocities.com/h2oclubs
Numbers:	20,000 in Bolivia, hundreds in Malawi.
Yield:	25 l/min (10 m well).
Range of depth:	2 - 90 m.
Costs, Baptist:	US\$ 2 / m, incl. drilling, casing and pump.
EMAS	US\$ 6/ m, incl. drilling, casing, pump, installation
Cost of introduction:	tubing, storage tank in kitchen.
Baptist	US\$ 1,500 - 2,000 2 week hands-on training in Bolivia.

EMAS type pump produced and used in Malawi.

Insert: Filling up a 6 m-high-tank.









"Improved motor pumps of 2.5 HP yield as much water as traditional 5 HP pumps, for half the fuel consumption".

Gert Jan Bom, technical advisor in India-Terai project

In India there are more than 6 million diesel pumps. The efficiency of these pumps was investigated as part of the India-Terai development project. Technical adaptation resulted in a smaller engine that consumes 50% less fuel and is easier to transport. Improved motor pumps of 2.5 HP could yield as much water as traditional 5 HP pumps. Local industry has started to produce these new pumps.

Proper pump selection reduces fuel consumption and new cost-efficient irrigation pumps are available in countries such as China and India.

Chinese 4HP diesel pumps can irrigate 5 ha up to heads of 6 m, consuming 0.45 litres of fuel an hour. Chinese petrol pumps of 1.5 HP pump 3 litres per second and consume less than 0.3 litres of gasoline per hour.

Information: www.hipponet.nl www.terrin.org	See also TERI publication "Technology innovation and promotion in practice: pumps, channels and wells".
Numbers:	Approx. 3,000 Improved diesel pumps in India. Approx. 30,000 1.5 HP petrol pumps in China.
Yield:	4 HP set 20-30 l/s. 1.5 HP pump-set 2-4 l/s.
Initial cost:	4 HP diesel pump US\$ 400.
(off-factory)	1.5 HP petrol pump US\$ 75.

Transporting the improved pump that weights 50% less than the conventional model.

Insert left: Right, conventional model. Left, improved model. Insert right: Fuel efficient 1.5 HP Chinese petrol pump.

24 Pumps



Motorised deep well pumps

Costs of motorized water pumping from deep wells reduced from US\$ 800 to US\$ 450.

Most common diesel and petrol pumps are suction pumps that can pump from shallow wells down to 7 m. deep. Pumping from deeper wells requires generator pump sets or long-shaft diesel pumps costing US\$ 800 or more. Where there is electricity, submersible pumps can be used but many small farmers do not have electricity.

Motorised rope pumps can pump from deep wells. This model combines a rope pump with an electric motor or petrol engine. Pump parts and other elements of the structure can be produced in local workshops, the engines are often imported.

If combined with a locally available small petrol engine the cost of a motorised deep-well pump can be US\$ 450. This is far cheaper then long-shaft diesel pumps or submersible pumps and this cost can even be less when Chinese engines are used.

Similar to hand rope pumps, the pump part can be maintained and repaired by the users. The motorised rope pump is being tested in Columbia and Nicaragua.

Information:

Range of depth:

Initial cost:

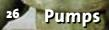
www.practicafoundation.nl www.ropepumps.org

Yield:

120 – 150 Litres/min (10 m). 60 Litres/min (20 m). 1 - 60 m. Around US\$ 350.

◀ Electric rope pump lifting water from a 25 m well.

Insert:Rope pump powered by a 1.5 HP engine on 20-m deep well with option to lift water another 5 m.



¢1



"A horse-powered pump can lift 60 litres per minute from a depth of 20 m". *Luis Roman, rope pump factory AMEC. Nicaragua.*

Renewable energy sources such as animal power and wind power can be used to extract water from wells.

Wind powered pumps

In several countries, low-cost windmills are used to power piston pumps. Examples include the Miramar mills in Peru, the Poldaw mills in Africa and Baptist mills in Bolivia.

In Nicaragua, windmills are combined with a rope pump. The wind rope pump has features of a modern wind pump of Dutch design (CWD 2000) and there are 300 units installed in Nicaragua, produced locally and maintained by the users. They are used for cattle watering, domestic water supply and irrigation. A recent survey indicates that the investment in a wind rope pump for irrigation can be recovered within 2-3 years.

Rural electricity

As an option, wind rope pumps can be combined with a permanent magnet generator to charge batteries for a few light bulbs and a television. There are also small wind generators based on the design of the wind rope pump.

Information: www.ropepumps.org	
Yield:	Horse rope pump: 120 litres/min (10 m head). Wind rope pump: 60 litres/min (10 m head).
Costs:	Horse rope pump: US\$ 350.
(AMEC, Nicaragua)	Wind rope pump: US\$ 450 - 800.

Wind powered rope pump in Nicaragua used for irrigation of 1 ha of fruit trees and vegetables.

Insert: Horse-powered rope pump on a 20 m deep well.



EMAS underground water storage costs one bag of cement per cubic metre.

Where access to groundwater is limited, rainwater harvesting in underground tanks can be an effective and low-cost solution. Water stored in the rainy season can be used in the dry season and lifted from the tank with a rope pump or with a Flexi-Emas pump (see PVC pumps), which can elevate water up to 30 m.

The government, with support from organisations such as UNICEF and IRCSA (International Rainwater Catchment Systems Association) started a programme to construct one million rainwatertanks in Brazil.

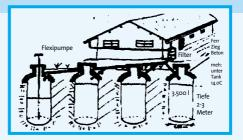
Information: General:

www.rainwaterharvesting.org www.unep.or.jp www.emas-international.de

EMAS:

Capacity tanks: Cost: EMAS tanks (Material) 3500 litre each (example).

Sand and four 50 kg bags of cement for each tank.



Underground storage of rainwater in Bolivia.



Farmers construct 60 m³ tanks in 3 days, using stones, cement and steel wire.

Nowadays, most storage tanks have a cylindrical shape, which is much stronger and uses less material than square or rectangular tanks. In Nicaragua short "hands-on" training courses teach users how to make their own storage tank for irrigation.

Bricks are used to make smaller tanks of 0.5-3 m³ and natural stones are used for tanks of 3 to 120 m³. The construction starts by laying 2 PVC tubes on the ground (for the outlet and drain). Then stones are placed in a circle and secured with steel wire. The inside and outside of the tank is then plastered with cement. No steel bars are needed since the wire functions as reinforcement. Leaks are repaired with cement.

Information: Water sto	orage, Rainwater harvesting.
General:	www.unep.org www.hrwallingford.co.uk www.rainwaterharvesting.org
Austra-Nica tanks	www.ropepumps.org
Capacity: Cost: Material for a tank of 1 m ³	0.5 m ³ - 120 m ³ 120 construction bricks, sand, 50 kg cement and 1 kg of steel wire.

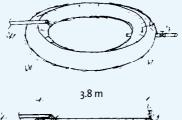
Filling a tank of 1 m³ made of bricks, wire and cement. Insert: Construction of an Austra-Nica storage tank of 60 m³.




Plastic lined tanks can be a low cost alternative to metal or ferro-cement tanks.

The organisation IDE in Asia is developing several models of plastic-lined tanks. One model consists of a 1500-litre reinforced plastic bag that fits inside a cylinder of sheet metal. Another model is a plastic liner reinforced with a 10 m³ plastic bag and installed in a hole in the ground.

Open storage tanks can be made of earth. If clay is not available, a plastic lining is needed to stop water from leaking away. Linings can be made of standard plastic sheet glued together with the tar normally used to repair roofs. The plastic must be covered with earth to prevent it from being exposed to the sun.





Information: www.ideorg.org

Capacity: Material needed: $_5$ m³. 12 m² of plastic sheet, 3 m of PVC tube and labour.

In Nicaragua earth is used to construct open storage tanks. Insert: Plastic-lined (IDE) and conventional tanks, Bangladesh.

34 Irrigation



Lay-flat hoses for low cost water transport.

Irrigation sometimes involves transporting water over a long distance. Cement or clay canals are relatively costly, inflexible and cannot elevate water. PVC tubing or polypropylene (PP) hose is relatively expensive. In India, farmers started to use locally made plastic hose, called the lay-flat hose because the hose is flat when not in use. This hose is so cheap that even very low-income farmers can buy or rent it and irrigate their crops. It is often used for supplementary irrigation in unexpected dry periods in the rainy season. An additional advantage of lay-flat hose is that rolls are easy to transport and do not occupy valuable cropland as is the case with field channels.

Information: www.practicafoundation.nl www.teriin.org

Cost/100 m: (Yemen prices) US\$ 20 - 30 (40 mm diameter). US\$ 40 - 60 (80 mm diameter).

Lay-flat hoses for sale in a shop in Yemen. Insert: Pump set with lay-flat hose attached (India).

³⁶ Irrigation



Spray-head irrigation

"In West Africa this technology is "self promoting" without the intervention of outside organizations".

Sjon van het Hof, documentalist, Tropical Institute, The Netherlands.

Spray-head irrigation requires pressure from pedal or motor pumps. In West Africa, the spray-head is mounted on a lay-flat hose connected to a small petrol pump.

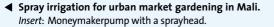
Due to its simplicity, spray irrigation technology has spread spontaneously from farmer to farmer in West-African countries such as Mali, Niger and Togo. A recent survey in Bamako, Mali, among 80 market gardeners showed that more than 60% used this method.

Spray irrigation is an intermediate option between a watering can and more sophisticated sprinkler or drip irrigation. It has high water use efficiency and saves energy and labour.

Treadle pumps combined with spray-heads are promoted by Approtec in East Africa and Enterprise Works in West Africa.

Information: www.enterpriseworks.org www.hipponet.nl www.approtec.org

Costs:	US\$ 2 - 5 for a spray-head.
	US\$ 300 - 600 for a unit with petrol pumps.
Location:	West Africa.



³⁸ Irrigation







Pepsi drip/ Easy drip irrigation

Pepsi drip is made of plastic hose used for ice-lollies and costs US\$ 60 per ha.

Drip irrigation reduces water consumption but conventional drip technology is "high-tech" and expensive. To make drip irrigation affordable for small farmers, the Chapin bucket or IDE bucket and drum kits were developed and are now being promoted in many countries. A bucket kit costing US\$ 5 can irrigate 25 m² and a drum kit five times as much. Based on this principle, farmers in India started to make their own drip system, made of plastic hose that is normally used to package ice-lollies. Hoses can only be used for one growing season (generating plastic waste) but investment costs are so low that it is not a risk for poor families to invest in it. This technology now more or less promotes itself.

Easy drip irrigation

An improvement of Pepsi drip is the so-called Easy drip that consists of sun resistant lay-flat hoses and micro tubes that have a lifetime of 1-2 years. This option is being developed by IDE and applied in Asia.

Information: www.cgiar.org/iwmi www.ideorg.org

Numbers

Capacity: Cost/ha: Pepsi drip 2,000 systems. Easy drip 20 – 40,000 in Asia. 0.1-2 ha. Pepsi drip: US\$ 60 (plastic hose only). Easy drip: US\$ 200 – 400.

Iow cost plastic hose, used for drip irrigation.

Insert: Pepsi drip irrigating 1 Ha of vegetables in India.

40 Irrigation



Nica drip irrigation

A drip system for flat land that works with a pressure of 0.5 to 1 metre of water column.

The Pepsi and Easy drip method needs water pressure from a 1.5-3 m-high water tank or can be directly coupled to a pump. Drip systems such as the bucket and drum kit work with lower pressures of 1-1.5 m. The Nica drip systems can be used on flat land and need only 0.5 -1 m head of water.

The advantage of this system is that storage tanks do not have to be elevated. Systems are made of locally produced hoses and are being field tested in Nicaragua by Cesade/Amec and the FAO. Through demonstrations, farmers learn how to make the drip holes and hose connections and so can build the system that fits their situation best.

Information:
www.praticafoundation.nl
www.ropepumps.org

Initial cost/ha:	US\$ 300 – 600, depending on crop and material used.
(Nicaragua)	
Useful life:	3-5 years.

Nica drip system working with 1 m pressure and made of local produced plastic hose.

Insert: Dripper made of the same hose.

42 Water Treatment

Using the sun to improve the quality of drinking water at household level.

SODIS uses sunlight to inactivate harmful micro organisms in water almost completely. Transparent plastic (PET) or glass bottles filled with contaminated, but clear, water are exposed to the sun for six hours in sunny weather or two days in cloudy weather. If a temperature of 50 degrees Celsius is reached, an exposure time of one hour is sufficient.

This technology was awarded a price by Simavi and organisations such as SANDEC are promoting it in many developing countries.

Information: www.sodis.ch www.simavi.org

Numbers: Initial cost: An estimated 30,000 in Asia, Africa and Latin America. Very low, re-use of plastic bottles.

Plastic bottles filled with contaminated water are placed in the sunlight.

44 Water Treatment

Filtrón



CSP filter (Ceramic Silver Pot model)

"A filter for family use that provides clean and bacteria-free water at a cost of US\$ 3-5 per family per year". *Ron Rivera of the NGO Potters for Peace*

A new alternative to conventional ceramic candle filters is the CSP filter. This model has a pot-shaped ceramic filtering element that is treated with colloidal silver. It has a bigger capacity and is easier to produce locally than candle filters. Also leakages are easier to detect than in candle filters so there is less risk in use.

Evaluations, including a USAID-funded test in Nicaragua, indicate that CSP filters remove turbidity and harmful bacteria that cause diarrhoea, cholera and other waterborne diseases. Maintenance consists of cleaning with a brush and changing the ceramic element every 2-3 years. If filled twice a day the filter produces enough for a family of six.

Field studies have shown that investment in a filter is "paid back" within 3 to 6 months because of savings on expenses for medicines, fuel wood and labour. In Nicaragua, Guatemala and Cambodia the production of this filter is a commercial activity and production is starting up in six other countries.

Information: www.who.org www.potpaz.org www.elfiltron.com	
Numbers: Embraced by: Capacity: Cost complete filter (off-factory):	55,000 Central America, Asia and Africa. CARE, UNICEF, Red Cross and others 10-20 I/day. US\$ 7 in Cambodia
Cost of introduction:	US\$ 10-12 in Nicaragua. US\$ 15,000 - 30,000 for project incl. training, machinery and a first production of 500 filters. US\$ 50,000 - 100,000 for project incl. production shop, training, first promotion, and 5,000 filters

◀ Family using a CSP filter in Zapatera, Nicaragua.

Insert: Manual press to produce the filtering element.

46 Water Treatment



Safe Water Systems is a water quality intervention that utilises chlorine treatment combined with safe storage to make drinking water safe. The intervention has three steps:

- 1. Point-of-use treatment with chlorine, purchased and produced locally.
- 2. Safe water storage in locally produced plastic or ceramic containers with a narrow lid and spigot to avoid recontamination.
- 3. Behaviour-change techniques including social marketing, community mobilisation, motivational interviewing and education.

These activities increase awareness of the link between contaminated water and diseases. The SWS has been implemented in 19 countries and research has shown a consistent reduction of diarrhoea in users of approximately 50 %.

Information: www.cdc.gov/safewater

Numbers:	1 million families reached in 2002.
Cost Chlorine:	US\$ 0.1 - 0.3 to treat 2,000 litres (1 monthly supply for
	1 family).
Cost storage vessel:	US\$ 3 - 5.

Kenyan boy using SWS in his home.

Insert: SWS products in 7 countries.

Postscript - call for information

The examples in this booklet indicate that "technology, introduced in the right way, can make a difference"*. Low-cost technology can contribute to reduce the extreme poverty as proven in Bangladesh where the introduction of the treadle pump resulted in higher farm income, more workshops and more sales centres.

A question one may ask is "If these options works so well, why is there not more development and dissemination of low-cost technologies"? Regarding development, for obvious reasons the private sector in industrialised countries is unlikely to be interested in "patent-less" technologies that can easily be copied in local workshops. Development aid agencies may be reluctant to support development because of the many failures in the past of so-called *Appropriate Technologies*. They now concentrate more on institutional and organisational matters. The lack of wide-scale dissemination may be caused by a lack of awareness on the existence of new options by policy makers, NGOs and people in the field. Hence the importance of publication and dissemination. Governments, NGOs and the private sector in developing countries often lack capacity and/or resources to disseminate new options or to improve and develop technology, so initial aid is needed.

Organisations such as ITDG, IPTRID, and WSP do work on the dissemination of lowcost technologies. Rural Water Supply Network (RWSN) <u>www.rwsn.ch</u> is a new network in this field.

IRC recently published a comprehensive overview of small community water supply technologies Technical Paper nr.40 (http://www.irc.nl/content/view/full/1917)

The dissemination of "best practices" requires information that is objective, up-todate and easily accessible, so that it can be used by policymakers, local industries and others to make the right decisions. For this reason, the NWP in partnership with PRACTICA intends to publish more information on "innovative" technologies, especially those that are not yet published elsewhere. Technology is regarded as "innovative" if it can be easily manufactured and repaired in local conditions and most of all - is affordable. If you know and want to share experiences that would fit this concept, please contact NWP or the PRACTICA foundation.

* See page 7 "Poverty alleviation as a business" www.intercoop.ch/sed/product/heierli/main.html