

## Standard EB 83

EU28 

Number of interviews:  
27.758

Fieldwork:  
16/05-27/05/2015

TR 

Number of interviews:  
1.010

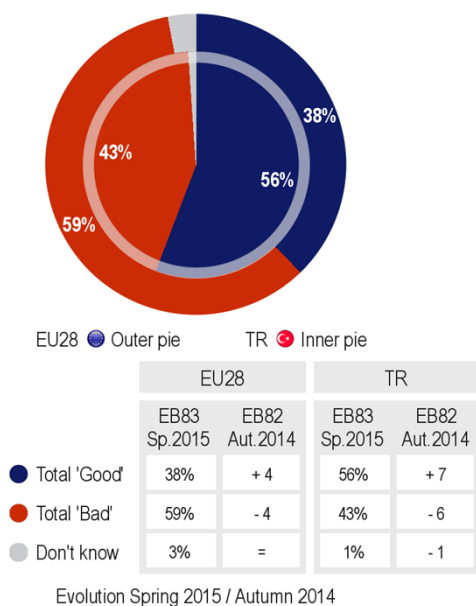
Fieldwork:  
16/05-27/05/2015

Methodology: face-to-face

## 1. THE ECONOMIC SITUATION

### QA1a.1. How would you judge the current situation in each of the following?

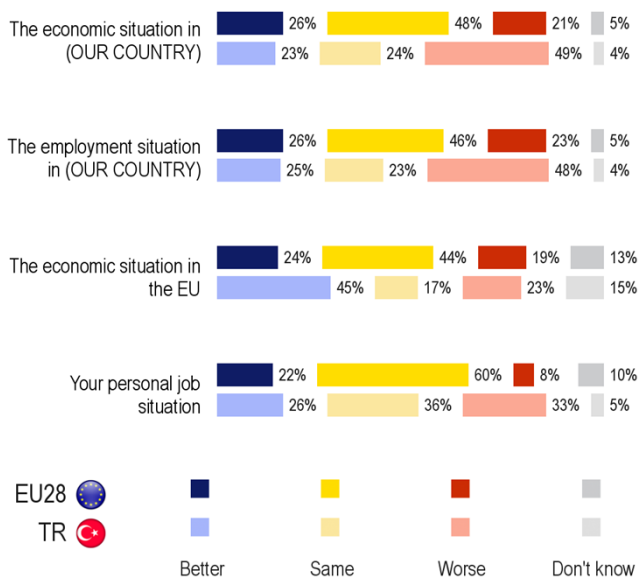
The situation of the (NATIONALITY) economy



### QA1a. How would you judge the current situation in each of the following?



### QA2a. What are your expectations for the next twelve months: will the next twelve months be better, worse or the same, when it comes to...?



### Evolution Spring 2015 / Autumn 2014

### QA2a.2. What are your expectations for the next twelve months: will the next twelve months be better, worse or the same, when it comes to...?

The economic situation in (OUR COUNTRY)

	EU28		TR	
	EB83	EB83-EB82	EB83	EB83-EB82
Better	26%	+ 4	23%	+ 3
Same	48%	+ 3	24%	- 12
Worse	21%	- 7	49%	+ 13
Don't know	5%	=	4%	- 4

## THE KEY INDICATORS RESULTS FOR TURKEY



## Standard EB 83

EU28 

Number of interviews:  
27.758

Fieldwork:  
16/05-27/05/2015

TR 

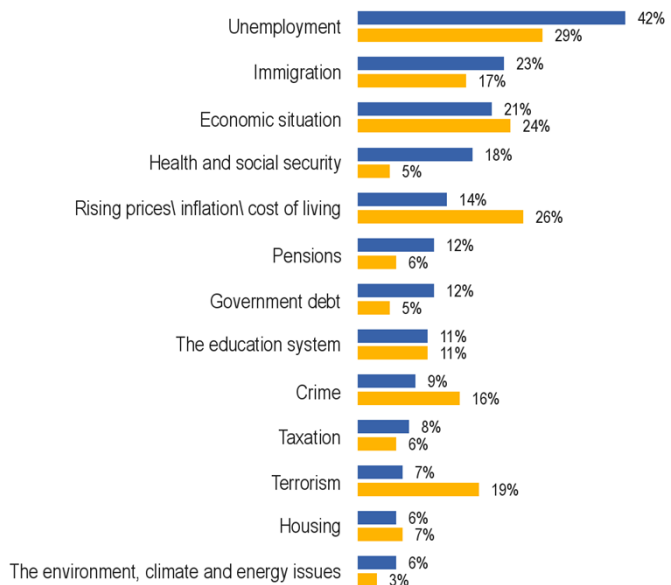
Number of interviews:  
1.010

Fieldwork:  
16/05-27/05/2015

Methodology: face-to-face

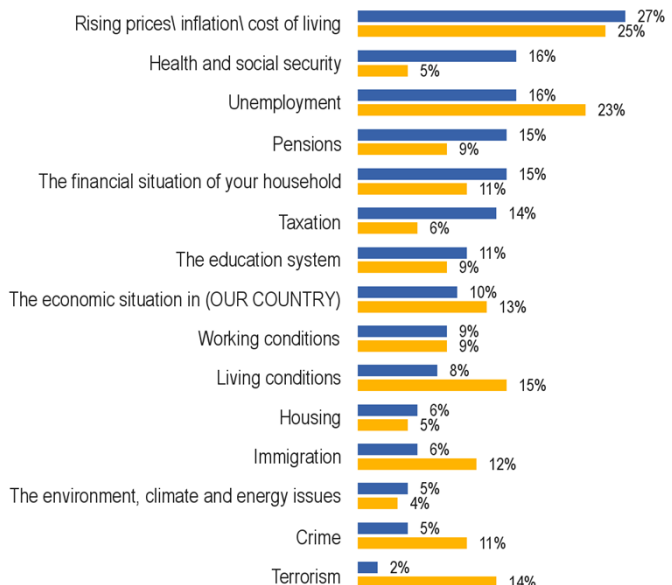
## 2. POLITICAL AND ECONOMIC ISSUES

### QA3a. What do you think are the two most important issues facing (OUR COUNTRY) at the moment?



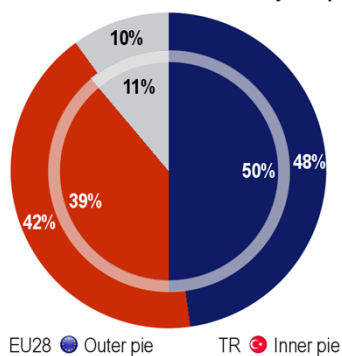
 EU28  
 TR

### QA4a. And personally, what are the two most important issues you are facing at the moment?






 EU28  
 TR

### QC1. Some analysts say that the impact of the economic crisis on the job market has already reached its peak and things will recover little by little. Others, on the contrary, say that the worst is still to come. Which of the two statements is closer to your opinion?



EU28  Outer pie TR  Inner pie

-  The impact of the crisis on jobs has already reached its peak
-  The worst is still to come
-  Don't know

EU28		TR	
EB83 Sp.2015	EB82 Aut.2014	EB83 Sp.2015	EB82 Aut.2014
48%	+ 4	50%	+ 8
42%	- 4	39%	- 9
10%	=	11%	+ 1

Evolution Spring 2015 / Autumn 2014

### QC1. Some analysts say that the impact of the economic crisis on the job market has already reached its peak and things will recover little by little. Others, on the contrary, say that the worst is still to come. Which of the two statements is closer to your opinion?

Answer: The impact of the crisis on jobs has already reached its peak

 EU28

 TR

TOTAL	48%	50%
<b>Age</b>		
15-24	48%	58%
25-39	49%	52%
40-54	50%	51%
55 +	45%	35%

<b>Education (End of)</b>		
15-	38%	49%
16-19	47%	58%
20+	54%	54%
Still studying	52%	47%

Socio-demographic breakdown

## THE KEY INDICATORS RESULTS FOR TURKEY



## Standard EB 83

EU28 

Number of interviews:  
27.758

Fieldwork:  
16/05-27/05/2015

TR 

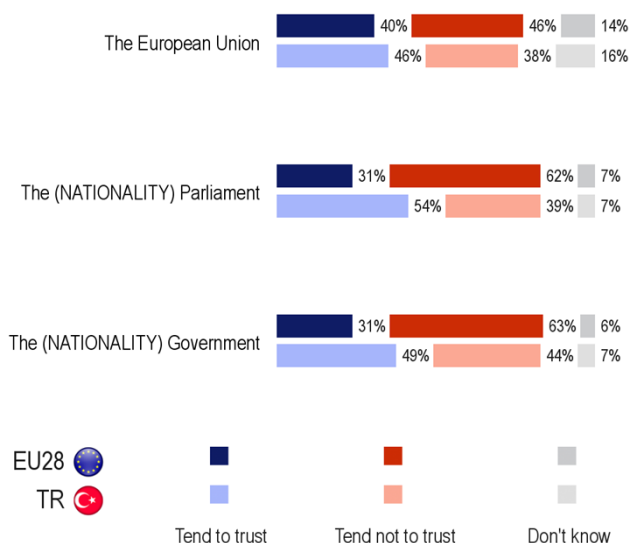
Number of interviews:  
1.010

Fieldwork:  
16/05-27/05/2015

Methodology: face-to-face

### 3. THE EUROPEAN UNION

**QA8a. I would like to ask you a question about how much trust you have in certain institutions. For each of the following institutions, please tell me if you tend to trust it or tend not to trust it.**



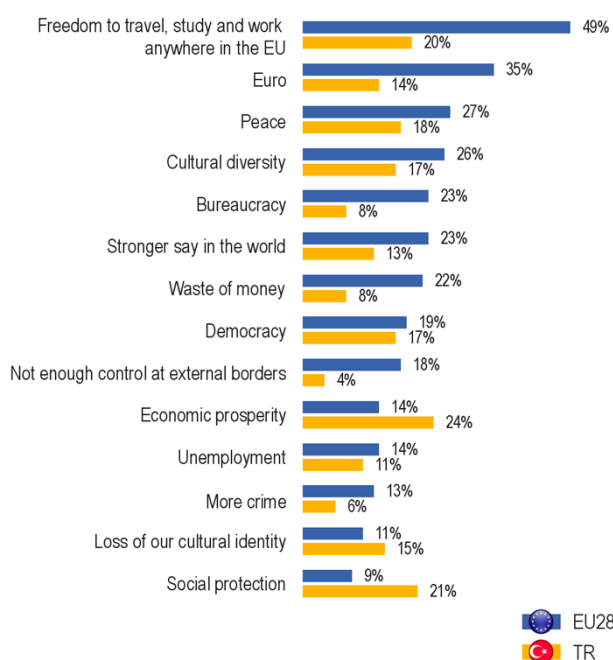
### Evolution Spring 2015 / Autumn 2014

**QA8a.8. I would like to ask you a question about how much trust you have in certain institutions. For each of the following institutions, please tell me if you tend to trust it or tend not to trust it.**

The European Union

	EU28		TR	
	EB83	EB83-EB82	EB83	EB83-EB82
Tend to trust	40%	+ 3	46%	+ 28
Tend not to trust	46%	- 4	38%	- 28
Don't know	14%	+ 1	16%	=

### QA12. What does the EU mean to you personally?



### Evolution Spring 2015 / Autumn 2014

**QA12. What does the EU mean to you personally?**

	EU28		TR	
	EB83	EB83-EB82	EB83	EB83-EB82
Freedom to travel, study and work anywhere in the EU	49%	- 1	20%	+ 4
Euro	35%	- 4	14%	+ 3
Peace	27%	- 2	18%	+ 9
Cultural diversity	26%	- 2	17%	=
Bureaucracy	23%	- 3	8%	+ 2
Stronger say in the world	23%	- 2	13%	+ 3
Waste of money	22%	- 3	8%	+ 3
Democracy	19%	- 3	17%	+ 5
Not enough control at external borders	18%	- 2	4%	+ 1
Economic prosperity	14%	- 1	24%	+ 6
Unemployment	14%	- 3	11%	- 9
More crime	13%	- 2	6%	+ 2
Loss of our cultural identity	11%	- 2	15%	=
Social protection	9%	=	21%	+ 6

### THE KEY INDICATORS RESULTS FOR TURKEY



Standard EB 83

EU28 

Number of interviews:  
27.758

Fieldwork:  
16/05-27/05/2015

TR 

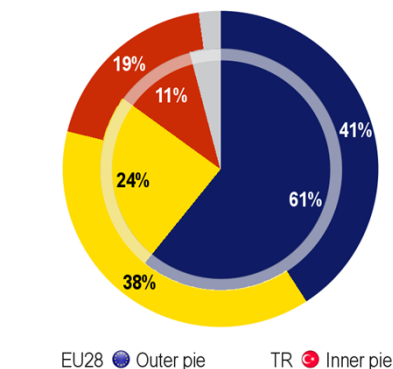
Number of interviews:  
1.010

Fieldwork:  
16/05-27/05/2015

Methodology: face-to-face

### 3. THE EUROPEAN UNION

QA9. In general, does the EU conjure up for you a very positive, fairly positive, neutral, fairly negative or very negative image?



	EU28		TR	
	EB83 Sp. 2015	EB82 Aut. 2014	EB83 Sp. 2015	EB82 Aut. 2014
● Total 'Positive'	41%	+ 2	61%	+ 22
● Neutral	38%	+ 1	24%	- 4
● Total 'Negative'	19%	- 3	11%	- 14
● Don't know	2%	=	4%	- 4

Evolution Spring 2015 / Autumn 2014

QA9. In general, does the EU conjure up for you a very positive, fairly positive, neutral, fairly negative or very negative image?

Total 'Positive'

EU28 

TR 

TOTAL	41%	61%
-------	-----	-----



Age

	EU28	TR
15-24	48%	69%
25-39	44%	63%
40-54	41%	58%
55 +	36%	51%



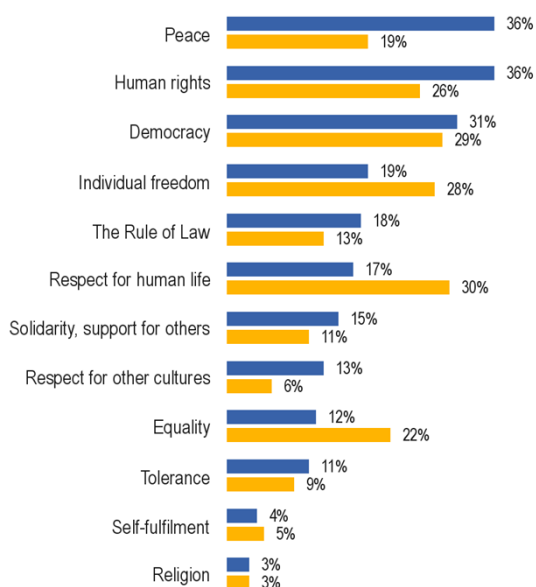
Education (End of)

	EU28	TR
15-	26%	60%
16-19	38%	71%
20+	49%	61%
Still studying	55%	65%

Socio-demographic breakdown

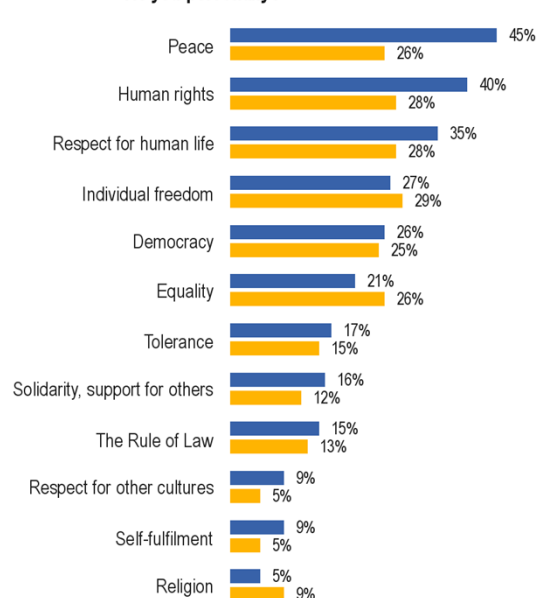
### 4. VALUES

QD5. In the following list, which values best represent the EU?



EU28   
TR 

QD6. In the following list, which are the three most important values for you personally?



EU28   
TR 

### THE KEY INDICATORS RESULTS FOR TURKEY

