

## Standard EB 83

EU28 

Number of interviews:  
27.758

Fieldwork:  
16/05-27/05/2015

IT 

Number of interviews:  
1.028

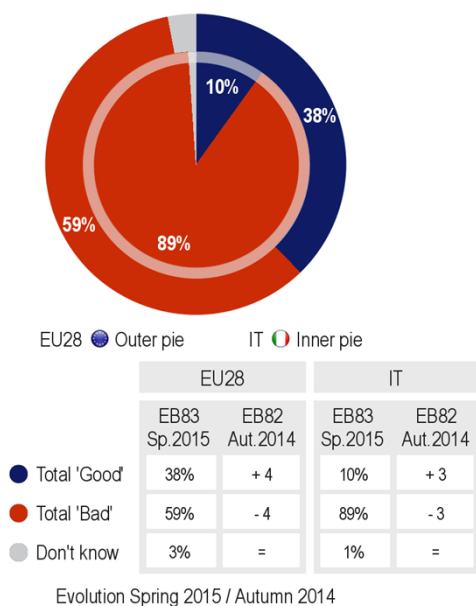
Fieldwork:  
16/05-26/05/2015

Methodology: face-to-face

## 1. LIFE IN THE EUROPEAN UNION

### QA1a.1. How would you judge the current situation in each of the following?


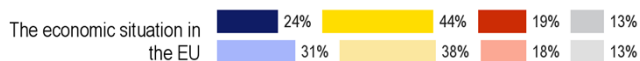
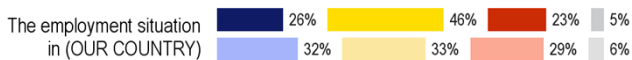
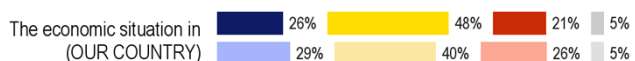
The situation of the (NATIONALITY) economy



### QA1a. How would you judge the current situation in each of the following?



### QA2a. What are your expectations for the next twelve months: will the next twelve months be better, worse or the same, when it comes to...?



### Evolution Spring 2015 / Autumn 2014

### QA2a.2. What are your expectations for the next twelve months: will the next twelve months be better, worse or the same, when it comes to...?

The economic situation in (OUR COUNTRY)

	EU28		IT	
	EB83	EB83-EB82	EB83	EB83-EB82
Better	26%	+ 4	29%	+ 7
Same	48%	+ 3	40%	+ 10
Worse	21%	- 7	26%	- 15
Don't know	5%	=	5%	- 2

## THE KEY INDICATORS RESULTS FOR ITALY



## Standard EB 83

EU28 

Number of interviews:  
27.758

Fieldwork:  
16/05-27/05/2015

IT 

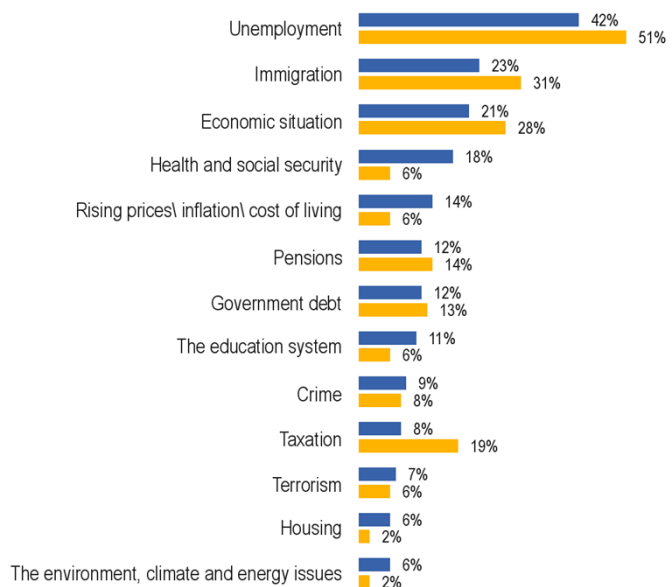
Number of interviews:  
1.028

Fieldwork:  
16/05-26/05/2015

Methodology: face-to-face

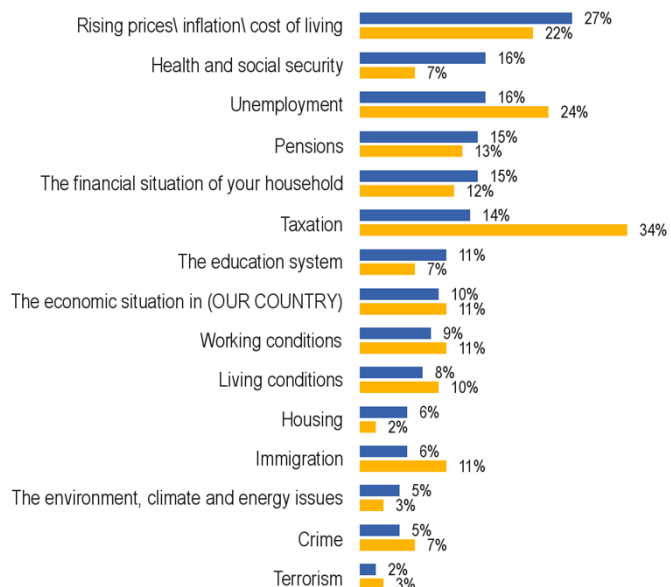
## 1. LIFE IN THE EUROPEAN UNION

### QA3a. What do you think are the two most important issues facing (OUR COUNTRY) at the moment?



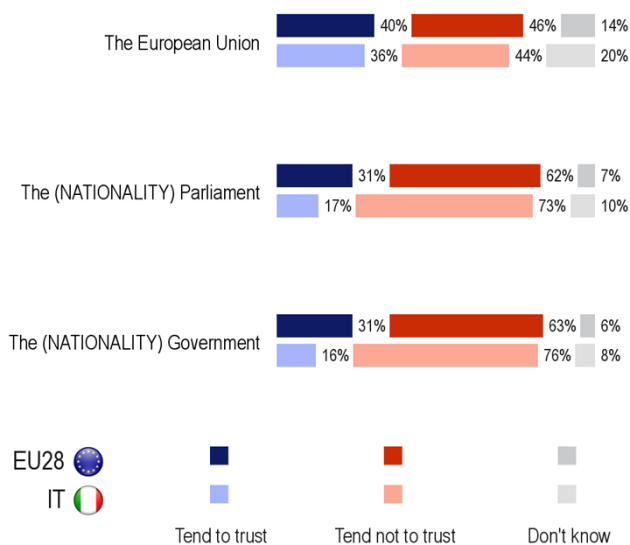
 EU28  
 IT

### QA4a. And personally, what are the two most important issues you are facing at the moment?






 EU28  
 IT

### QA8a. I would like to ask you a question about how much trust you have in certain institutions. For each of the following institutions, please tell me if you tend to trust it or tend not to trust it.



EU28   
IT 

 Tend to trust  
 Tend not to trust  
 Don't know

### Evolution Spring 2015 / Autumn 2014

### QA8a.8. I would like to ask you a question about how much trust you have in certain institutions. For each of the following institutions, please tell me if you tend to trust it or tend not to trust it.

The European Union

	EU28		IT	
	EB83	EB83-EB82	EB83	EB83-EB82
Tend to trust	40%	+ 3	36%	+ 7
Tend not to trust	46%	- 4	44%	- 10
Don't know	14%	+ 1	20%	+ 3

## THE KEY INDICATORS RESULTS FOR ITALY



## Standard EB 83

EU28 

Number of interviews:  
27.758

Fieldwork:  
16/05-27/05/2015

IT 

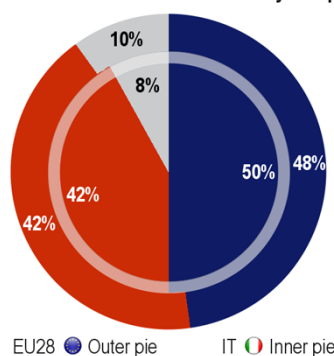
Number of interviews:  
1.028

Fieldwork:  
16/05-26/05/2015

Methodology: face-to-face

## 1. LIFE IN THE EUROPEAN UNION

**QC1. Some analysts say that the impact of the economic crisis on the job market has already reached its peak and things will recover little by little. Others, on the contrary, say that the worst is still to come. Which of the two statements is closer to your opinion?**

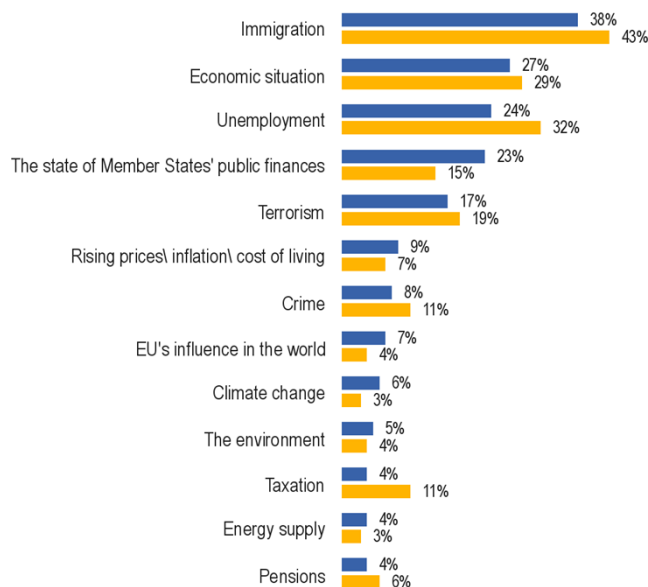


- The impact of the crisis on jobs has already reached its peak
- The worst is still to come
- Don't know

EU28		IT	
EB83 Sp.2015	EB82 Aut.2014	EB83 Sp.2015	EB82 Aut.2014
48%	+ 4	50%	+ 8
42%	- 4	42%	- 8
10%	=	8%	=

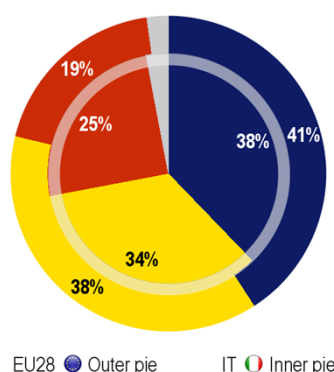
Evolution Spring 2015 / Autumn 2014

**QA5. What do you think are the two most important issues facing the EU at the moment?**



EU28  
IT

**QA9. In general, does the EU conjure up for you a very positive, fairly positive, neutral, fairly negative or very negative image?**



- Total 'Positive'
- Neutral
- Total 'Negative'
- Don't know

EU28		IT	
EB83 Sp.2015	EB82 Aut.2014	EB83 Sp.2015	EB82 Aut.2014
41%	+ 2	38%	+ 4
38%	+ 1	34%	- 1
19%	- 3	25%	- 3
2%	=	3%	=

Evolution Spring 2015 / Autumn 2014

**QA9. In general, does the EU conjure up for you a very positive, fairly positive, neutral, fairly negative or very negative image?**

Total 'Positive'

EU28

IT

TOTAL	41%	38%
-------	-----	-----



Age

Age	EU28	IT
15-24	48%	50%
25-39	44%	41%
40-54	41%	41%
55 +	36%	30%



Education (End of)

Education (End of)	EU28	IT
15-	26%	18%
16-19	38%	42%
20+	49%	52%
Still studying	55%	60%

Socio-demographic breakdown

## THE KEY INDICATORS RESULTS FOR ITALY



## Standard EB 83

EU28



Number of interviews:  
27.758

Fieldwork:  
16/05-27/05/2015

IT



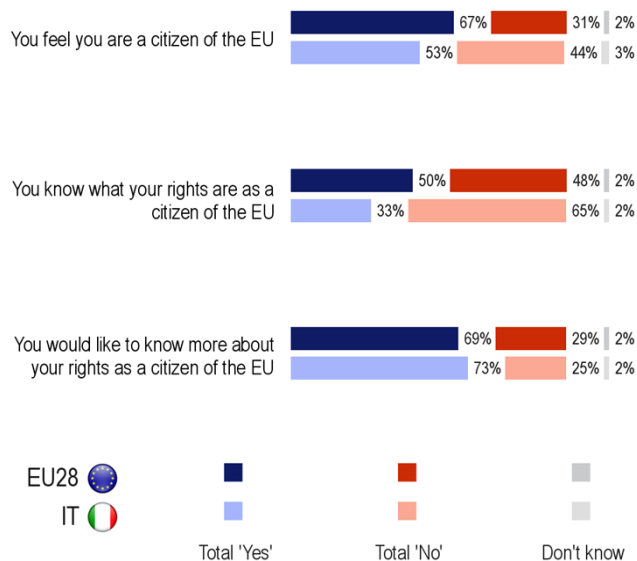
Number of interviews:  
1.028

Fieldwork:  
16/05-26/05/2015

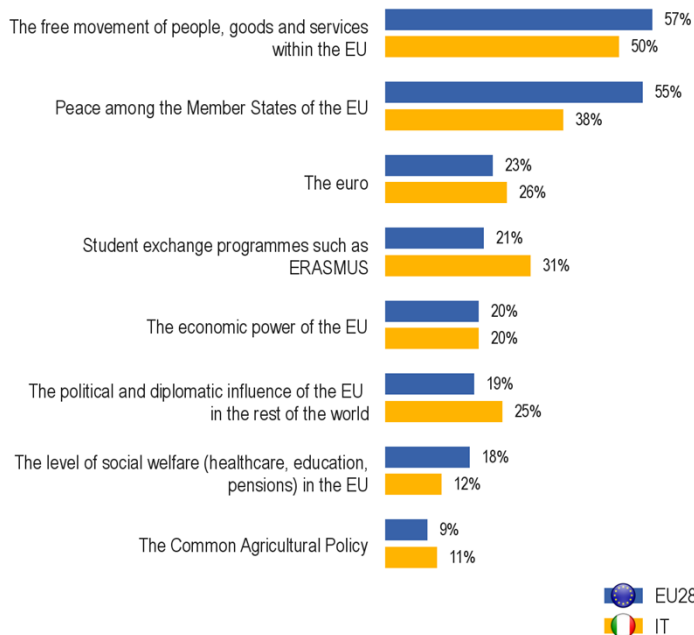
Methodology: face-to-face

## 2. EUROPEAN UNION CITIZENSHIP

QD1. For each of the following statements, please tell me to what extent it corresponds or not to your own opinion.

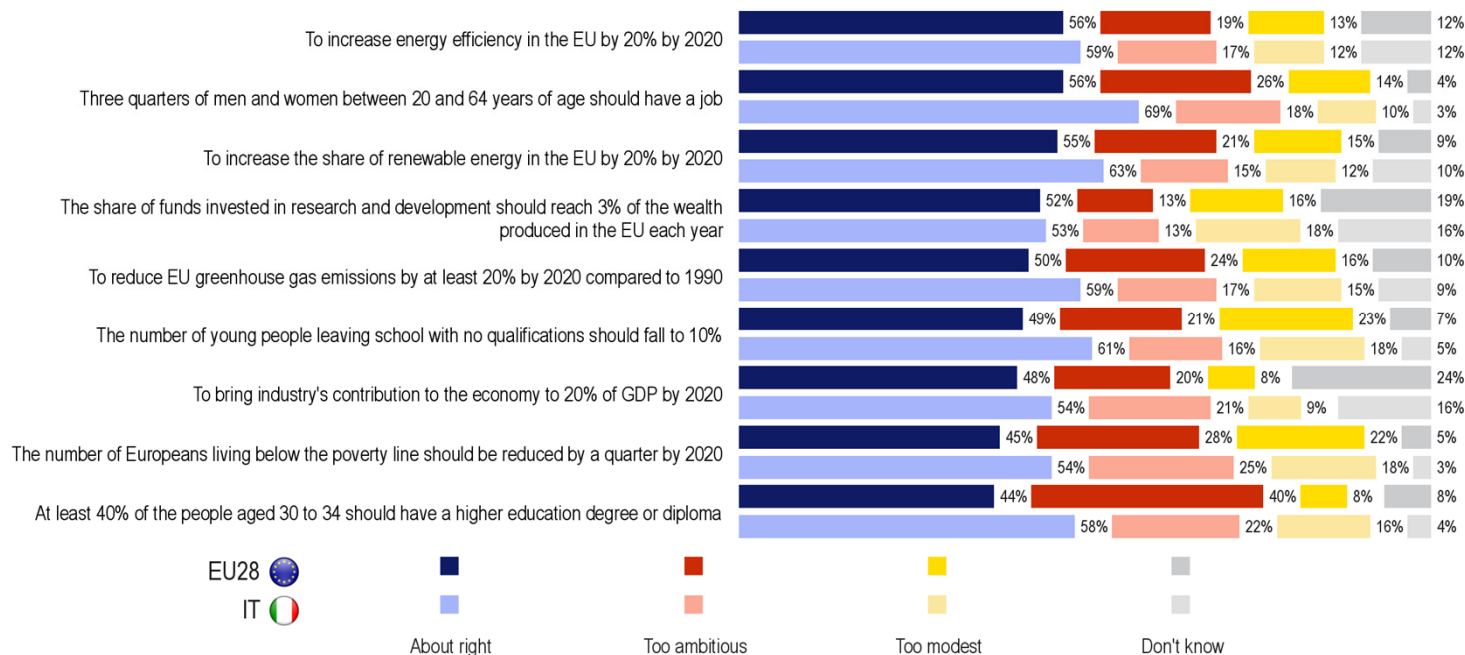


QD3T. Which of the following do you think is the most positive result of the EU?



## 3. EUROPE 2020

QB1. Thinking about each of the following objectives to be reached by 2020 in the EU, would you say that it is too ambitious, about right or too modest?



## THE KEY INDICATORS RESULTS FOR ITALY

