

Standard EB 83

EU28 

Number of interviews:
27.758

Fieldwork:
16/05-27/05/2015

BE 

Number of interviews:
1.014

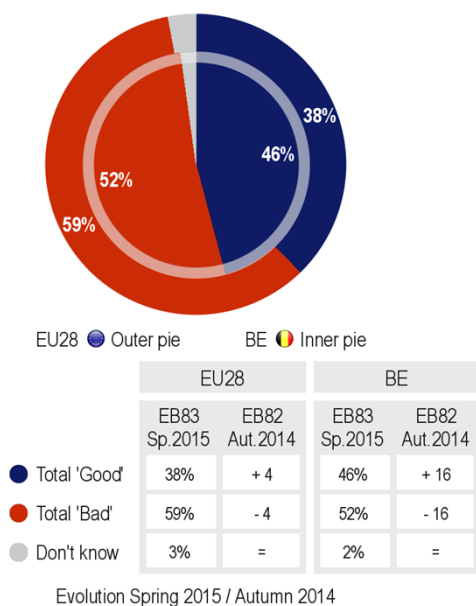
Fieldwork:
16/05-26/05/2015

Methodology: face-to-face

1. LIFE IN THE EUROPEAN UNION

QA1a.1. How would you judge the current situation in each of the following?

The situation of the (NATIONALITY) economy

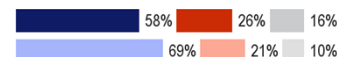


QA1a. How would you judge the current situation in each of the following?

The financial situation of your household

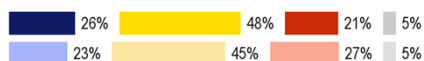


Your personal job situation

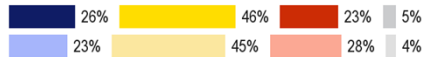


QA2a. What are your expectations for the next twelve months: will the next twelve months be better, worse or the same, when it comes to...?

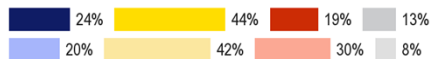
The economic situation in (OUR COUNTRY)




The employment situation in (OUR COUNTRY)



The economic situation in the EU



Your personal job situation



Evolution Spring 2015 / Autumn 2014

QA2a.2. What are your expectations for the next twelve months: will the next twelve months be better, worse or the same, when it comes to...?

The economic situation in (OUR COUNTRY)

	EU28		BE	
	EB83	EB83-EB82	EB83	EB83-EB82
Better	26%	+ 4	23%	+ 5
Same	48%	+ 3	45%	+ 7
Worse	21%	- 7	27%	- 14
Don't know	5%	=	5%	+ 2

THE KEY INDICATORS RESULTS FOR BELGIUM



Standard EB 83

EU28 

Number of interviews:
27.758

Fieldwork:
16/05-27/05/2015

BE 

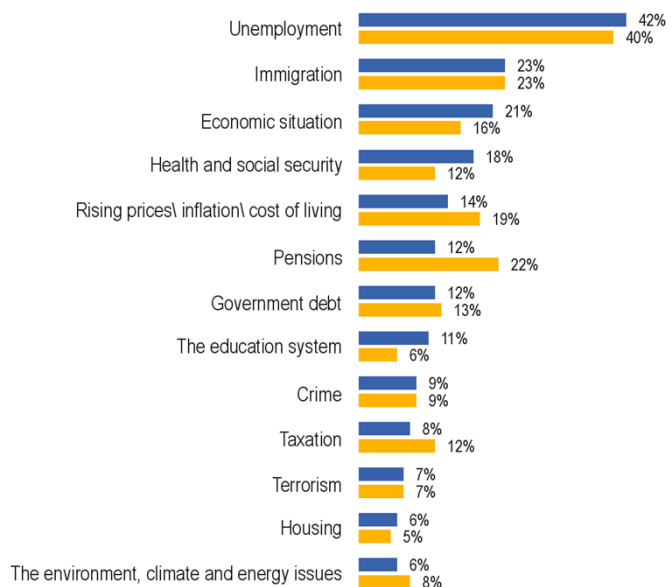
Number of interviews:
1.014

Fieldwork:
16/05-26/05/2015

Methodology: face-to-face

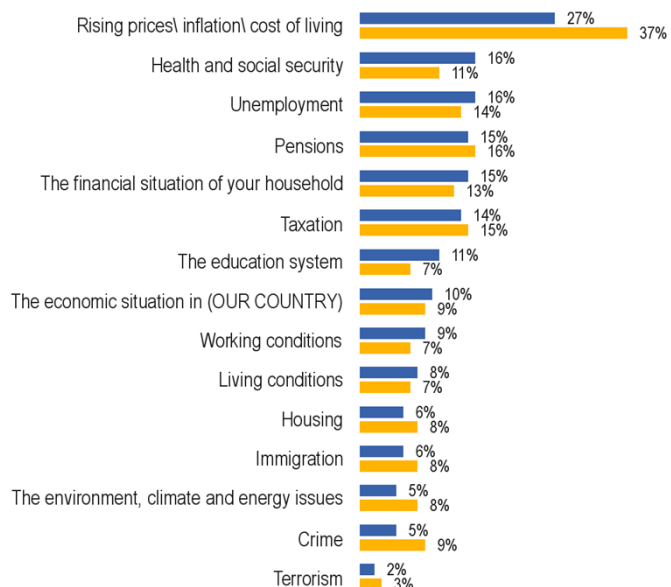
1. LIFE IN THE EUROPEAN UNION

QA3a. What do you think are the two most important issues facing (OUR COUNTRY) at the moment?



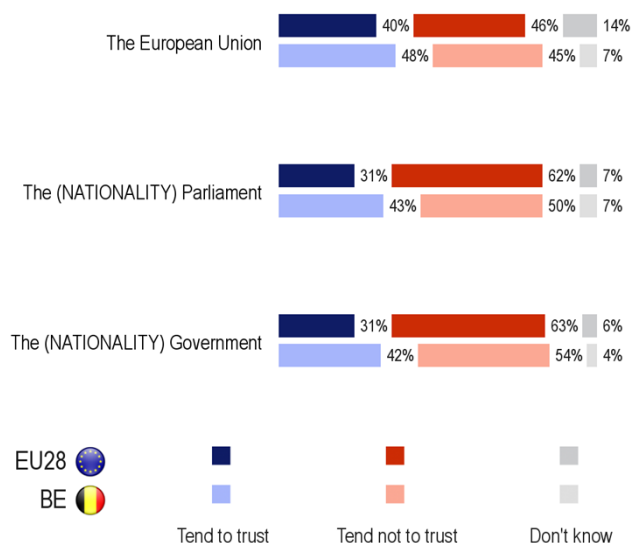
 EU28
 BE

QA4a. And personally, what are the two most important issues you are facing at the moment?






 EU28
 BE

QA8a. I would like to ask you a question about how much trust you have in certain institutions. For each of the following institutions, please tell me if you tend to trust it or tend not to trust it.



EU28 
BE 

 Tend to trust
 Tend not to trust
 Don't know

Evolution Spring 2015 / Autumn 2014

QA8a.8. I would like to ask you a question about how much trust you have in certain institutions. For each of the following institutions, please tell me if you tend to trust it or tend not to trust it.

The European Union

	EU28		BE	
	EB83	EB83-EB82	EB83	EB83-EB82
Tend to trust	40%	+ 3	48%	+ 5
Tend not to trust	46%	- 4	45%	- 4
Don't know	14%	+ 1	7%	- 1

THE KEY INDICATORS RESULTS FOR BELGIUM



Standard EB 83

EU28 

Number of interviews:
27.758

Fieldwork:
16/05-27/05/2015

BE 

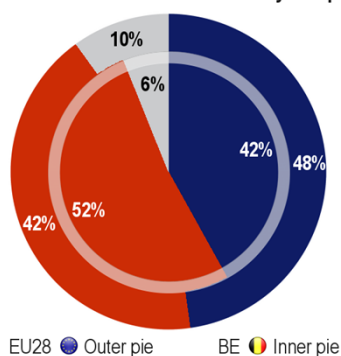
Number of interviews:
1.014

Fieldwork:
16/05-26/05/2015

Methodology: face-to-face

1. LIFE IN THE EUROPEAN UNION

QC1. Some analysts say that the impact of the economic crisis on the job market has already reached its peak and things will recover little by little. Others, on the contrary, say that the worst is still to come. Which of the two statements is closer to your opinion?

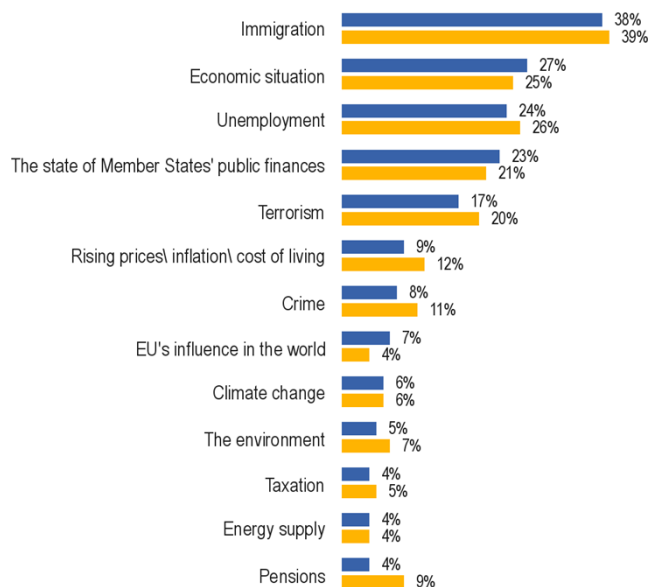


- The impact of the crisis on jobs has already reached its peak
- The worst is still to come
- Don't know

EU28		BE	
EB83 Sp.2015	EB82 Aut.2014	EB83 Sp.2015	EB82 Aut.2014
48%	+ 4	42%	+ 6
42%	- 4	52%	- 6
10%	=	6%	=

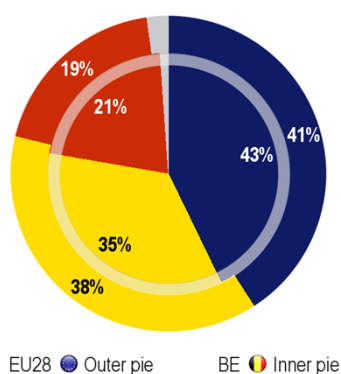
Evolution Spring 2015 / Autumn 2014

QA5. What do you think are the two most important issues facing the EU at the moment?



EU28
BE

QA9. In general, does the EU conjure up for you a very positive, fairly positive, neutral, fairly negative or very negative image?



- Total 'Positive'
- Neutral
- Total 'Negative'
- Don't know

EU28		BE	
EB83 Sp.2015	EB82 Aut.2014	EB83 Sp.2015	EB82 Aut.2014
41%	+ 2	43%	+ 1
38%	+ 1	35%	=
19%	- 3	21%	- 1
2%	=	1%	=

Evolution Spring 2015 / Autumn 2014

QA9. In general, does the EU conjure up for you a very positive, fairly positive, neutral, fairly negative or very negative image?

Total 'Positive'

EU28

BE

TOTAL	41%	43%
-------	-----	-----



Age

Age	EU28 (%)	BE (%)
15-24	48%	47%
25-39	44%	45%
40-54	41%	40%
55 +	36%	42%



Education (End of)

Education (End of)	EU28 (%)	BE (%)
15-	26%	42%
16-19	38%	35%
20+	49%	49%
Still studying	55%	54%

Socio-demographic breakdown

THE KEY INDICATORS RESULTS FOR BELGIUM



Standard EB 83

EU28 

Number of interviews:
27.758

Fieldwork:
16/05-27/05/2015

BE 

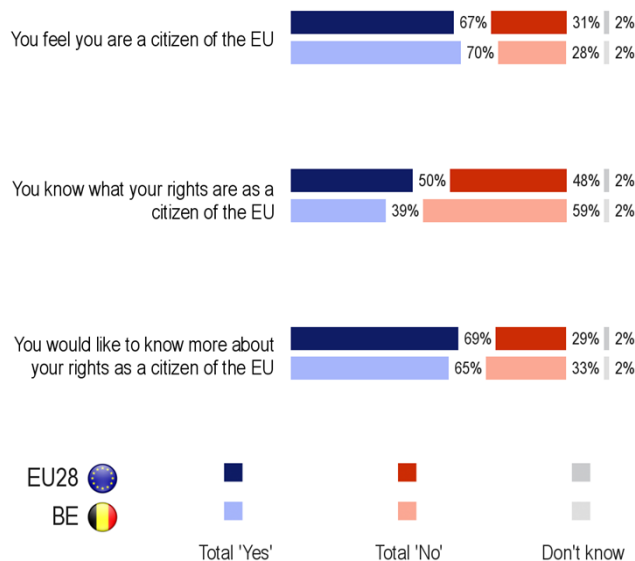
Number of interviews:
1.014

Fieldwork:
16/05-26/05/2015

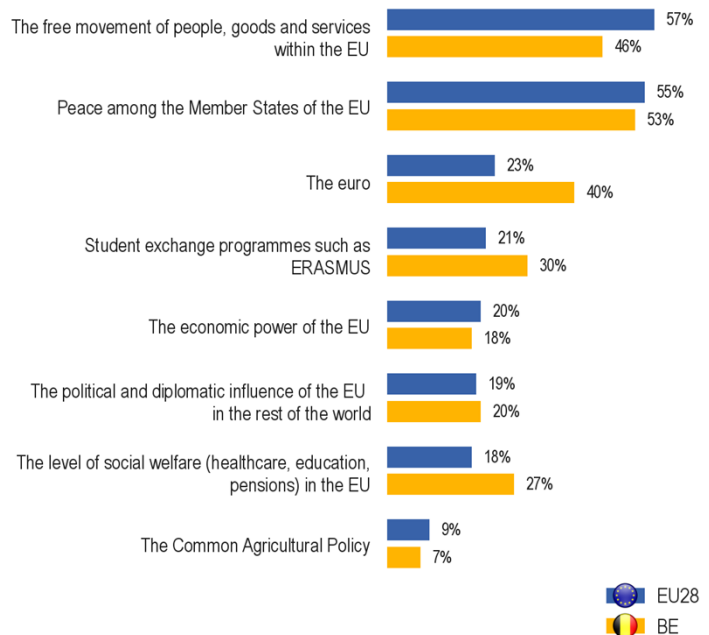
Methodology: face-to-face

2. EUROPEAN UNION CITIZENSHIP

QD1. For each of the following statements, please tell me to what extent it corresponds or not to your own opinion.

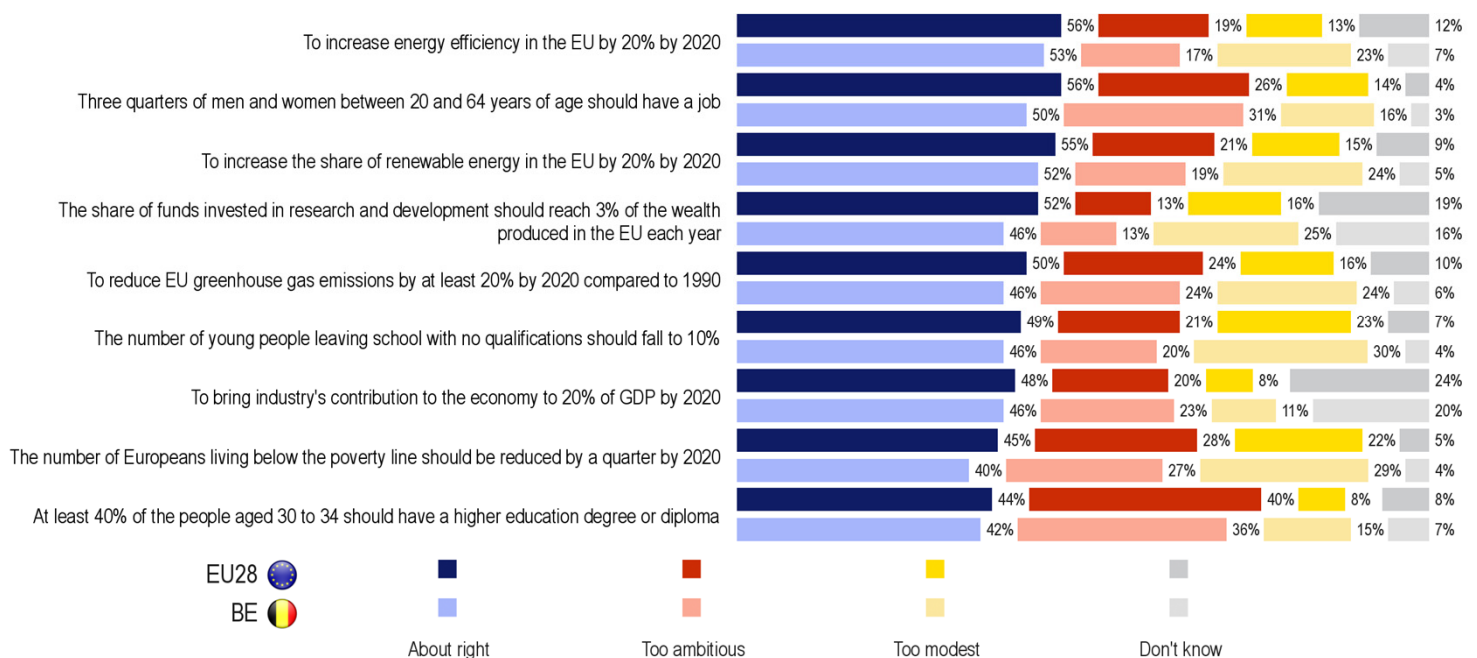


QD3T. Which of the following do you think is the most positive result of the EU?



3. EUROPE 2020

QB1. Thinking about each of the following objectives to be reached by 2020 in the EU, would you say that it is too ambitious, about right or too modest?



THE KEY INDICATORS RESULTS FOR BELGIUM

