

## Standard EB 83

EU28 

Number of interviews:  
27.758

Fieldwork:  
16/05-27/05/2015

AT 

Number of interviews:  
1.032

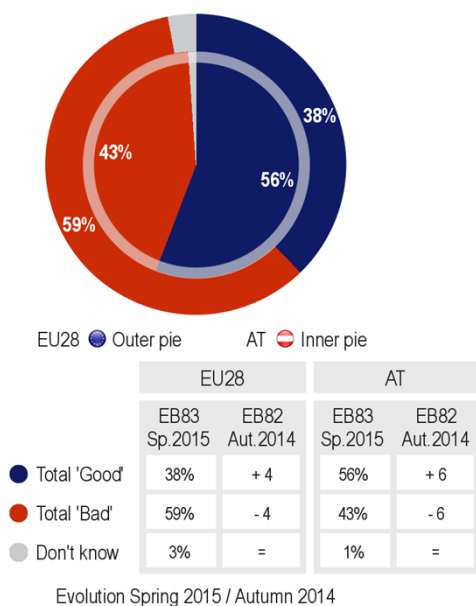
Fieldwork:  
16/05-27/05/2015

Methodology: face-to-face

## 1. LIFE IN THE EUROPEAN UNION

### QA1a.1. How would you judge the current situation in each of the following?


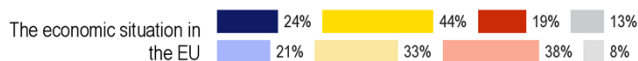
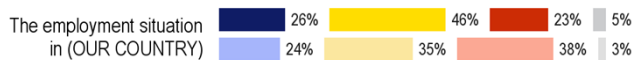
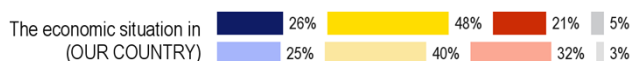
The situation of the (NATIONALITY) economy



### QA1a. How would you judge the current situation in each of the following?



### QA2a. What are your expectations for the next twelve months: will the next twelve months be better, worse or the same, when it comes to...?



### Evolution Spring 2015 / Autumn 2014

### QA2a.2. What are your expectations for the next twelve months: will the next twelve months be better, worse or the same, when it comes to...?

The economic situation in (OUR COUNTRY)

	EU28		AT	
	EB83	EB83-EB82	EB83	EB83-EB82
Better	26%	+ 4	25%	+ 3
Same	48%	+ 3	40%	- 5
Worse	21%	- 7	32%	+ 2
Don't know	5%	=	3%	=

## THE KEY INDICATORS RESULTS FOR AUSTRIA



## Standard EB 83

EU28 

Number of interviews:  
27.758

Fieldwork:  
16/05-27/05/2015

AT 

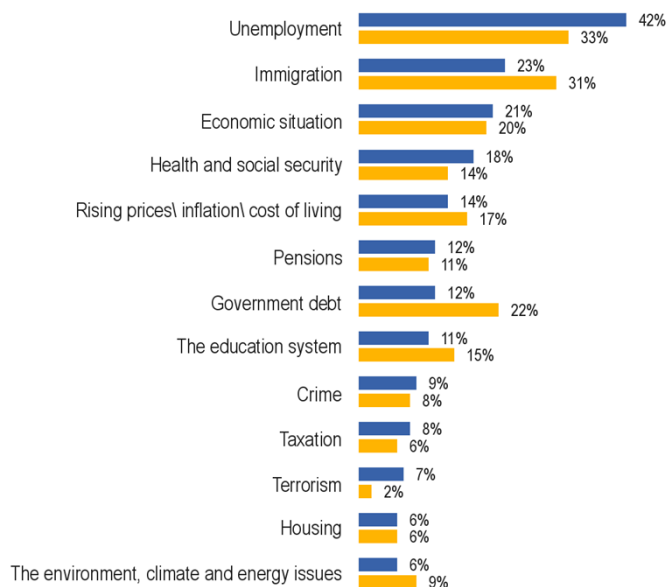
Number of interviews:  
1.032

Fieldwork:  
16/05-27/05/2015

Methodology: face-to-face

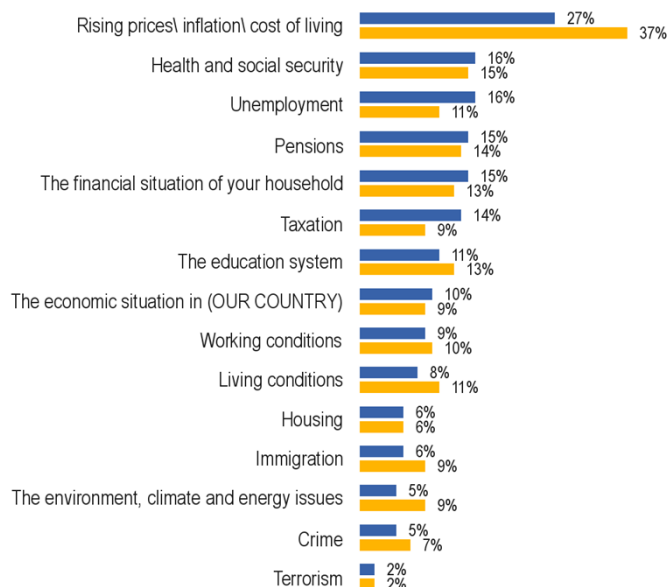
## 1. LIFE IN THE EUROPEAN UNION

### QA3a. What do you think are the two most important issues facing (OUR COUNTRY) at the moment?



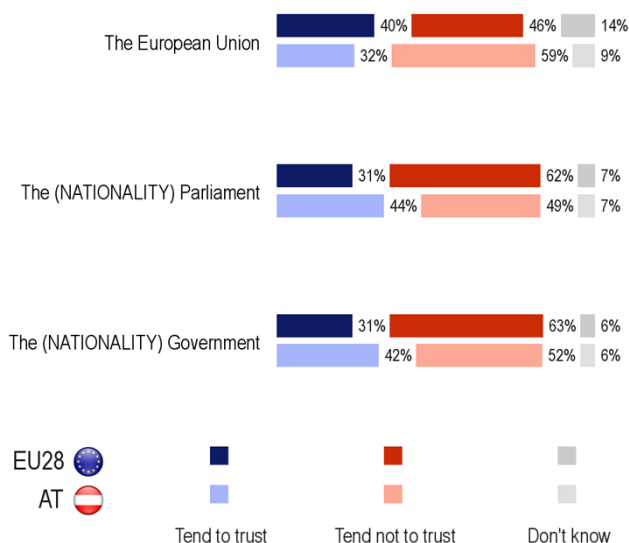
 EU28  
 AT

### QA4a. And personally, what are the two most important issues you are facing at the moment?



 EU28  
 AT

### QA8a. I would like to ask you a question about how much trust you have in certain institutions. For each of the following institutions, please tell me if you tend to trust it or tend not to trust it.



### Evolution Spring 2015 / Autumn 2014

### QA8a.8. I would like to ask you a question about how much trust you have in certain institutions. For each of the following institutions, please tell me if you tend to trust it or tend not to trust it.

		EU28		AT	
		EB83	EB83-EB82	EB83	EB83-EB82
The European Union	Tend to trust	40%	+ 3	32%	- 10
	Tend not to trust	46%	- 4	59%	+ 10
		14%	+ 1	9%	=

## THE KEY INDICATORS RESULTS FOR AUSTRIA



## Standard EB 83

EU28 

Number of interviews:  
27.758

Fieldwork:  
16/05-27/05/2015

AT 

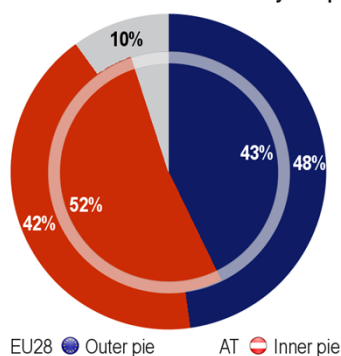
Number of interviews:  
1.032

Fieldwork:  
16/05-27/05/2015

Methodology: face-to-face

## 1. LIFE IN THE EUROPEAN UNION

**QC1. Some analysts say that the impact of the economic crisis on the job market has already reached its peak and things will recover little by little. Others, on the contrary, say that the worst is still to come. Which of the two statements is closer to your opinion?**

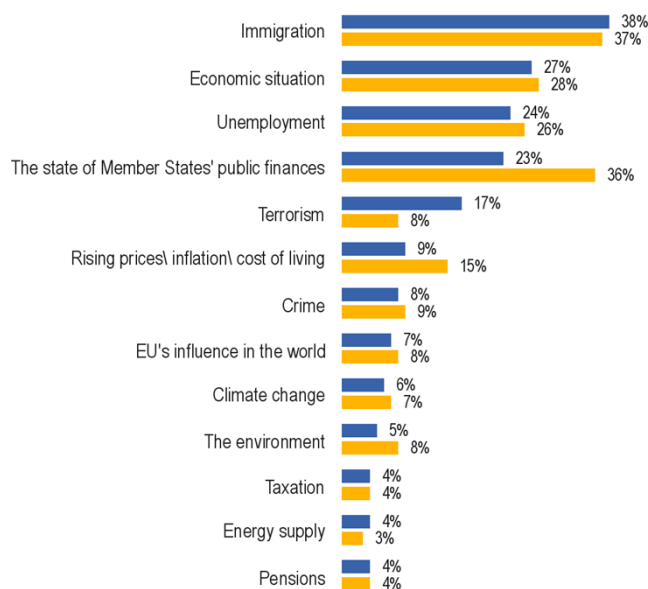


- The impact of the crisis on jobs has already reached its peak
- The worst is still to come
- Don't know

EU28		AT	
EB83 Sp.2015	EB82 Aut.2014	EB83 Sp.2015	EB82 Aut.2014
48%	+ 4	43%	- 5
42%	- 4	52%	+ 5
10%	=	5%	=

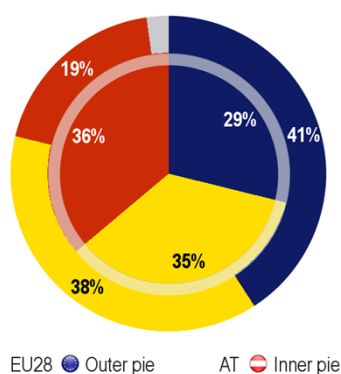
Evolution Spring 2015 / Autumn 2014

**QA5. What do you think are the two most important issues facing the EU at the moment?**



EU28  
AT

**QA9. In general, does the EU conjure up for you a very positive, fairly positive, neutral, fairly negative or very negative image?**



- Total 'Positive'
- Neutral
- Total 'Negative'
- Don't know

EU28		AT	
EB83 Sp.2015	EB82 Aut.2014	EB83 Sp.2015	EB82 Aut.2014
41%	+ 2	29%	- 2
38%	+ 1	35%	+ 3
19%	- 3	36%	=
2%	=	0%	- 1

Evolution Spring 2015 / Autumn 2014

**QA9. In general, does the EU conjure up for you a very positive, fairly positive, neutral, fairly negative or very negative image?**

Total 'Positive'

EU28

AT

TOTAL	41%	29%
-------	-----	-----



Age

Age	EU28 (%)	AT (%)
15-24	48%	36%
25-39	44%	35%
40-54	41%	26%
55 +	36%	24%



Education (End of)

Education (End of)	EU28 (%)	AT (%)
15-	26%	16%
16-19	38%	28%
20+	49%	35%
Still studying	55%	56%

Socio-demographic breakdown

## THE KEY INDICATORS RESULTS FOR AUSTRIA



## Standard EB 83

EU28 

Number of interviews:  
27.758

Fieldwork:  
16/05-27/05/2015

AT 

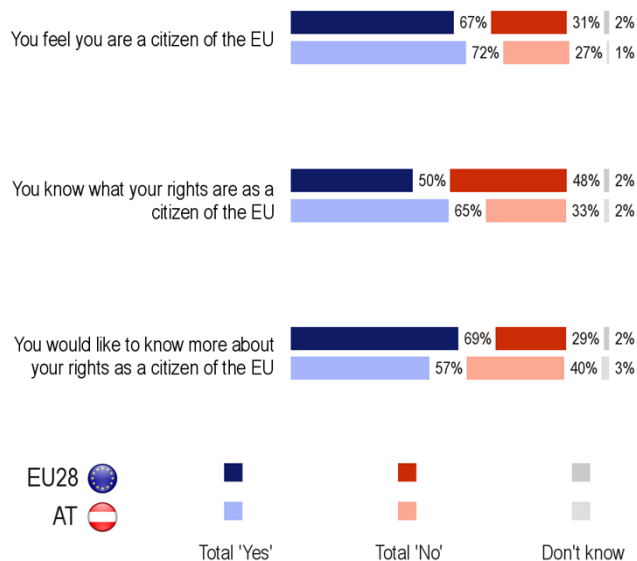
Number of interviews:  
1.032

Fieldwork:  
16/05-27/05/2015

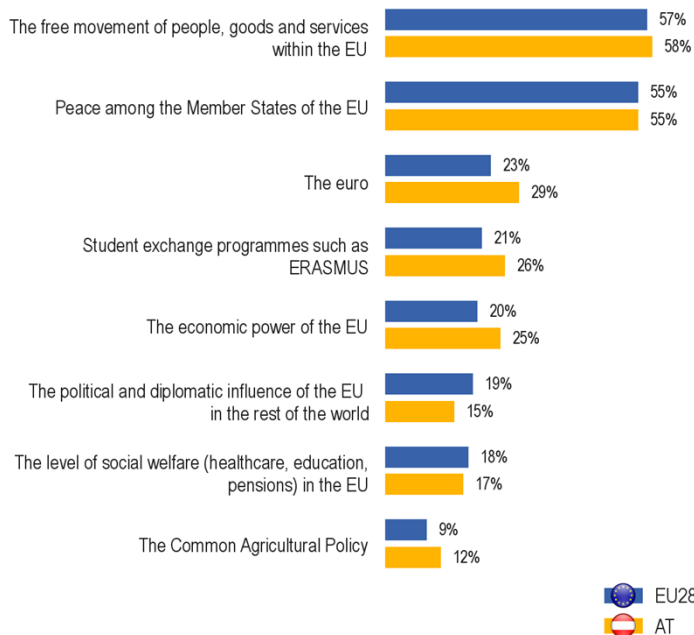
Methodology: face-to-face

## 2. EUROPEAN UNION CITIZENSHIP

**QD1. For each of the following statements, please tell me to what extent it corresponds or not to your own opinion.**

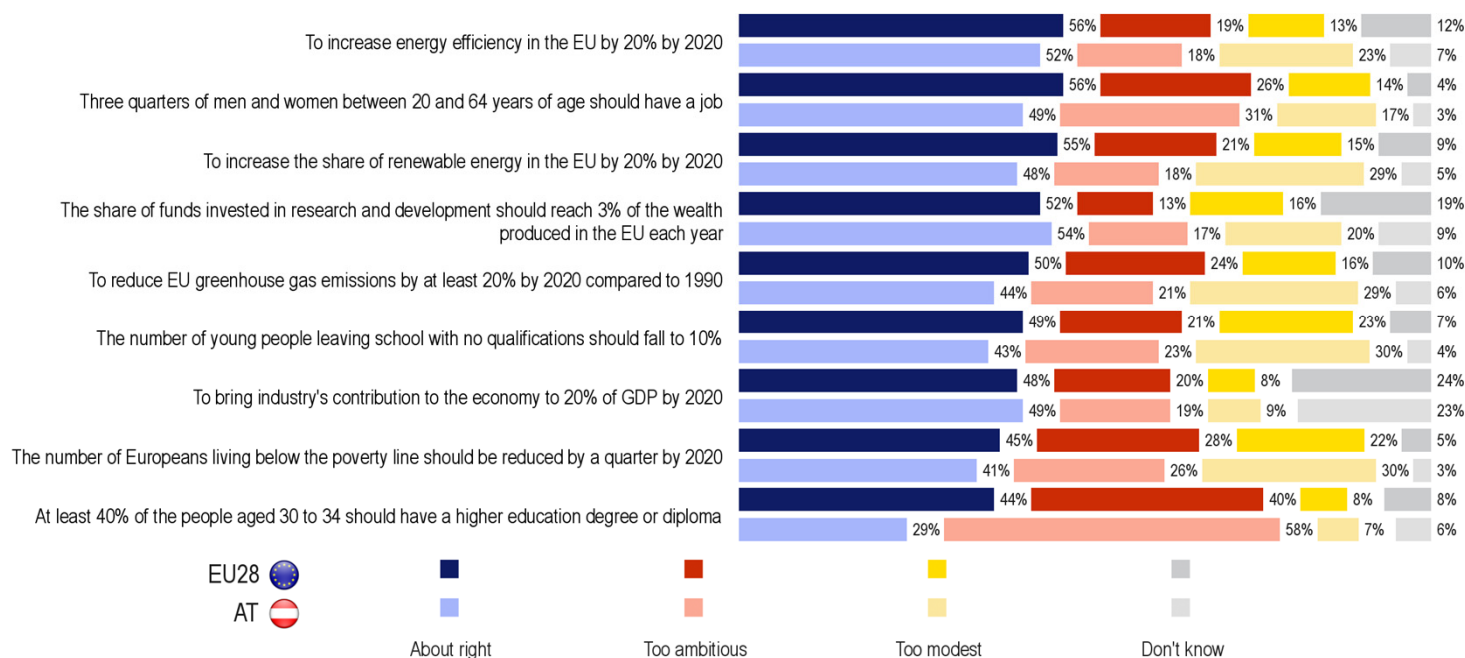


**QD3T. Which of the following do you think is the most positive result of the EU?**



## 3. EUROPE 2020

**QB1. Thinking about each of the following objectives to be reached by 2020 in the EU, would you say that it is too ambitious, about right or too modest?**



## THE KEY INDICATORS RESULTS FOR AUSTRIA

