

Standard EB 82

EU28 

Number of interviews:
27.901

Fieldwork:
8-17/11/2014

EE 

Number of interviews:
1.002

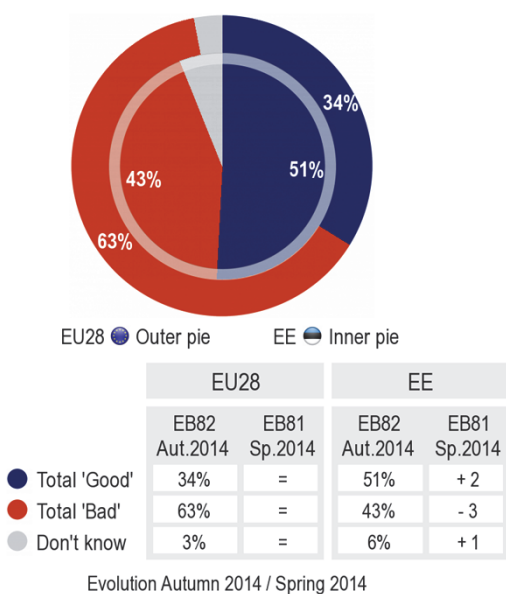
Fieldwork:
8-17/11/2014

Methodology: face-to-face

1. LIFE IN THE EUROPEAN UNION

QA1a.1. How would you judge the current situation in each of the following?

The situation of the (NATIONALITY) economy



QA1a. How would you judge the current situation in each of the following?

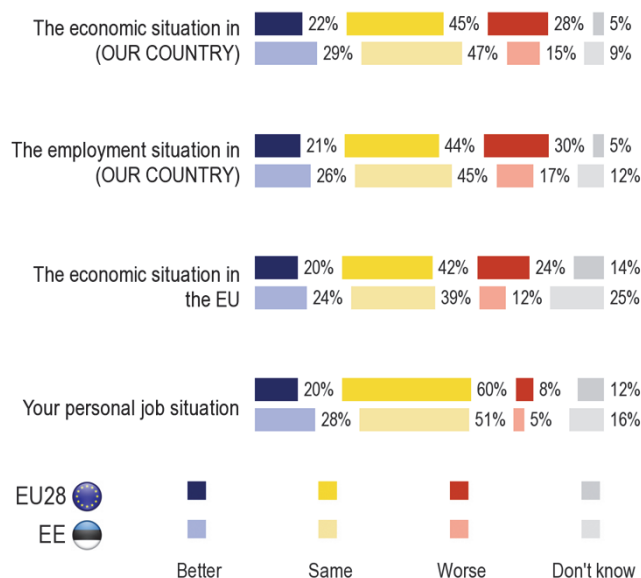
The financial situation of your household



Your personal job situation



QA2a. What are your expectations for the next twelve months: will the next twelve months be better, worse or the same, when it comes to...?



Evolution Autumn 2014 / Spring 2014

QA2a.2. What are your expectations for the next twelve months: will the next twelve months be better, worse or the same, when it comes to...?

The economic situation in (OUR COUNTRY)

	EU28		EE	
	EB82	EB82-EB81	EB82	EB82-EB81
Better	22%	- 2	29%	+ 3
Same	45%	- 2	47%	- 2
Worse	28%	+ 5	15%	- 1
Don't know	5%	- 1	9%	=

THE KEY INDICATORS RESULTS FOR ESTONIA



Standard EB 82

EU28 

Number of interviews:
27.901

Fieldwork:
8-17/11/2014

EE 

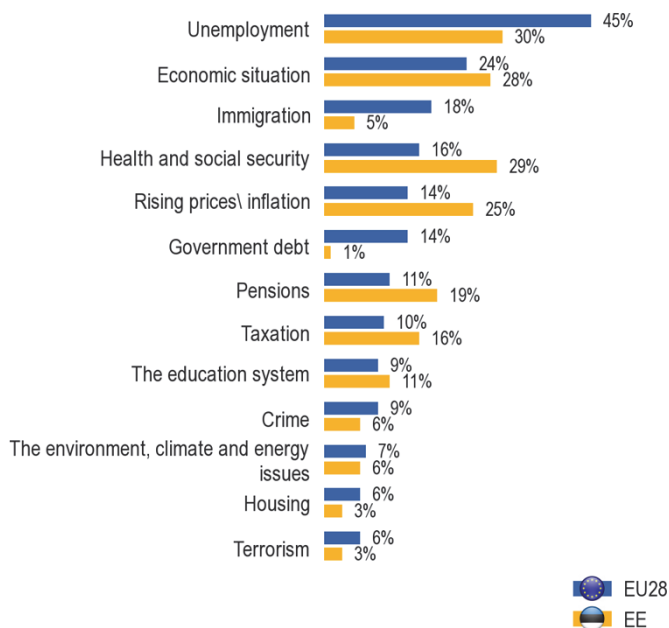
Number of interviews:
1.002

Fieldwork:
8-17/11/2014

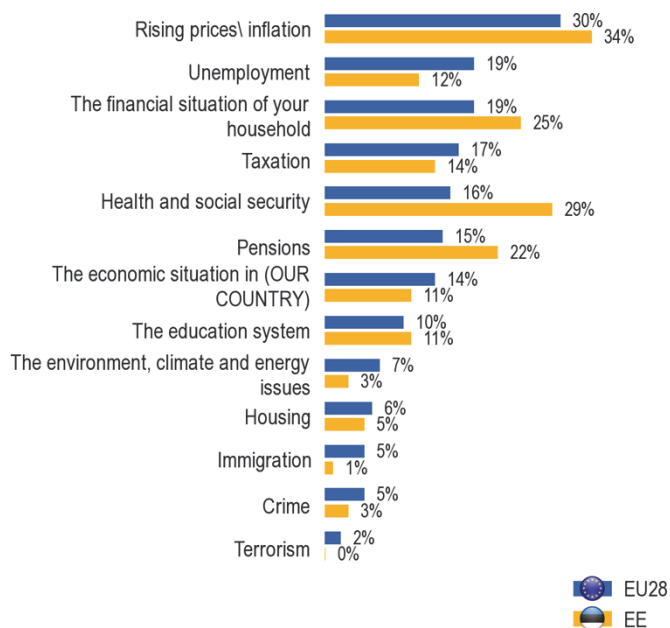
Methodology: face-to-face

1. LIFE IN THE EUROPEAN UNION

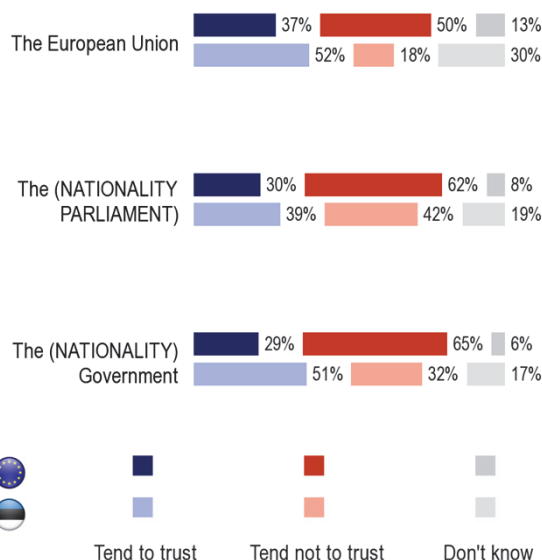
QA3a. What do you think are the two most important issues facing (OUR COUNTRY) at the moment?



QA4a. And personally, what are the two most important issues you are facing at the moment?



QA8a. I would like to ask you a question about how much trust you have in certain media and institutions. For each of the following media and institutions, please tell me if you tend to trust it or tend not to trust it.



Evolution Autumn 2014 / Spring 2014

QA8a.13. I would like to ask you a question about how much trust you have in certain media and institutions. For each of the following media and institutions, please tell me if you tend to trust it or tend not to trust it.

		EU28		EE	
		EB82	EB82-EB81	EB82	EB82-EB81
Tend to trust		37%	+ 6	52%	+ 2
Tend not to trust		50%	- 6	18%	- 9
Don't know		13%	=	30%	+ 7

THE KEY INDICATORS RESULTS FOR ESTONIA



Standard EB 82

EU28 

Number of interviews:
27.901

Fieldwork:
8-17/11/2014

EE 

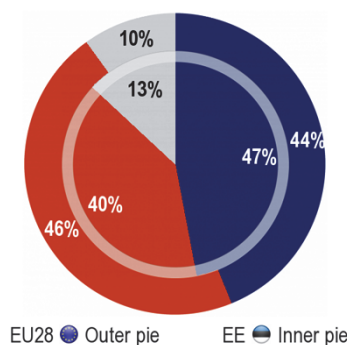
Number of interviews:
1.002

Fieldwork:
8-17/11/2014

Methodology: face-to-face

1. LIFE IN THE EUROPEAN UNION

QC1. Some analysts say that the impact of the economic crisis on the job market has already reached its peak and things will recover little by little. Others, on the contrary, say that the worst is still to come. Which of the two statements is closer to your opinion?

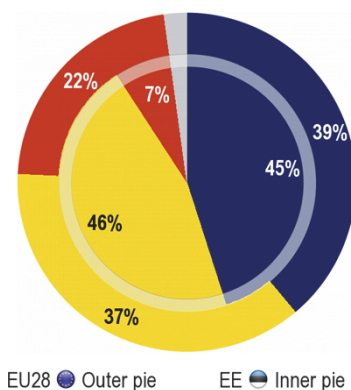


● The impact of the crisis on jobs has already reached its peak
● The worst is still to come
● Don't know

EU28		EE	
EB82	EB81	EB82	EB81
Aut.2014	Sp.2014	Aut.2014	Sp.2014
44%	- 3	47%	- 1
46%	+ 2	40%	- 3
10%	+ 1	13%	+ 4

Evolution Autumn 2014 / Spring 2014

QA9. In general, does the EU conjure up for you a very positive, fairly positive, neutral, fairly negative or very negative image?



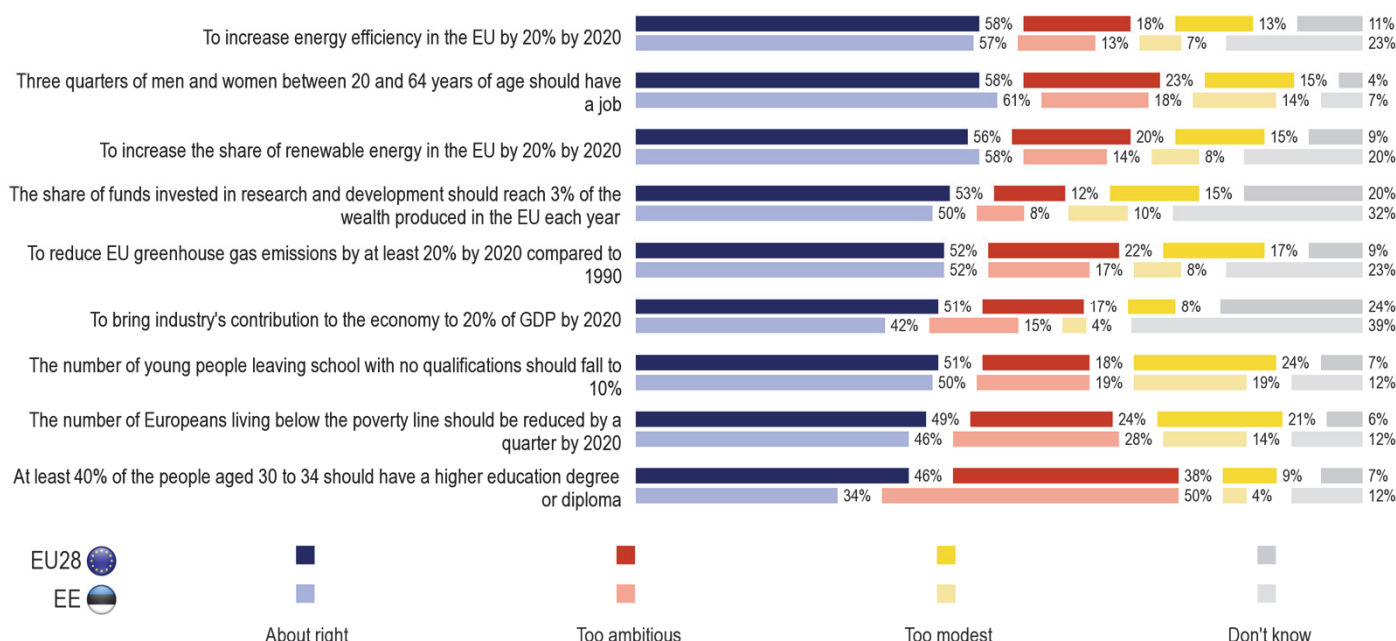
● Total 'Positive'
● Neutral
● Total 'Negative'
● Don't know

EU28		EE	
EB82	EB81	EB82	EB81
Aut.2014	Sp.2014	Aut.2014	Sp.2014
39%	+ 4	45%	+ 1
37%	- 1	46%	+ 1
22%	- 3	7%	- 3
2%	=	2%	+ 1

Evolution Autumn 2014 / Spring 2014

2. EUROPE 2020

QB2. Thinking about each of the following objectives to be reached by 2020 in the EU, would you say that it is too ambitious, about right or too modest?



THE KEY INDICATORS RESULTS FOR ESTONIA



Standard EB 82

EU28 

Number of interviews:
27.901

Fieldwork:
8-17/11/2014

EE 

Number of interviews:
1.002

Fieldwork:
8-17/11/2014

Methodology: face-to-face

3. EUROPEAN UNION CITIZENSHIP

QD2. For each of the following statements, please tell me to what extent it corresponds or not to your own opinion.

You feel you are a citizen of the EU

EU28	63%	35%	2%
EE	78%	20%	2%

You know what your rights are as a citizen of the EU

EU28	47%	51%	2%
EE	59%	39%	2%

You would like to know more about your rights as a citizen of the EU

EU28	68%	29%	3%
EE	73%	23%	4%

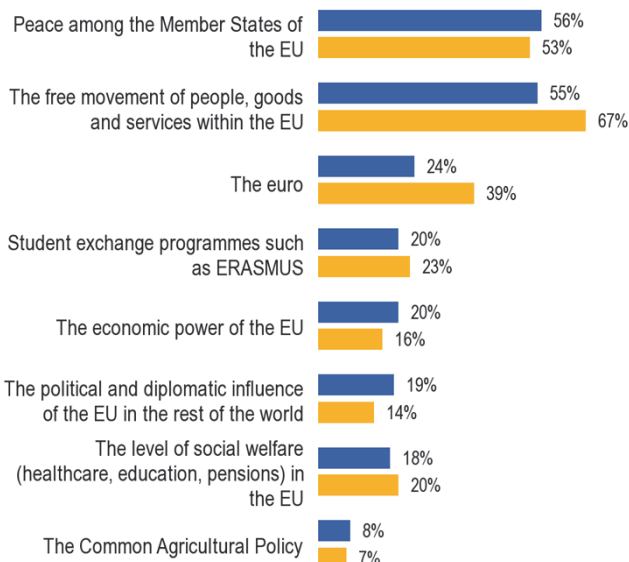
EU28 
EE 

Total 'Yes'

Total 'No'

Don't know

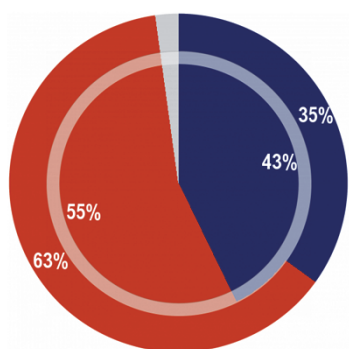
QD4T. Which of the following do you think is the most positive result of the EU?



EU28 
EE 

4. MEDIA USE IN THE EUROPEAN UNION

QE2. And overall, to what extent do you think that you are well informed or not about European matters?



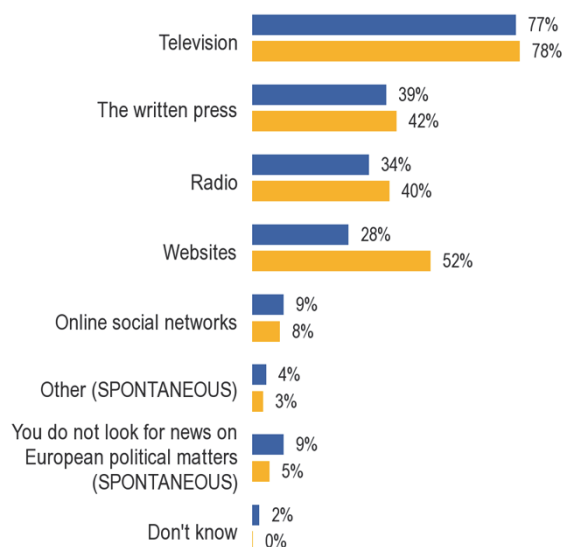
EU28  Outer pie EE  Inner pie

EU28		EE	
EB82 Aut.2014	EB80 Aut.2013	EB82 Aut.2014	EB80 Aut.2013
35%	+ 6	43%	+ 7
63%	- 6	55%	- 9
2%	=	2%	+ 2

● Total 'Well informed'
● Total 'Not well informed'
● Don't know

Evolution Autumn 2014 / Autumn 2013

QE5T. Where do you get most of your news on European political matters? Firstly? And then?



EU28 
EE 

THE KEY INDICATORS RESULTS FOR ESTONIA

