

Standard EB 81

EU28 

Number of interviews:
28.004

Fieldwork:
31/05-14/06/2014

IS 

Number of interviews:
501

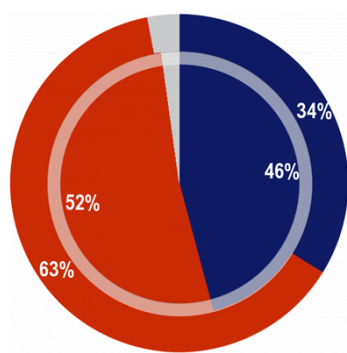
Fieldwork:
31/05-9/06/2014

Methodology: face-to-face

1. The economic situation

QA2a.1. How would you judge the current situation in each of the following?

The situation of the (NATIONALITY) economy



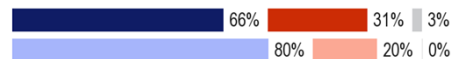
EU28  Outer pie IS  Inner pie

	EU28		IS	
	EB81 Sp.2014	EB80 Aut. 2013	EB81 Sp.2014	EB80 Aut. 2013
Total 'Good'	34%	+ 3	46%	+ 23
Total 'Bad'	63%	- 5	52%	- 24
Don't know	3%	+ 2	2%	+ 1

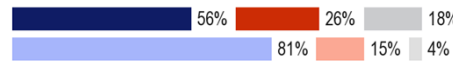
Evolution Spring 2014 / Autumn 2013

QA2a. How would you judge the current situation in each of the following?

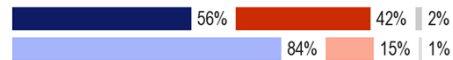
The financial situation of your household



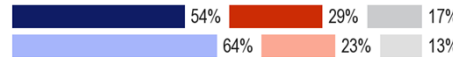
Your personal job situation



The quality of life in (OUR COUNTRY)



The quality of life in the EU



EU28 
IS 

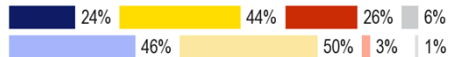
Total 'Good' Total 'Bad' Don't know

QA3a. What are your expectations for the next twelve months: will the next twelve months be better, worse or the same, when it comes to...?

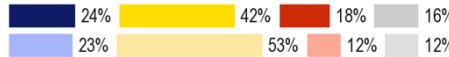
The economic situation in (OUR COUNTRY)



The employment situation in (OUR COUNTRY)



The economic situation in the EU



Your personal job situation



EU28 
IS 

Better Same Worse Don't know

Evolution Spring 2014 / Autumn 2013

QA3a.2. What are your expectations for the next twelve months: will the next twelve months be better, worse or the same, when it comes to...?

The economic situation in (OUR COUNTRY)

	EU28		IS	
	EB81	EB81 - EB80	EB81	EB81 - EB80
Better	24%	+ 3	43%	+ 16
Same	47%	+ 2	49%	- 4
Worse	23%	- 7	7%	- 12
Don't know	6%	+ 2	1%	=

THE KEY INDICATORS RESULTS FOR ICELAND



Standard EB 81

EU28 

Number of interviews:
28.004

Fieldwork:
31/05-14/06/2014

IS 

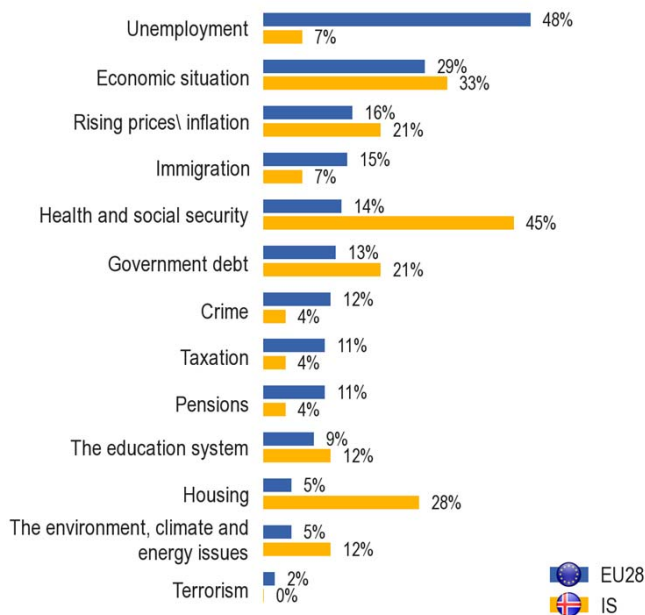
Number of interviews:
501

Fieldwork:
31/05-9/06/2014

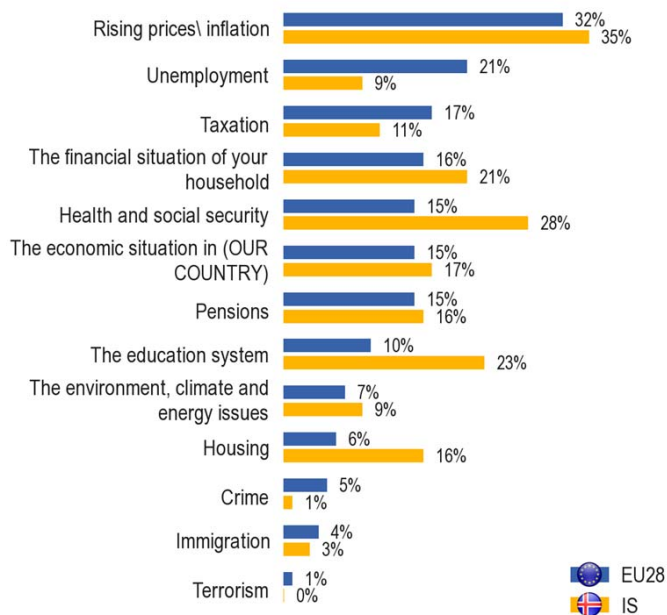
Methodology: face-to-face

2. Political issues

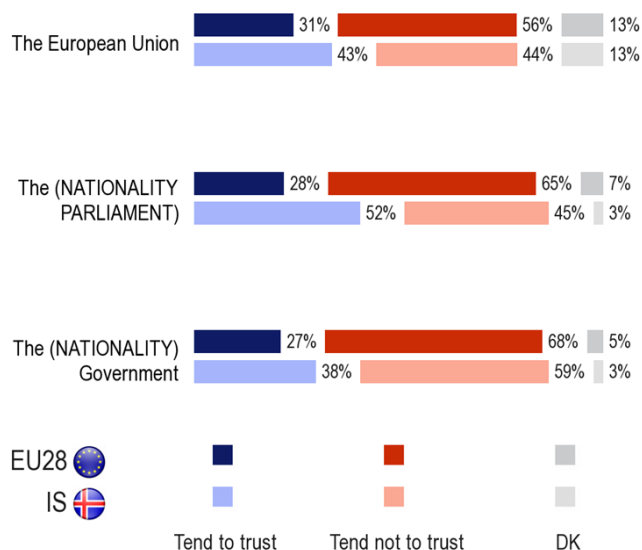
QA4a. What do you think are the two most important issues facing (OUR COUNTRY) at the moment?



QA5a. And personally, what are the two most important issues you are facing at the moment?



QA9. I would like to ask you a question about how much trust you have in certain media and institutions. For each of the following media and institutions, please tell me if you tend to trust it or tend not to trust it.



Evolution Spring 2014 - Autumn 2013

QA9.4. I would like to ask you a question about how much trust you have in certain media and institutions. For each of the following media and institutions, please tell me if you tend to trust it or tend not to trust it.

	EU		IS	
	EB81	EB81 - EB80	EB81	EB81 - EB80
Tend to trust	31%	=	43%	+ 3
Tend not to trust	56%	- 2	44%	- 5
Don't know	13%	+ 2	13%	+ 2

THE KEY INDICATORS RESULTS FOR ICELAND



Standard EB 81

EU28 

Number of interviews:
28.004

Fieldwork:
31/05-14/06/2014

IS 

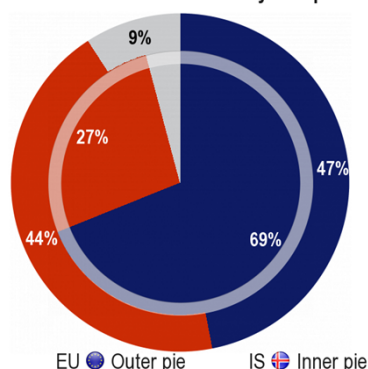
Number of interviews:
501

Fieldwork:
31/05-9/06/2014

Methodology: face-to-face

3. The crisis

QC1. Some analysts say that the impact of the economic crisis on the job market has already reached its peak and things will recover little by little. Others, on the contrary, say that the worst is still to come. Which of the two statements is closer to your opinion?



- The impact of the crisis on jobs has already reached its peak
- The worst is still to come
- Don't know

Evolution Spring 2014 / Autumn 2013

EU		IS	
EB81 Sp.2014	EB80 Aut.2013	EB81 Sp.2014	EB80 Aut.2013
47%	+ 7	69%	+ 11
44%	- 6	27%	- 11
9%	- 1	4%	=

QC1. Some analysts say that the impact of the economic crisis on the job market has already reached its peak and things will recover little by little. Others, on the contrary, say that the worst is still to come. Which of the two statements is closer to your opinion?

The impact of the crisis on jobs has already reached its peak

EU28 

IS 

TOTAL	EU28	IS
	47%	69%



Age

Age	EU28	IS
15-24	48%	77%
25-39	48%	68%
40-54	47%	69%
55 +	44%	64%

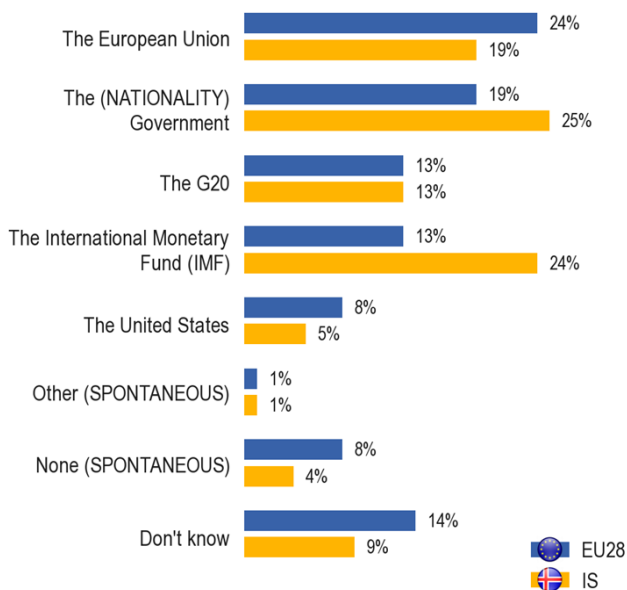


Education (End of)

Education (End of)	EU28	IS
15-	39%	49%
16-19	43%	64%
20+	54%	71%
Still studying	53%	71%

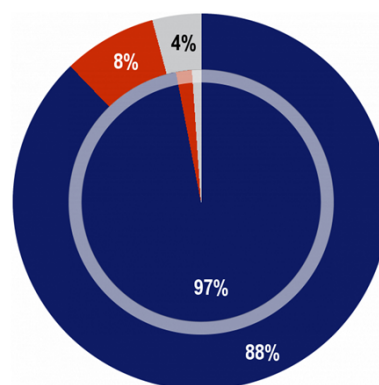
Socio-demographic breakdown

QC2a. In your opinion, which of the following is best able to take effective actions against the effects of the financial and economic crisis?



QC3.1. For each of the following statements, please tell me whether you totally agree, tend to agree, tend to disagree or totally disagree.

(OUR COUNTRY) needs reforms to face the future



● Total 'Agree'

● Total 'Disagree'

● Don't know

EU28 ● Outer pie

IS ● Inner pie

THE KEY INDICATORS RESULTS FOR ICELAND



Standard EB 81

EU28 

Number of interviews:
28.004

Fieldwork:
31/05-14/06/2014

IS 

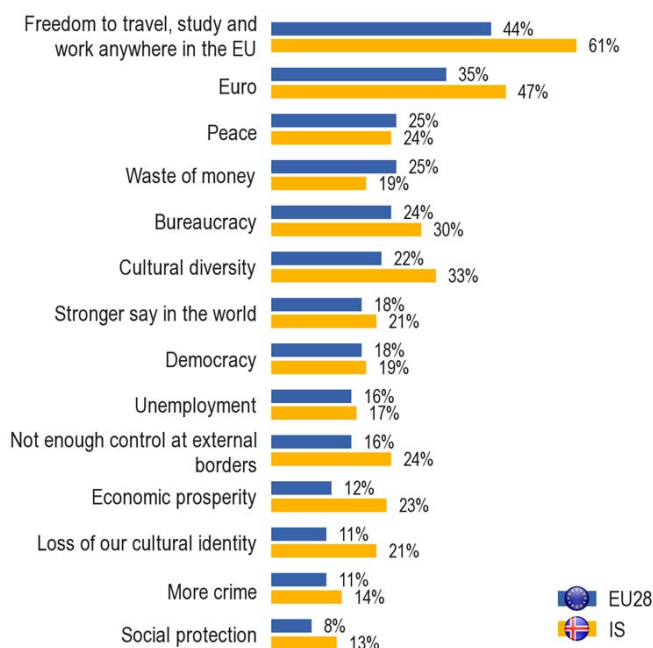
Number of interviews:
501

Fieldwork:
31/05-9/06/2014

Methodology: face-to-face

4. The European Union

QA11. What does the EU mean to you personally?

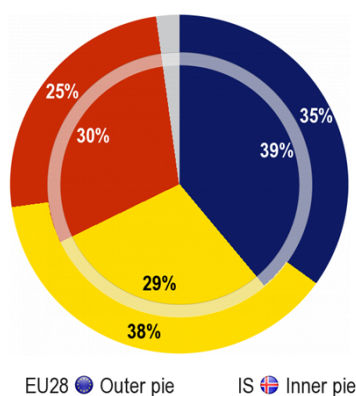



Evolution Spring 2014 / Autumn 2013

QA11. What does the EU mean to you personally?

	EU		IS	
	EB81	EB81 - EB80	EB81	EB81 - EB80
Freedom to travel, study and work anywhere in the EU	44%	+ 1	61%	+ 4
Euro	35%	+ 3	47%	+ 2
Peace	25%	=	24%	+ 1
Waste of money	25%	- 2	19%	- 3
Bureaucracy	24%	=	30%	+ 2
Cultural diversity	22%	+ 3	33%	+ 2
Democracy	18%	- 1	19%	+ 3
Stronger say in the world	18%	+ 1	21%	- 2
Unemployment	16%	- 3	17%	+ 1
Not enough control at external borders	16%	=	24%	+ 2
Economic prosperity	12%	=	23%	+ 1
More crime	11%	- 2	14%	- 1
Loss of our cultural identity	11%	- 1	21%	+ 4
Social protection	8%	- 1	13%	+ 1

QA10. In general, does the EU conjure up for you a very positive, fairly positive, neutral, fairly negative or very negative image?



EU28  Outer pie IS  Inner pie

● Total 'Positive'
● Neutral
● Total 'Negative'
● Don't know

	EU28		IS	
	EB81 Sp.2014	EB80 Aut.2013	EB81 Sp.2014	EB80 Aut.2013
Total 'Positive'	35%	+ 4	39%	+ 1
Neutral	38%	- 1	29%	=
Total 'Negative'	25%	- 3	30%	- 2
Don't know	2%	=	2%	+ 1

Evolution Spring 2014 / Autumn 2013

QA10. In general, does the EU conjure up for you a very positive, fairly positive, neutral, fairly negative or very negative image?

Total 'Positive'

 EU28

 IS

TOTAL	EU28	IS
	35%	39%



Age

Age	EU28	IS
15-24	45%	38%
25-39	37%	40%
40-54	31%	44%
55 +	31%	37%



Education (End of)

Education (End of)	EU28	IS
15-	23%	38%
16-19	31%	31%
20+	43%	45%
Still studying	52%	32%

Socio-demographic breakdown

THE KEY INDICATORS RESULTS FOR ICELAND

