

Standard EB 81

EU27



Number of interviews:
28.004

Fieldwork:
31/05-14/06/2013

CY (tcc)

Number of interviews:
500

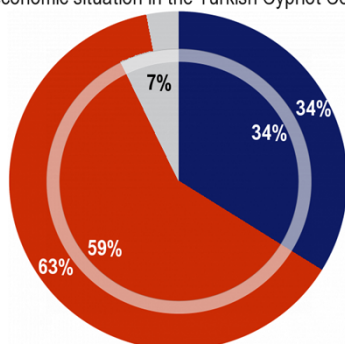
Fieldwork:
31/05-9/06/2013

Methodology: face-to-face

1. The economic situation

QA2b.1. How would you judge the current situation in each of the following?

The economic situation in the Turkish Cypriot Community



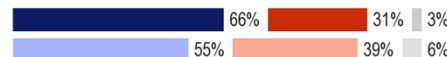
	EU28		CY (tcc)	
	EB81 Sp.2014	EB80 Aut.2013	EB81 Sp.2014	EB80 Aut.2013
Total 'Good'	34%	+ 3	34%	+ 15
Total 'Bad'	63%	- 5	59%	- 21
DK	3%	+ 2	7%	+ 6

Evolution Spring 2014 / Autumn 2013

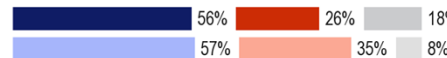
*Elsewhere item worked as follows: 'the (NATIONALITY) economy'

QA2a. How would you judge the current situation in each of the following?

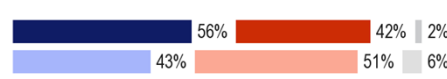
The financial situation of your household



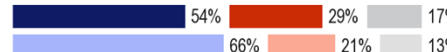
Your personal job situation



The quality of life in the Turkish Cypriot Community*



The quality of life in the EU



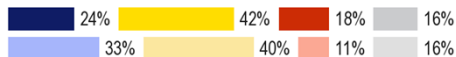
EU28
CY (tcc)



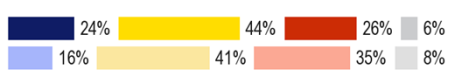
* Elsewhere item worded using '(OUR COUNTRY)' instead of 'the Turkish Cypriot Community'

QA3b. What are your expectations for the next twelve months: will the next twelve months be better, worse or the same, when it comes to...?

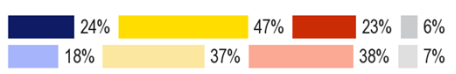
The economic situation in the EU



The employment situation in the Turkish Cypriot Community*



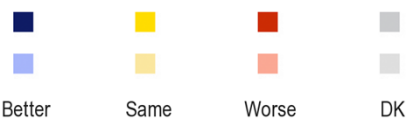
The economic situation in the Turkish Cypriot Community*



Your personal job situation



EU
CY (tcc)



*Elsewhere item worded using '(OUR COUNTRY)' instead of 'the Turkish Cypriot Community'

Evolution Spring 2014 / Autumn 2013

QA3b.2. What are your expectations for the next twelve months: will the next twelve months be better, worse or the same, when it comes to...?

The economic situation in the Turkish Cypriot Community*

	EU28		CY (tcc)	
	EB81	EB81 - EB80	EB81	EB81 - EB80
Better	24%	+ 3	18%	+ 6
Same	47%	+ 2	37%	+ 4
Worse	23%	- 7	38%	- 8
DK	6%	+ 2	7%	- 2

*Elsewhere item worded using '(OUR COUNTRY)' instead of 'The Turkish Cypriot Community'

THE KEY INDICATORS RESULTS FOR THE TURKISH CYPRIOT COMMUNITY

Standard EB 81

EU27



Number of interviews:
28.004

Fieldwork:
31/05-14/06/2013

CY (tcc)

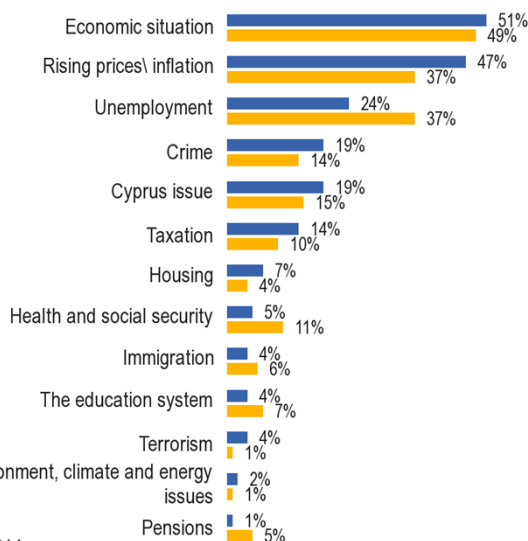
Number of interviews:
500

Fieldwork:
31/05-9/06/2013

Methodology: face-to-face

2. Political issues

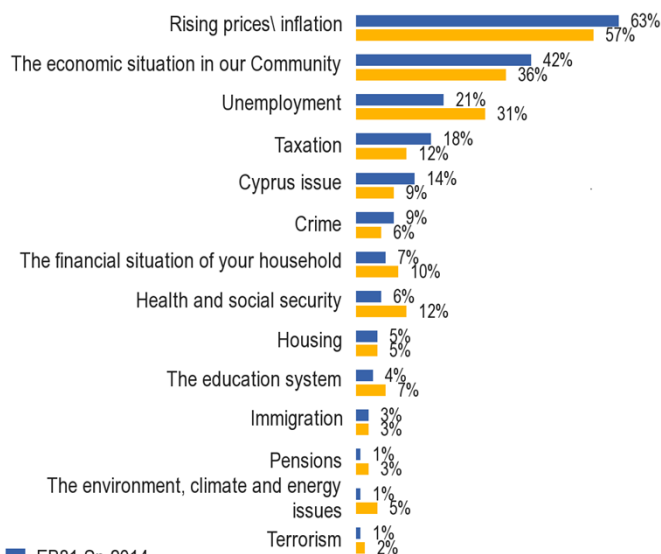
QA4b. What do you think are the two most important issues facing our Community at the moment?



■ EB81 Sp.2014
■ EB80 Aut.2013

CY (tcc)

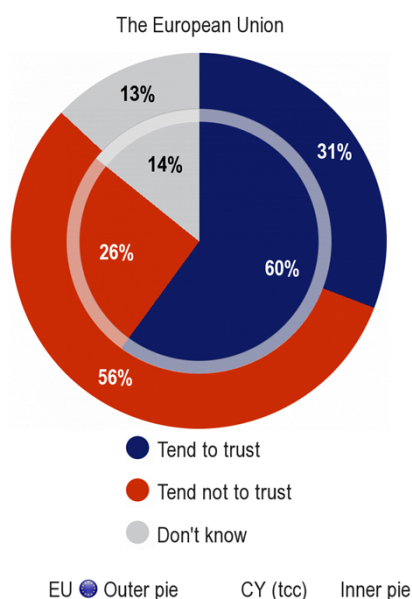
QA5b. And personally, what are the two most important issues you are facing at the moment?



■ EB81 Sp.2014
■ EB80 Aut.2013

CY (tcc)

QA9.4. I would like to ask you a question about how much trust you have in certain media and institutions. For each of the following media and institutions, please tell me if you tend to trust it or tend not to trust it.



Evolution Spring 2014 - Autumn 2013

QA9.4. I would like to ask you a question about how much trust you have in certain media and institutions. For each of the following media and institutions, please tell me if you tend to trust it or tend not to trust it.

The European Union

	EU28		CY (tcc)	
	EB81	EB81 - EB80	EB81	EB81 - EB80
Tend to trust	31%	=	60%	+ 3
Tend not to trust	56%	- 2	26%	- 2
Don't know	13%	+ 2	14%	- 1

Standard EB 81

EU27 

Number of interviews:
28.004

Fieldwork:
31/05-14/06/2013

CY (tcc)

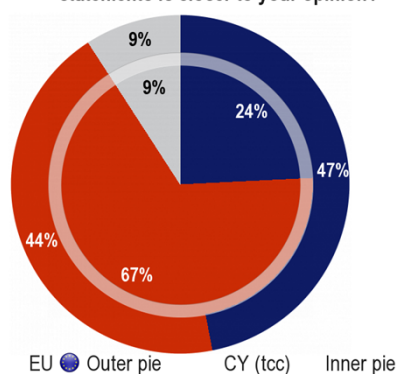
Number of interviews:
500

Fieldwork:
31/05-9/06/2013

Methodology: face-to-face

3. The crisis

QC1. Some analysts say that the impact of the economic crisis on the job market has already reached its peak and things will recover little by little. Others, on the contrary, say that the worst is still to come. Which of the two statements is closer to your opinion?



- The impact of the crisis on jobs has already reached its peak
- The worst is still to come
- Don't know

Evolution Spring 2014 / Autumn 2013

EU		CY (tcc)	
EB81 Sp.2014	EB80 Aut.2013	EB81 Sp.2014	EB80 Aut.2013
47%	+ 7	24%	- 6
44%	- 6	67%	+ 6
9%	- 1	9%	=

QC1. Some analysts say that the impact of the economic crisis on the job market has already reached its peak and things will recover little by little. Others, on the contrary, say that the worst is still to come. Which of the two statements is closer to your opinion?

The impact of the crisis on jobs has already reached its peak

EU28

CY (tcc)

TOTAL	47%	24%
-------	-----	-----



Age

15-24	48%	27%
25-39	48%	21%
40-54	47%	25%
55 +	44%	23%

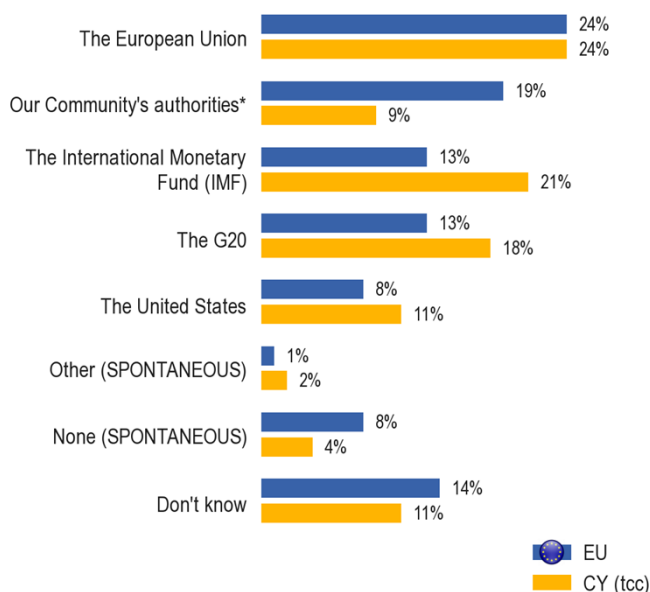


Education (End of)

15-	39%	22%
16-19	43%	22%
20+	54%	29%
Still studying	53%	24%

Socio-demographic breakdown

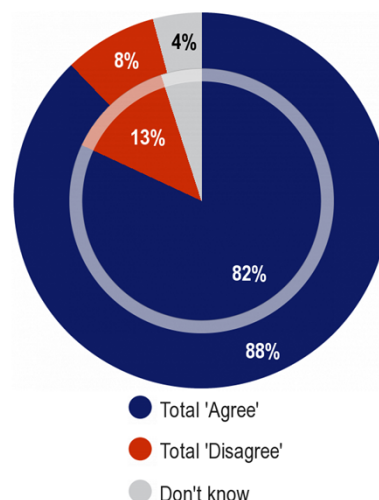
QC2b. In your opinion, which of the following is best able to take effective actions against the effects of the financial and economic crisis?



*Elsewhere item worded as follows: 'The (NATIONALITY) Government'

QC3.1. For each of the following statements, please tell me whether you totally agree, tend to agree, tend to disagree or totally disagree.

The Turkish Cypriot Community* needs reforms to face the future



EU (outer pie) CY (tcc) Inner pie

*Elsewhere item worded using '(OUR COUNTRY)' instead of 'The Turkish Cypriot Community'

THE KEY INDICATORS RESULTS FOR THE TURKISH CYPRIOT COMMUNITY

Standard EB 81



CY (tcc)

Number of interviews:
28.004

Number of interviews:
500

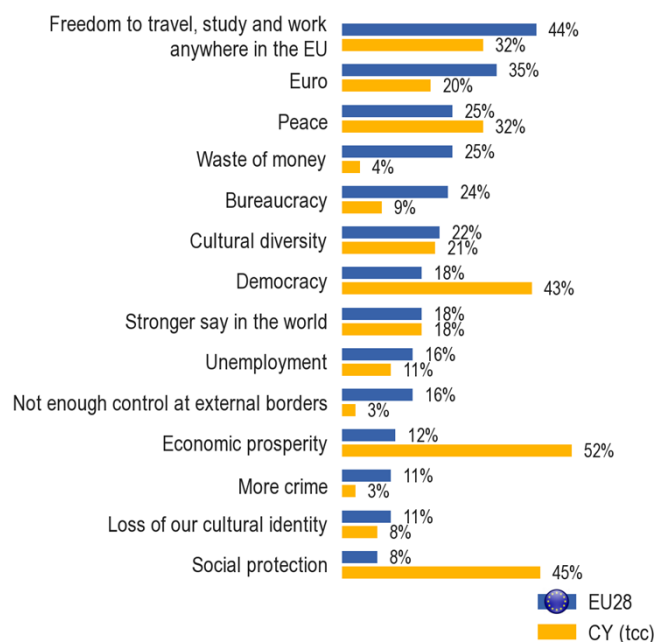
Fieldwork:
31/05-14/06/2013

Fieldwork:
31/05-9/06/2013

Methodology: face-to-face

4. The European Union

QA11. What does the EU mean to you personally?

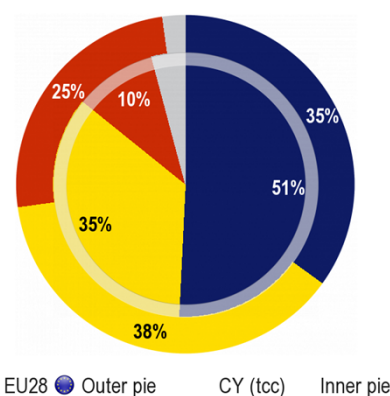


Evolution Spring 2014/ Autumn 2013

QA11. What does the EU mean to you personally?

	EU		CY (tcc)	
	EB81	EB81 - EB80	EB81	EB81 - EB80
Freedom to travel, study and work anywhere in the EU	44%	+ 1	32%	- 5
Euro	35%	+ 3	20%	+ 8
Peace	25%	=	32%	+ 7
Waste of money	25%	- 2	4%	- 1
Bureaucracy	24%	=	9%	+ 3
Cultural diversity	22%	+ 3	21%	+ 1
Democracy	18%	- 1	43%	+ 18
Stronger say in the world	18%	+ 1	18%	- 4
Unemployment	16%	- 3	11%	+ 4
Not enough control at external borders	16%	=	3%	+ 1
Economic prosperity	12%	=	52%	+ 10
More crime	11%	- 2	3%	- 1
Loss of our cultural identity	11%	- 1	8%	+ 1
Social protection	8%	- 1	45%	+ 6

QA10. In general, does the EU conjure up for you a very positive, fairly positive, neutral, fairly negative or very negative image?



EU28 ● Outer pie CY (tcc) Inner pie

● Total 'Positive'
● Neutral
● Total 'Negative'
● Don't know

EU28		CY (tcc)	
EB81 Sp.2014	EB80 Aut.2013	EB81 Sp.2014	EB80 Aut.2013
35%	+ 4	51%	+ 2
38%	- 1	35%	- 1
25%	- 3	10%	+ 1
2%	=	4%	- 2

Evolution Spring 2014 / Autumn 2013

QA10. In general, does the EU conjure up for you a very positive, fairly positive, neutral, fairly negative or very negative image?

Total 'Positive'



EU28

CY (tcc)

TOTAL	35%	51%
-------	-----	-----



Age

15-24	45%	47%
25-39	37%	49%
40-54	31%	49%
55 +	31%	57%



Education (End of)

15-	23%	49%
16-19	31%	48%
20+	43%	57%
Still studying	52%	51%

Socio-demographic breakdown