

Standard EB 80

EU28 

Number of interviews:
27.829

Fieldwork:
2/11-17/11/2013

IS 

Number of interviews:
500

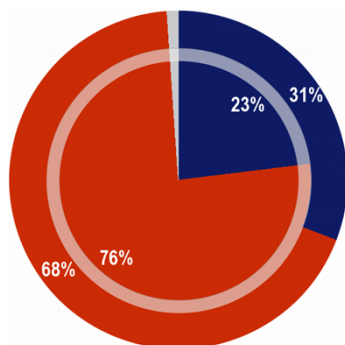
Fieldwork:
2/11-17/11/2013

Methodology: face-to-face

1. The economic situation

QA2a.1. How would you judge the current situation in each of the following?

The situation of the (NATIONALITY) economy



EU28  Outer pie IS  Inner pie

	EU28		IS	
	EB80 Aut.2013	EB79 Sp.2013	EB80 Aut.2013	EB79 Sp.2013
Total 'Good'	31%	+ 5	23%	- 6
Total 'Bad'	68%	- 4	76%	+ 6
Don't know	1%	- 1	1%	=

Evolution Autumn 2013 / Spring 2013

QA2a. How would you judge the current situation in each of the following?



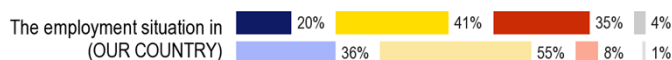
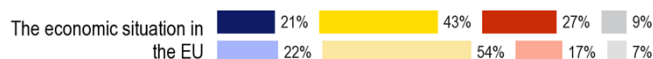
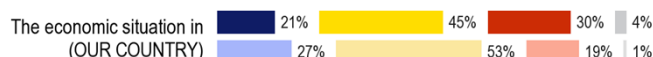
EU28 
IS 

Total 'Good'

Total 'Bad'

Don't know

QA3a. What are your expectations for the next twelve months: will the next twelve months be better, worse or the same, when it comes to...?



EU28 
IS 

Better

Same

Worse

Don't know

Evolution Autumn 2013 / Spring 2013

QA3a.2. What are your expectations for the next twelve months: will the next twelve months be better, worse or the same, when it comes to...?

The economic situation in (OUR COUNTRY)

	EU28		IS	
	EB80	EB80 - EB79	EB80	EB80 - EB79
Better	21%	+ 3	27%	- 19
Same	45%	+ 1	53%	+ 13
Worse	30%	- 4	19%	+ 7
Don't know	4%	=	1%	- 1

THE KEY INDICATORS RESULTS FOR ICELAND



Standard EB 80

EU28 

Number of interviews:
27.829

Fieldwork:
2/11-17/11/2013

IS 

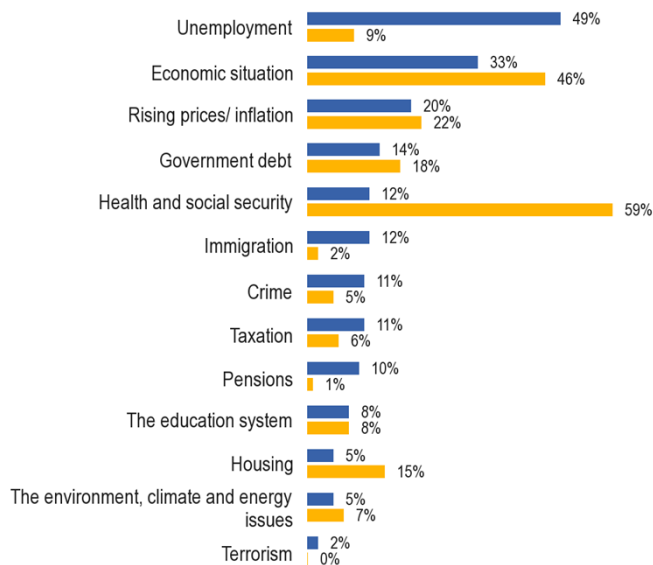
Number of interviews:
500

Fieldwork:
2/11-17/11/2013

Methodology: face-to-face

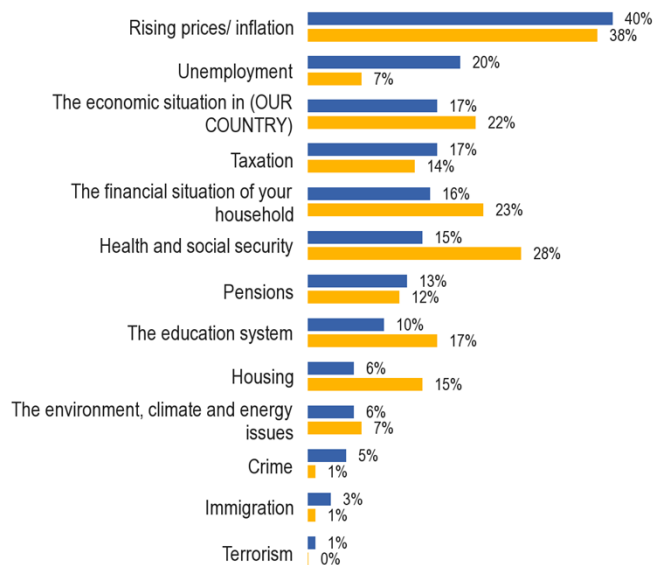
2. Political issues

QA4a. What do you think are the two most important issues facing (OUR COUNTRY) at the moment?



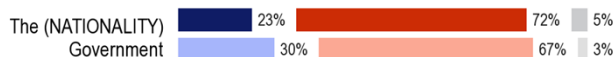
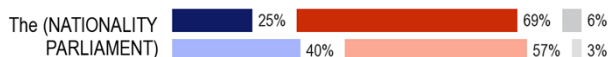
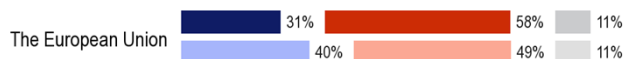
 EU28
 IS

QA5a. And personally, what are the two most important issues you are facing at the moment?



 EU28
 IS

QA10. I would like to ask you a question about how much trust you have in certain media and institutions. For each of the following media and institutions, please tell me if you tend to trust it or tend not to trust it.



EU28 
IS 

Tend to trust Tend not to trust Don't know

Evolution Autumn 2013 / Spring 2013

QA10.8. I would like to ask you a question about how much trust you have in certain media and institutions. For each of the following media and institutions, please tell me if you tend to trust it or tend not to trust it.

The European Union

	EU28		IS	
	EB80	EB80 - EB79	EB80	EB80 - EB79
Tend to trust	31%	=	40%	=
Tend not to trust	58%	- 2	49%	- 3
Don't know	11%	+ 2	11%	+ 3

THE KEY INDICATORS RESULTS FOR ICELAND



Standard EB 80

EU28 

Number of interviews:
27.829

Fieldwork:
2/11-17/11/2013

IS 

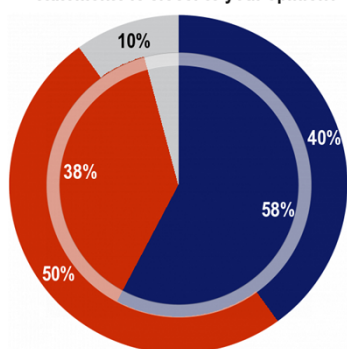
Number of interviews:
500

Fieldwork:
2/11-17/11/2013




Methodology: face-to-face

3. The crisis

QC1. Some analysts say that the impact of the economic crisis on the job market has already reached its peak and things will recover little by little. Others, on the contrary, say that the worst is still to come. Which of the two statements is closer to your opinion?



EU28  Outer pie IS  Inner pie

-  The impact of the crisis on jobs has already reached its peak
-  The worst is still to come
-  Don't know

EU28		IS	
EB80 Aut.2013	EB79 Sp.2013	EB80 Aut.2013	EB79 Sp.2013
40%	+ 4	58%	- 16
50%	- 5	38%	+ 14
10%	+ 1	4%	+ 2

Evolution Autumn 2013 / Spring 2013

QC1. Some analysts say that the impact of the economic crisis on the job market has already reached its peak and things will recover little by little. Others, on the contrary, say that the worst is still to come. Which of the two statements is closer to your opinion?

The impact of the crisis on jobs has already reached its peak

 EU28

 IS

TOTAL	EU28	IS
	40%	58%



Age

Age	EU28	IS
15-24	41%	63%
25-39	43%	64%
40-54	39%	51%
55 +	38%	57%

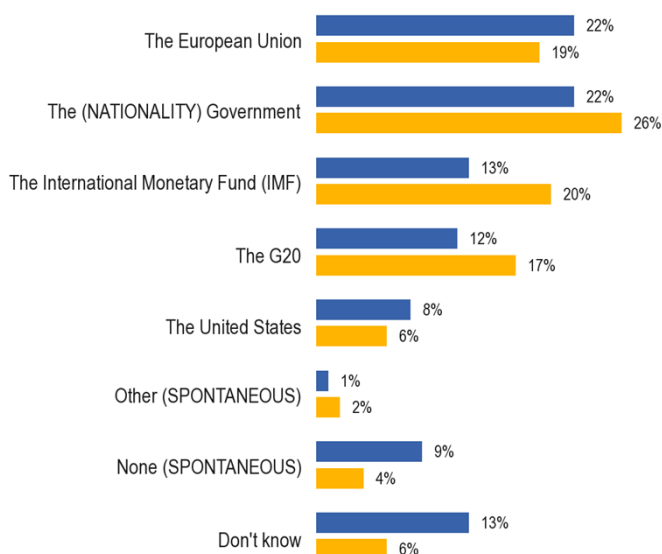


Education (End of)

Education (End of)	EU28	IS
15-	30%	60%
16-19	38%	53%
20+	47%	61%
Still studying	45%	57%

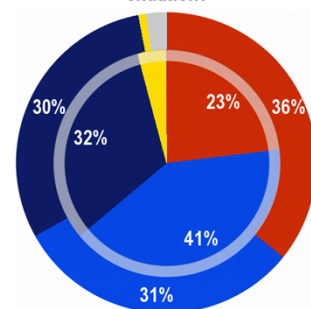
Socio-demographic breakdown

QC3a. In your opinion, which of the following is best able to take effective actions against the effects of the financial and economic crisis?








 EU28
 IS

QC2. Which of the following statements best reflects your household situation?



EU28  Outer pie IS  Inner pie

-  Your current situation does not allow you to make any plan for the future. You live day by day
-  You know what you will be doing in the next six months
-  You have a long-term perspective of what your household will be in the next 1 or 2 years
-  Other
-  Don't know

EU28		IS	
EB80 Aut.2013	EB79 Sp.2013	EB80 Aut.2013	EB79 Sp.2013
36%	+ 1	23%	+ 2
31%	=	41%	+ 8
30%	=	32%	- 12
1%	- 1	4%	+ 2
2%	=	0%	=

Evolution Autumn 2013 / Spring 2013

THE KEY INDICATORS RESULTS FOR ICELAND



Standard EB 80

EU28 

Number of interviews:
27.829

Fieldwork:
2/11-17/11/2013

IS 

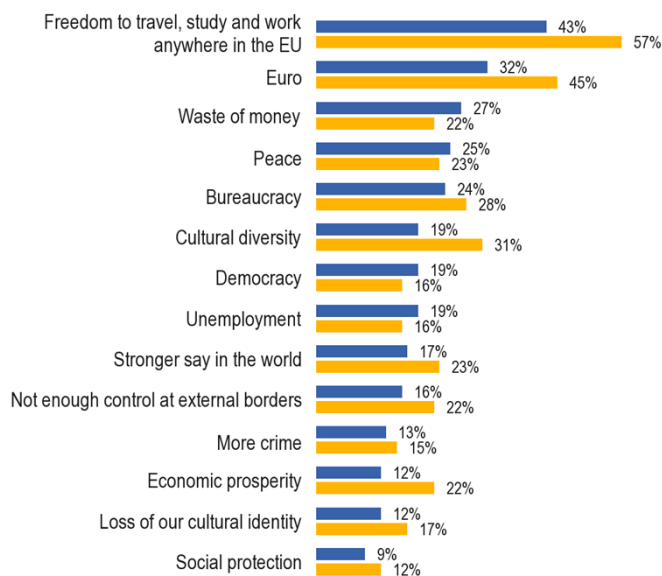
Number of interviews:
500

Fieldwork:
2/11-17/11/2013

Methodology: face-to-face

4. The European Union

QA12. What does the EU mean to you personally?

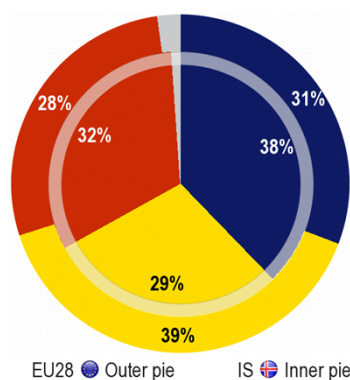


 EU28
 IS

Evolution Autumn 2013 / Spring 2013 QA12. What does the EU mean to you personally?

	EU28		IS	
	EB80	EB80 - EB79	EB80	EB80 - EB79
Freedom to travel, study and work anywhere in the EU	43%	+ 1	57%	+ 2
Euro	32%	- 1	45%	+ 1
Waste of money	27%	=	22%	=
Peace	25%	=	23%	- 1
Bureaucracy	24%	=	28%	- 5
Cultural diversity	19%	=	31%	+ 2
Democracy	19%	=	16%	+ 1
Unemployment	19%	=	16%	- 1
Stronger say in the world	17%	- 1	23%	+ 1
Not enough control at external borders	16%	- 1	22%	- 2
More crime	13%	=	15%	=
Economic prosperity	12%	+ 1	22%	+ 5
Loss of our cultural identity	12%	+ 1	17%	- 8
Social protection	9%	+ 1	12%	=

QA11. In general, does the EU conjure up for you a very positive, fairly positive, neutral, fairly negative or very negative image?



EU28  Outer pie IS  Inner pie

	EU28		IS	
	EB80 Aut.2013	EB79 Sp.2013	EB80 Aut.2013	EB79 Sp.2013
Total 'Positive'	31%	+ 1	38%	+ 5
Neutral	39%	=	29%	+ 1
Total 'Negative'	28%	- 1	32%	- 7
Don't know	2%	=	1%	+ 1

Evolution Autumn 2013 / Spring 2013

QA11. In general, does the EU conjure up for you a very positive, fairly positive, neutral, fairly negative or very negative image?

Total 'Positive'

 EU28

 IS

TOTAL	31%	38%
-------	-----	-----



Age

15-24	39%	43%
25-39	33%	37%
40-54	29%	33%
55 +	27%	40%



Education (End of)

15-	20%	13%
16-19	28%	26%
20+	38%	44%
Still studying	43%	38%

Socio-demographic breakdown

THE KEY INDICATORS RESULTS FOR ICELAND

