

Standard EB 79

EU27 

Number of interviews:
26.605

Fieldwork:
10/05-26/05/2013

RS 

Number of interviews:
1.006

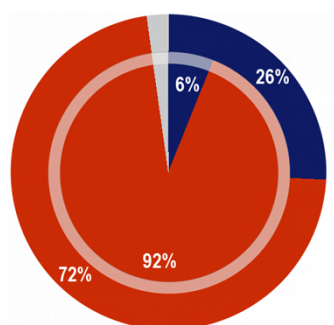
Fieldwork:
11/05-25/05/2013

Methodology: face-to-face

1. The economic situation

QA3a.1. How would you judge the current situation in each of the following?

The situation of the (NATIONALITY) economy



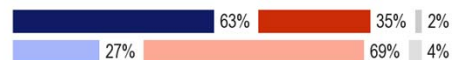
EU27  Outer pie RS  Inner pie

	EU27		RS	
	EB79 Sp.2013	EB78 Aut.2012	EB79 Sp.2013	EB78 Aut.2012
Total 'Good'	26%	- 1	6%	- 3
Total 'Bad'	72%	=	92%	+ 2
Don't know	2%	+ 1	2%	+ 1

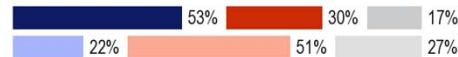
Evolution Spring 2013 / Autumn 2012

QA3a. How would you judge the current situation in each of the following?

The financial situation of your household



Your personal job situation

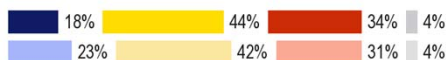


EU27 
RS 

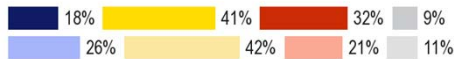
Total 'Good' Total 'Bad' Don't know

QA4a. What are your expectations for the next twelve months: will the next twelve months be better, worse or the same, when it comes to...?

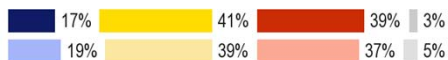
The economic situation in (OUR COUNTRY)



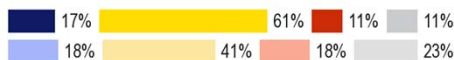
The economic situation in the EU



The employment situation in (OUR COUNTRY)



Your personal job situation



EU27 
RS 

Better Same Worse Don't know

Evolution Spring 2013 / Autumn 2012

QA4a.2. What are your expectations for the next twelve months: will the next twelve months be better, worse or the same, when it comes to...?

The economic situation in (OUR COUNTRY)

	EU27		RS	
	EB79	EB79 - EB78	EB79	EB79 - EB78
Better	18%	+ 1	23%	+ 1
Worse	34%	- 6	31%	- 12
Same	44%	+ 5	42%	+ 12
Don't know	4%	=	4%	- 1

THE KEY INDICATORS RESULTS FOR REPUBLIC OF SERBIA



Standard EB 79

EU27



Number of interviews:
26.605

Fieldwork:
10/05-26/05/2013

RS



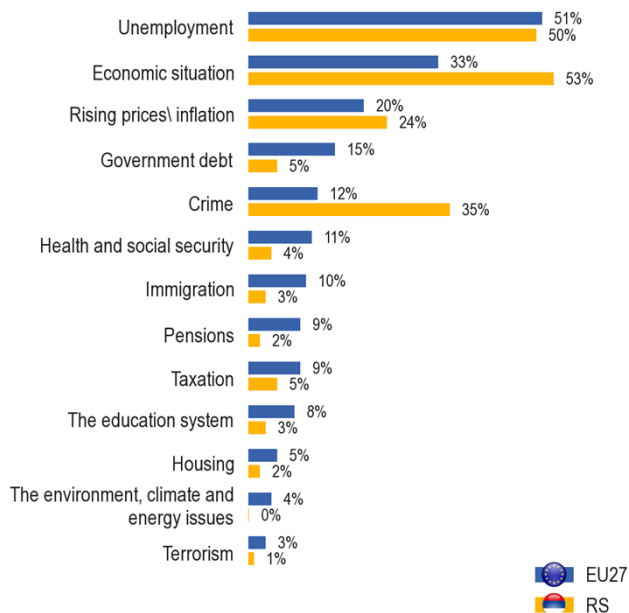
Number of interviews:
1.006

Fieldwork:
11/05-25/05/2013

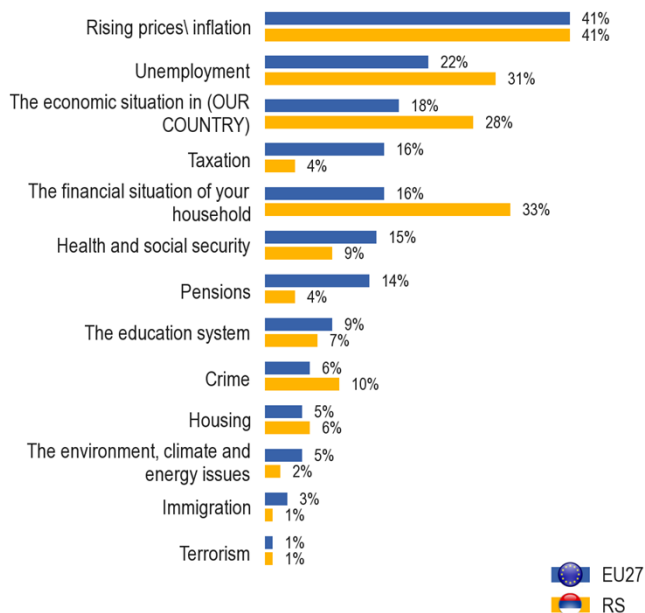
Methodology: face-to-face

2. Political issues

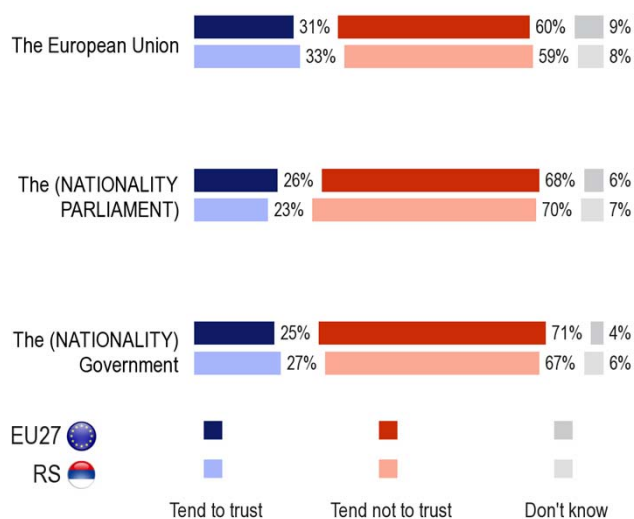
QA6a. What do you think are the two most important issues facing (OUR COUNTRY) at the moment?



QA7a. And personally, what are the two most important issues you are facing at the moment?



QA12. I would like to ask you a question about how much trust you have in certain institutions. For each of the following institutions, please tell me if you tend to trust it or tend not to trust it.



Evolution Spring 2013 / Autumn 2012

QA12.4. I would like to ask you a question about how much trust you have in certain institutions. For each of the following institutions, please tell me if you tend to trust it or tend not to trust it.

The European Union

	EU27		RS	
	EB79	EB79 - EB78	EB79	EB79 - EB78
Tend to trust	31%	- 2	33%	+ 1
Tend not to trust	60%	+ 3	59%	+ 1
Don't know	9%	- 1	8%	- 2

THE KEY INDICATORS RESULTS FOR REPUBLIC OF SERBIA



Standard EB 79

EU27 

Number of interviews:
26.605

Fieldwork:
10/05-26/05/2013

RS 

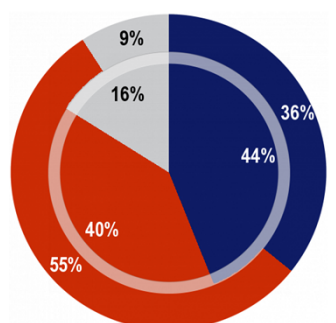
Number of interviews:
1.006

Fieldwork:
11/05-25/05/2013




Methodology: face-to-face

3. The crisis

QC1. Some analysts say that the impact of the economic crisis on the job market has already reached its peak and things will recover little by little. Others, on the contrary, say that the worst is still to come. Which of the two statements is closer to your opinion?



EU27  Outer pie RS  Inner pie

-  The impact of the crisis on jobs has already reached its peak
-  The worst is still to come
-  Don't know

EU27		RS	
EB79 Sp.2013	EB78 Aut.2012	EB79 Sp.2013	EB78 Aut.2012
36%	+ 7	44%	+ 6
55%	- 7	40%	- 6
9%	=	16%	=

Evolution Spring 2013 / Autumn 2012

QC1. Some analysts say that the impact of the economic crisis on the job market has already reached its peak and things will recover little by little. Others, on the contrary, say that the worst is still to come. Which of the two statements is closer to your opinion?

The impact of the crisis on jobs has already reached its peak

 EU27

 RS

TOTAL	36%	44%
-------	-----	-----



Age

Age	EU27	RS
15-24	38%	37%
25-39	38%	48%
40-54	35%	46%
55 +	33%	44%

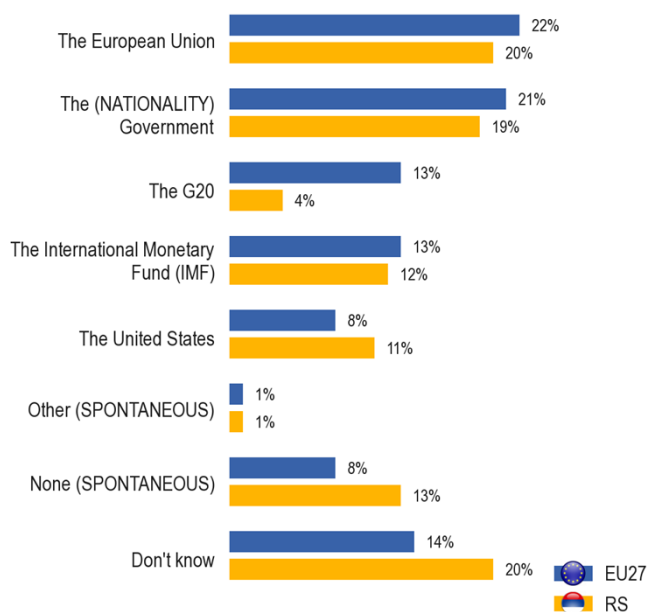


Education (End of)

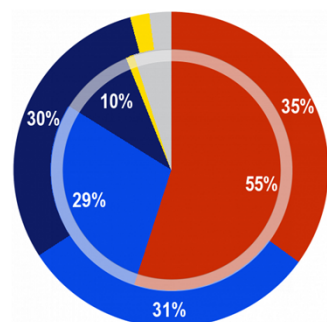
Education (End of)	EU27	RS
15-	27%	36%
16-19	34%	42%
20+	42%	53%
Still studying	43%	37%

Socio-demographic breakdown






QC3a. In your opinion, which of the following is best able to take effective actions against the effects of the financial and economic crisis?



QC2. Which of the following statements best reflects your household situation?



EU27  Outer pie RS  Inner pie

-  Your current situation does not allow you to make any plan for the future. You live day by day
-  You know what you will be doing in the next six months
-  You have a long-term perspective of what your household will be in the next 1 or 2 years
-  Other
-  Don't know

EU27		RS	
EB79 Sp.2013	EB78 Aut.2012	EB79 Sp.2013	EB78 Aut.2012
35%	+ 1	55%	+ 4
31%	- 1	29%	+ 3
30%	- 1	10%	- 5
2%	+ 1	1%	- 1
2%	=	5%	- 1

Evolution Spring 2013 / Autumn 2012

THE KEY INDICATORS RESULTS FOR REPUBLIC OF SERBIA



Standard EB 79

EU27



Number of interviews:
26.605

Fieldwork:
10/05-26/05/2013

RS



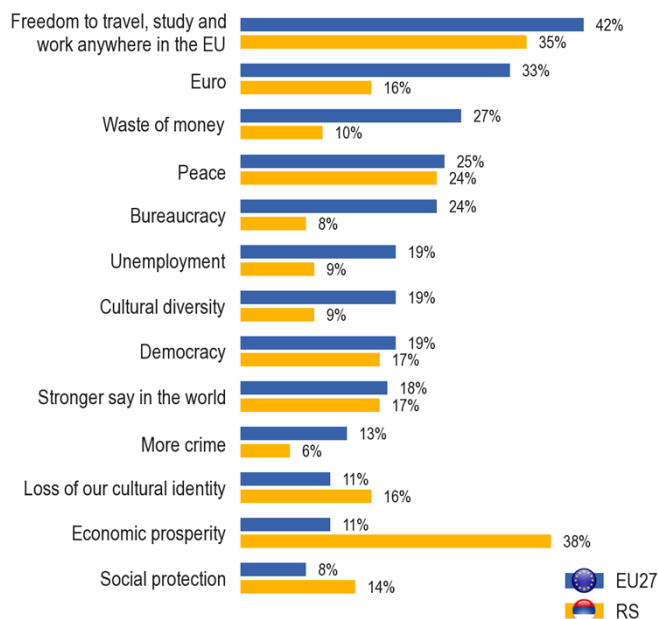
Number of interviews:
1.006

Fieldwork:
11/05-25/05/2013

Methodology: face-to-face

4. The European Union

QA14. What does the EU mean to you personally?

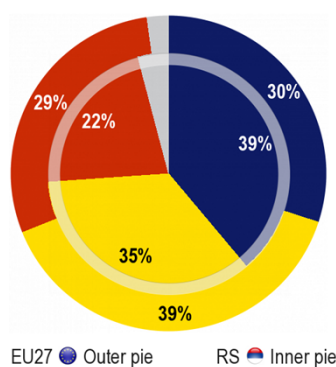


Evolution Spring 2013 / Autumn 2012

QA14. What does the EU mean to you personally?

	EU27		RS	
	EB79	EB79 - EB78	EB79	EB79 - EB78
Freedom to travel, study and work anywhere in the EU	42%	=	35%	- 1
Euro	33%	- 2	16%	=
Waste of money	27%	=	10%	+ 2
Peace	25%	- 1	24%	+ 1
Bureaucracy	24%	+ 1	8%	=
Unemployment	19%	+ 1	9%	- 3
Cultural diversity	19%	=	9%	=
Democracy	19%	=	17%	=
Stronger say in the world	18%	=	17%	+ 4
More crime	13%	=	6%	- 3
Loss of our cultural identity	11%	- 1	16%	+ 1
Economic prosperity	11%	- 1	38%	+ 6
Social protection	8%	- 1	14%	- 3

QA13. In general, does the EU conjure up for you a very positive, fairly positive, neutral, fairly negative or very negative image?



	EU27		RS	
	EB79 Sp.2013	EB78 Aut.2012	EB79 Sp.2013	EB78 Aut.2012
Total 'Positive'	30%	=	39%	+ 2
Neutral	39%	=	35%	- 1
Total 'Negative'	29%	=	22%	- 3
Don't know	2%	=	4%	+ 2

Evolution Spring 2013 / Autumn 2012

QA13. In general, does the EU conjure up for you a very positive, fairly positive, neutral, fairly negative or very negative image?

Total 'Positive'



	EU27	RS
TOTAL	30%	39%



Age

Age	EU27	RS
15-24	35%	57%
25-39	33%	42%
40-54	27%	39%
55 +	27%	27%



Education (End of)

Education (End of)	EU27	RS
15-	21%	25%
16-19	26%	35%
20+	38%	45%
Still studying	41%	54%

Socio-demographic breakdown

THE KEY INDICATORS RESULTS FOR REPUBLIC OF SERBIA

