

Standard EB 79

EU27 

Number of interviews:
26.605

Fieldwork:
10/05-26/05/2013

NL 

Number of interviews:
1.021

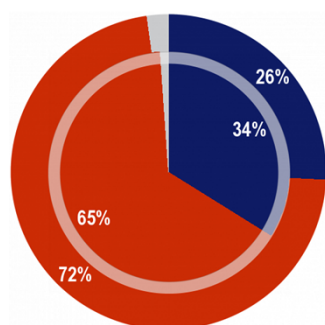
Fieldwork:
11/05-26/05/2013

Methodology: face-to-face

1. Life in the European Union

QA3a.1. How would you judge the current situation in each of the following?

The situation of the (NATIONALITY) economy



EU27  Outer pie NL  Inner pie

	EU27		NL	
	EB79 Sp.2013	EB78 Aut.2012	EB79 Sp.2013	EB78 Aut.2012
Total 'Good'	26%	- 1	34%	- 8
Total 'Bad'	72%	=	65%	+ 7
Don't know	2%	+ 1	1%	+ 1

Evolution Spring 2013 / Autumn 2012

QA3a. How would you judge the current situation in each of the following?

The financial situation of your household



Your personal job situation

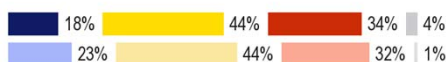


EU27 
NL 

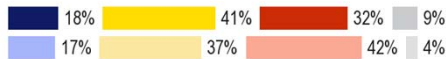
 Total 'Good'
 Total 'Bad'
 Don't know

QA4a. What are your expectations for the next twelve months: will the next twelve months be better, worse or the same, when it comes to...?

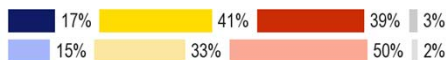
The economic situation in (OUR COUNTRY)



The economic situation in the EU



The employment situation in (OUR COUNTRY)



Your personal job situation



EU27 
NL 

 Better
 Same
 Worse
 Don't know

Evolution Spring 2013 / Autumn 2012

QA4a.2. What are your expectations for the next twelve months: will the next twelve months be better, worse or the same, when it comes to...?

The economic situation in (OUR COUNTRY)

	EU27		NL	
	EB79	EB79 - EB78	EB79	EB79 - EB78
Better	18%	+ 1	23%	+ 9
Worse	34%	- 6	32%	- 24
Same	44%	+ 5	44%	+ 15
Don't know	4%	=	1%	=

THE KEY INDICATORS RESULTS FOR THE NETHERLANDS



Standard EB 79

EU27



Number of interviews:
26.605

Fieldwork:
10/05-26/05/2013

NL



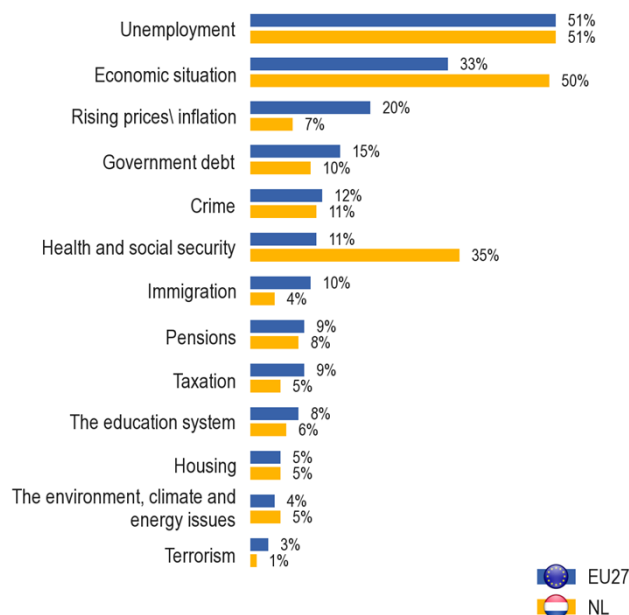
Number of interviews:
1.021

Fieldwork:
11/05-26/05/2013

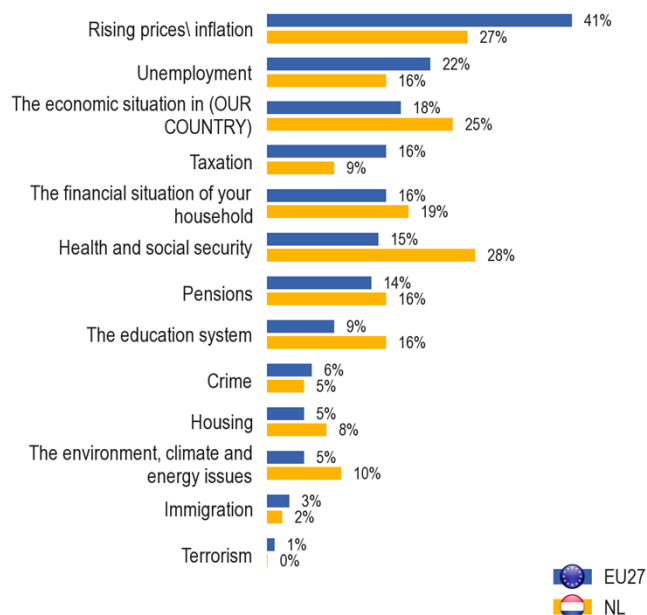
Methodology: face-to-face

1. Life in the European Union

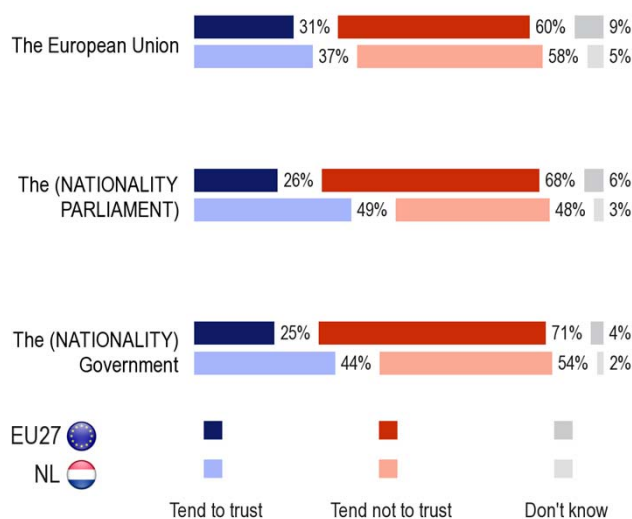
QA6a. What do you think are the two most important issues facing (OUR COUNTRY) at the moment?



QA7a. And personally, what are the two most important issues you are facing at the moment?



QA12. I would like to ask you a question about how much trust you have in certain institutions. For each of the following institutions, please tell me if you tend to trust it or tend not to trust it.



Evolution Spring 2013 / Autumn 2012

QA12.4. I would like to ask you a question about how much trust you have in certain institutions. For each of the following institutions, please tell me if you tend to trust it or tend not to trust it.

The European Union

	EU27		NL	
	EB79	EB79 - EB78	EB79	EB79 - EB78
Tend to trust	31%	- 2	37%	- 5
Tend not to trust	60%	+ 3	58%	+ 8
Don't know	9%	- 1	5%	- 3

THE KEY INDICATORS RESULTS FOR THE NETHERLANDS



Standard EB 79

EU27 

Number of interviews:
26.605

Fieldwork:
10/05-26/05/2013

NL 

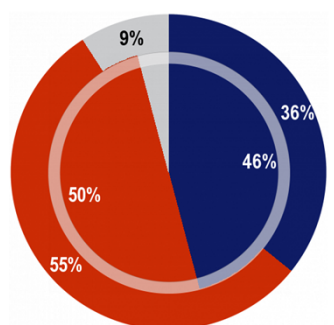
Number of interviews:
1.021

Fieldwork:
11/05-26/05/2013




Methodology: face-to-face

2. The Europeans and the crisis

QC1. Some analysts say that the impact of the economic crisis on the job market has already reached its peak and things will recover little by little. Others, on the contrary, say that the worst is still to come. Which of the two statements is closer to your opinion?



EU27  Outer pie NL  Inner pie

-  The impact of the crisis on jobs has already reached its peak
-  The worst is still to come
-  Don't know

EU27		NL	
EB79 Sp.2013	EB78 Aut.2012	EB79 Sp.2013	EB78 Aut.2012
36%	+ 7	46%	+ 13
55%	- 7	50%	- 11
9%	=	4%	- 2

Evolution Spring 2013 / Autumn 2012

QC1. Some analysts say that the impact of the economic crisis on the job market has already reached its peak and things will recover little by little. Others, on the contrary, say that the worst is still to come. Which of the two statements is closer to your opinion?

The impact of the crisis on jobs has already reached its peak

 EU27

 NL

TOTAL	36%	46%
-------	-----	-----



Age

Age	EU27	NL
15-24	38%	52%
25-39	38%	49%
40-54	35%	41%
55 +	33%	45%

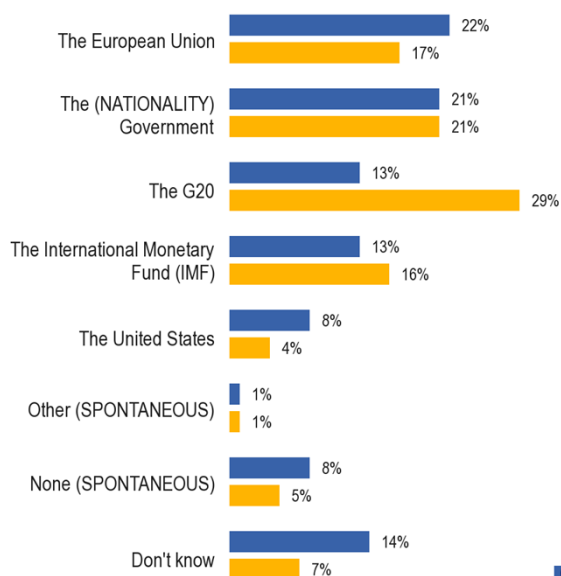


Education (End of)

Education (End of)	EU27	NL
15-	27%	36%
16-19	34%	42%
20+	42%	48%
Still studying	43%	58%

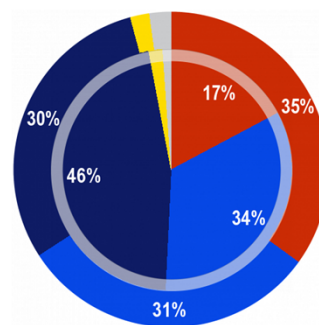
Socio-demographic breakdown

QC3a. In your opinion, which of the following is best able to take effective actions against the effects of the financial and economic crisis?








 EU27
 NL

QC2. Which of the following statements best reflects your household situation?



EU27  Outer pie NL  Inner pie

-  Your current situation does not allow you to make any plan for the future. You live day by day
-  You know what you will be doing in the next six months
-  You have a long-term perspective of what your household will be in the next 1 or 2 years
-  Other
-  Don't know

EU27		NL	
EB79 Sp.2013	EB78 Aut.2012	EB79 Sp.2013	EB78 Aut.2012
35%	+ 1	17%	- 4
31%	- 1	34%	+ 1
30%	- 1	46%	+ 2
2%	+ 1	2%	+ 1
2%	=	1%	=

Evolution Spring 2013 / Autumn 2012

THE KEY INDICATORS RESULTS FOR THE NETHERLANDS



Standard EB 79

EU27 

Number of interviews:
26.605

Fieldwork:
10/05-26/05/2013

NL 

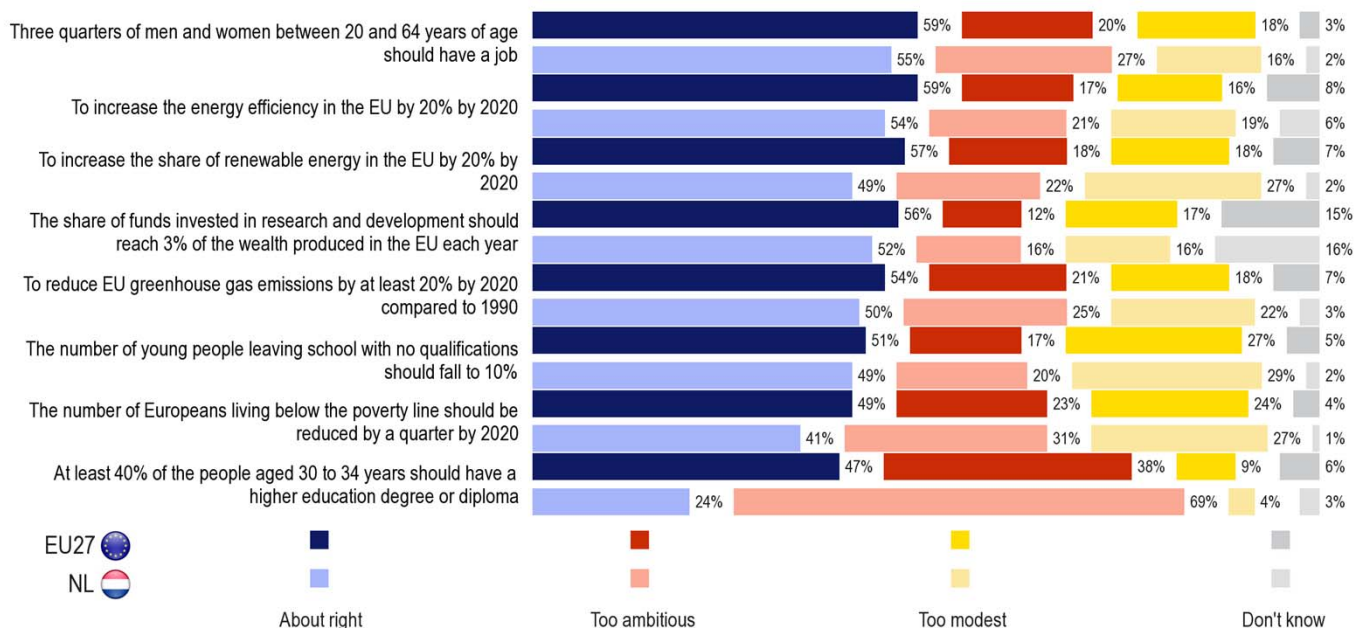
Number of interviews:
1.021

Fieldwork:
11/05-26/05/2013

Methodology: face-to-face

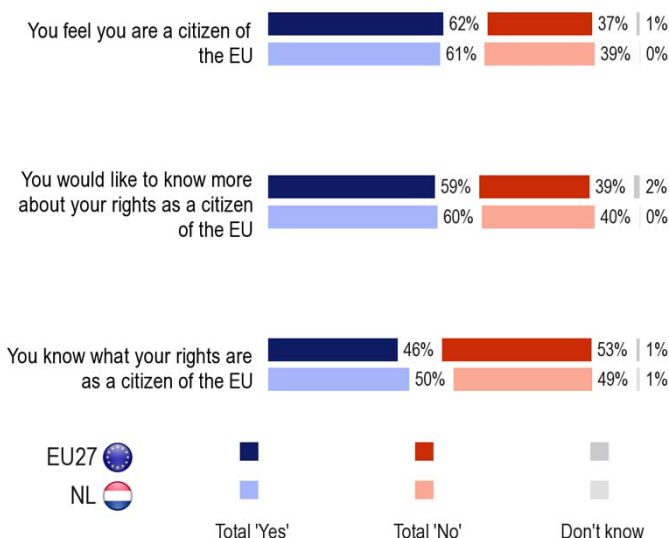
3. Europe 2020

QB2. Thinking about each of the following objectives to be reached by 2020 in the EU, would you say that it is too ambitious, about right or too modest?

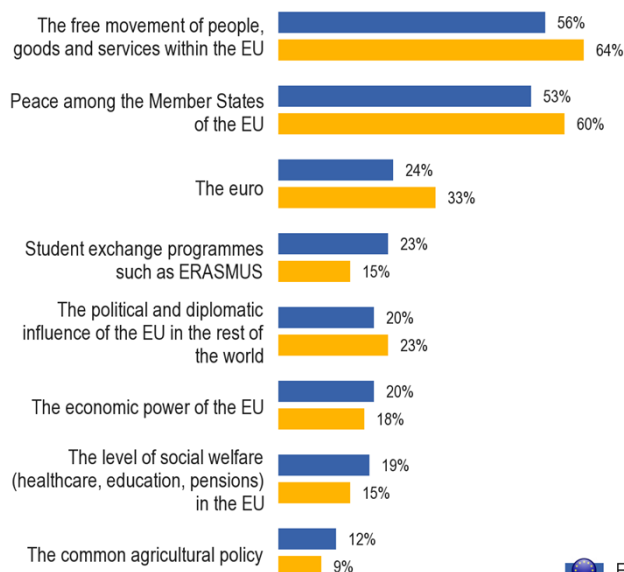


4. EU citizenship

QD2. For each of the following statements, please tell me to what extent it corresponds or not to your own opinion.



QD5T. Which of the following do you think is the most positive result of the EU? Firstly? And then?



THE KEY INDICATORS RESULTS FOR THE NETHERLANDS

