

Standard EB 79

EU27 

Number of interviews:
26.605

Fieldwork:
10/05-26/05/2013

CY (tcc)

Number of interviews:
500

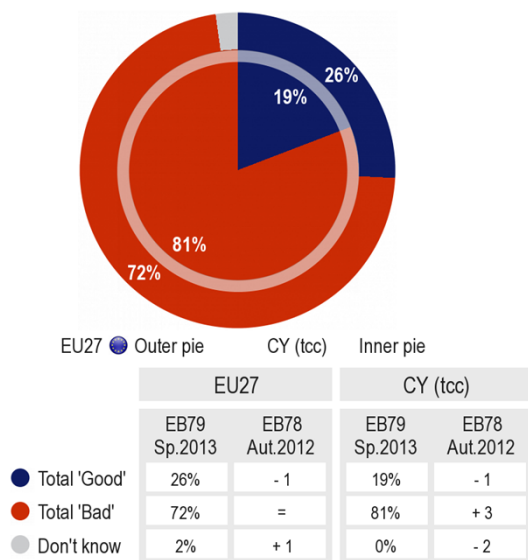
Fieldwork:
11/05-23/05/2013

Methodology: face-to-face

1. The economic situation

QA3b.1. How would you judge the current situation in each of the following?

The economic situation in the Turkish Cypriot Community*

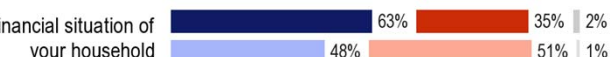


Evolution Spring 2013 / Autumn 2012

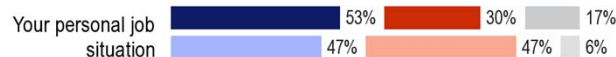
*Elsewhere item worded as follows: 'the (NATIONALITY) economy'

QA3a. How would you judge the current situation in each of the following?

The financial situation of your household

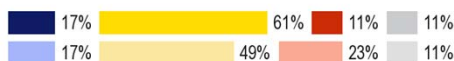


Your personal job situation

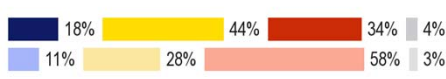


QA4b. What are your expectations for the next twelve months: will the next twelve months be better, worse or the same, when it comes to...?

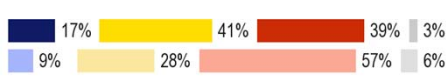
Your personal job situation



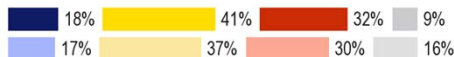
The economic situation in the Turkish Cypriot Community*



The employment situation in the Turkish Cypriot Community*



The economic situation in the EU



*Elsewhere item worded using 'OUR COUNTRY' instead of 'the Turkish Cypriot Community'

Evolution Spring 2013 / Autumn 2012

QA4b.2. What are your expectations for the next twelve months: will the next twelve months be better, worse or the same, when it comes to...?

The economic situation in the Turkish Cypriot Community*

	EU27		CY (tcc)	
	EB79	EB79 - EB78	EB79	EB79 - EB78
Better	18%	+ 1	11%	- 3
Worse	34%	- 6	58%	+ 6
Same	44%	+ 5	28%	=
Don't know	4%	=	3%	- 3

*Elsewhere item worded using 'OUR COUNTRY' instead of 'the Turkish Cypriot Community'

THE KEY INDICATORS RESULTS FOR CYPRUS (TCC)

Standard EB 79

EU27 
CY (tcc)

Number of interviews:
26.605

Number of interviews:
500

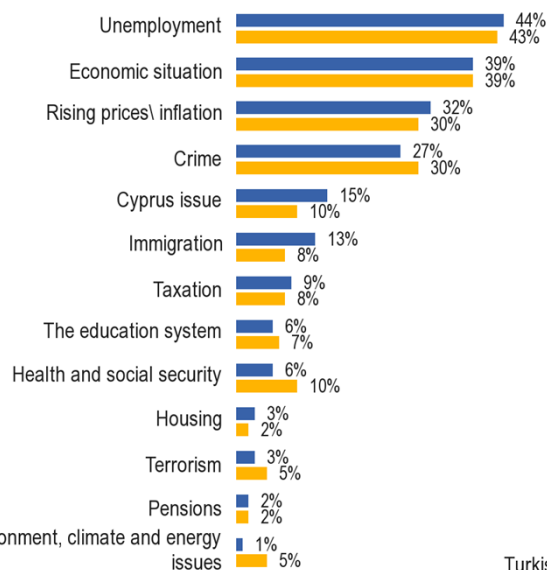
Fieldwork:
10/05-26/05/2013

Fieldwork:
11/05-23/05/2013

Methodology: face-to-face

2. Political issues

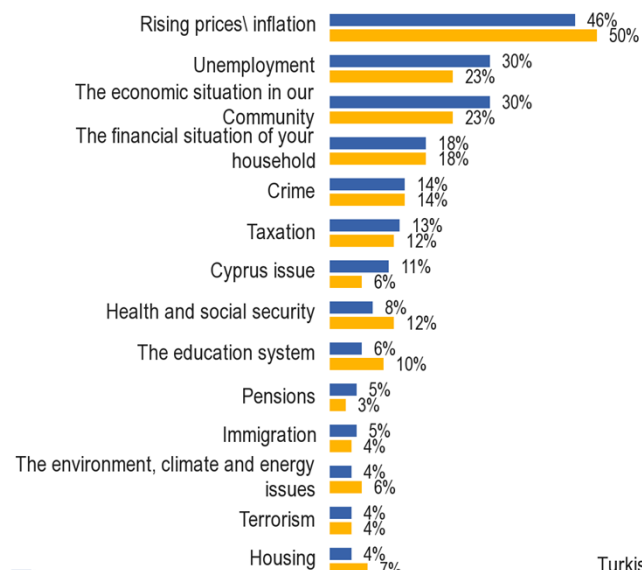
QA6b. What do you think are the two most important issues facing our Community at the moment?



■ EB79 Sp.2013
■ EB78 Aut.2012

Turkish
Cypriot
Community

QA7b. And personally, what are the two most important issues you are facing at the moment?

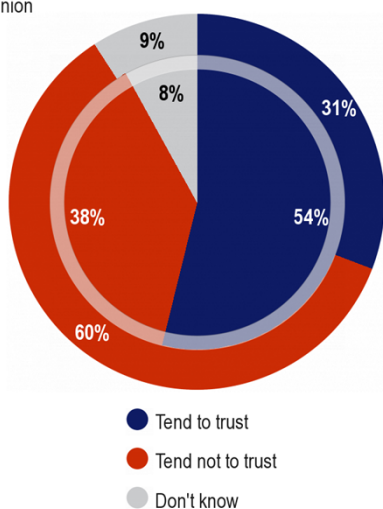


■ EB79 Sp.2013
■ EB78 Aut.2012

Turkish
Cypriot
Community

QA12.4. I would like to ask you a question about how much trust you have in certain institutions. For each of the following institutions, please tell me if you tend to trust it or tend not to trust it.

The European Union



EU27 ● Outer pie CY (tcc) Inner pie

Evolution Spring 2013 / Autumn 2012

QA12.4. I would like to ask you a question about how much trust you have in certain institutions. For each of the following institutions, please tell me if you tend to trust it or tend not to trust it.

The European Union

	EU27		CY (tcc)	
	EB79	EB79 - EB78	EB79	EB79 - EB78
Tend to trust	31%	- 2	54%	+ 7
Tend not to trust	60%	+ 3	38%	=
Don't know	9%	- 1	8%	- 7

THE KEY INDICATORS RESULTS FOR CYPRUS (TCC)

Standard EB 79

EU27 

Number of interviews:
26.605

Fieldwork:
10/05-26/05/2013

CY (tcc)

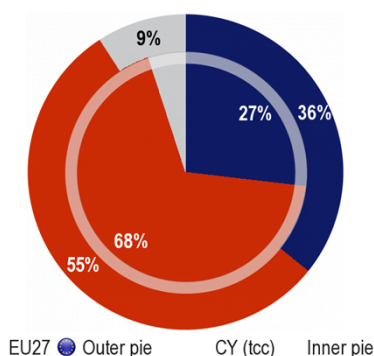
Number of interviews:
500

Fieldwork:
11/05-23/05/2013

Methodology: face-to-face

3. The crisis

QC1. Some analysts say that the impact of the economic crisis on the job market has already reached its peak and things will recover little by little. Others, on the contrary, say that the worst is still to come. Which of the two statements is closer to your opinion?



- The impact of the crisis on jobs has already reached its peak
- The worst is still to come
- Don't know

EU27		CY (tcc)	
EB79 Sp.2013	EB78 Aut.2012	EB79 Sp.2013	EB78 Aut.2012
36%	+ 7	27%	- 2
55%	- 7	68%	+ 6
9%	=	5%	- 4

Evolution Spring 2013 / Autumn 2012

QC1. Some analysts say that the impact of the economic crisis on the job market has already reached its peak and things will recover little by little. Others, on the contrary, say that the worst is still to come. Which of the two statements is closer to your opinion?

The impact of the crisis on jobs has already reached its peak

EU27

CY (tcc)

TOTAL	36%	27%
-------	-----	-----



Age

15-24	38%	27%
25-39	38%	27%
40-54	35%	24%
55 +	33%	31%

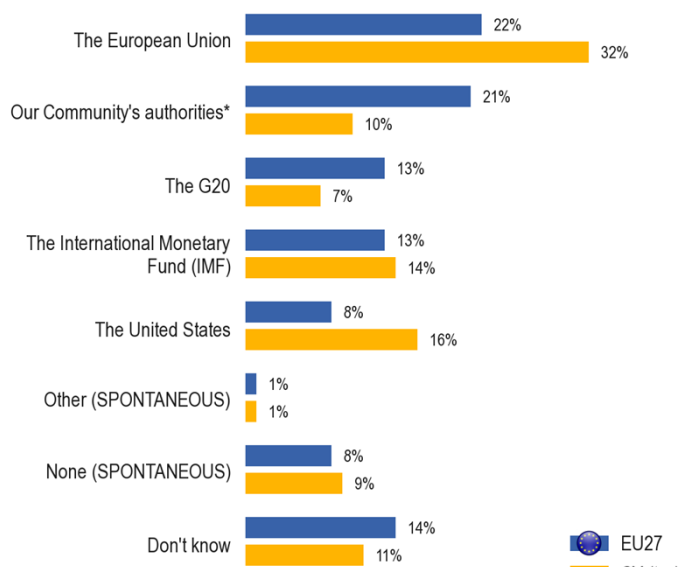


Education (End of)

15-	27%	22%
16-19	34%	25%
20+	42%	31%
Still studying	43%	29%

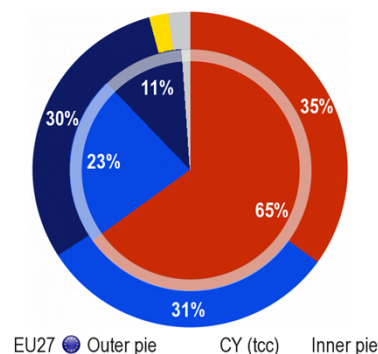
Socio-demographic breakdown

QC3b. In your opinion, which of the following is best able to take effective actions against the effects of the financial and economic crisis?



*Elsewhere item worded as follows: 'The (NATIONALITY) Government'

QC2. Which of the following statements best reflects your household situation?



- Your current situation does not allow you to make any plan for the future. You live day by day
- You know what you will be doing in the next six months
- You have a long-term perspective of what your household will be in the next 1 or 2 years
- Other
- Don't know

EU27		CY (tcc)	
EB79 Sp.2013	EB78 Aut.2012	EB79 Sp.2013	EB78 Aut.2012
35%	+ 1	65%	+ 14
31%	- 1	23%	- 4
30%	- 1	11%	- 6
2%	+ 1	0%	- 1
2%	=	1%	- 3

Evolution Spring 2013 / Autumn 2012

THE KEY INDICATORS RESULTS FOR CYPRUS (TCC)

Standard EB 79

EU27 
CY (tcc)

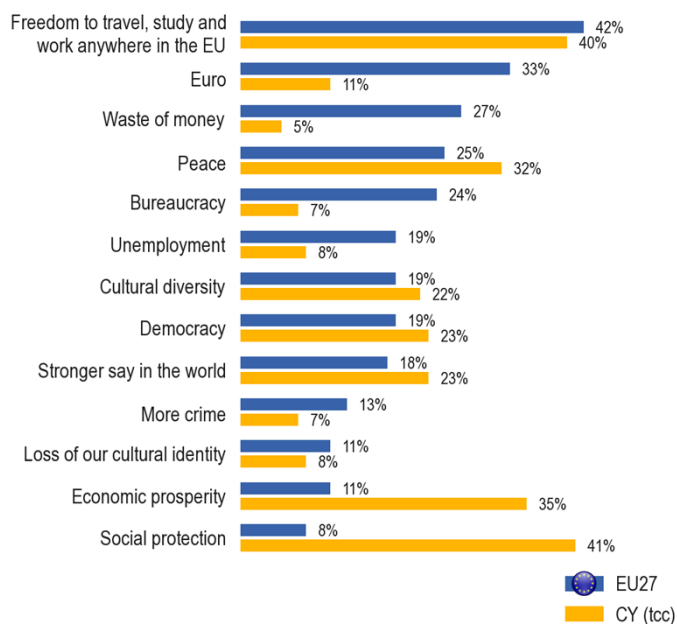
Number of interviews:
26.605
Number of interviews:
500

Fieldwork:
10/05-26/05/2013
Fieldwork:
11/05-23/05/2013

Methodology: face-to-face

4. The European Union

QA14. What does the EU mean to you personally?

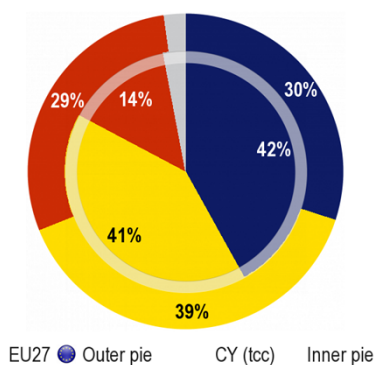


Evolution Spring 2013 / Autumn 2012

QA14. What does the EU mean to you personally?

	EU27		CY (tcc)	
	EB79	EB79 - EB78	EB79	EB79 - EB78
Freedom to travel, study and work anywhere in the EU	42%	=	40%	=
Euro	33%	- 2	11%	- 1
Waste of money	27%	=	5%	- 2
Peace	25%	- 1	32%	+ 8
Bureaucracy	24%	+ 1	7%	=
Unemployment	19%	+ 1	8%	- 1
Cultural diversity	19%	=	22%	- 2
Democracy	19%	=	23%	+ 2
Stronger say in the world	18%	=	23%	+ 4
More crime	13%	=	7%	- 1
Loss of our cultural identity	11%	- 1	8%	- 4
Economic prosperity	11%	- 1	35%	- 4
Social protection	8%	- 1	41%	+ 3

QA13. In general, does the EU conjure up for you a very positive, fairly positive, neutral, fairly negative or very negative image?



EU27 ● Outer pie CY (tcc) Inner pie

	EU27		CY (tcc)	
	EB79 Sp.2013	EB78 Aut.2012	EB79 Sp.2013	EB78 Aut.2012
Total 'Positive'	30%	=	42%	- 5
Neutral	39%	=	41%	+ 8
Total 'Negative'	29%	=	14%	- 1
Don't know	2%	=	3%	- 2

Evolution Spring 2013 / Autumn 2012

QA13. In general, does the EU conjure up for you a very positive, fairly positive, neutral, fairly negative or very negative image?

Total 'Positive'



CY (tcc)

	EU27	CY (tcc)
TOTAL	30%	42%



Age

Age	EU27	CY (tcc)
15-24	35%	52%
25-39	33%	48%
40-54	27%	35%
55 +	27%	37%



Education (End of)

Education (End of)	EU27	CY (tcc)
15-	21%	31%
16-19	26%	40%
20+	38%	51%
Still studying	41%	55%

Socio-demographic breakdown

THE KEY INDICATORS RESULTS FOR CYPRUS (TCC)