

Standard EB 78

EU27



Number of interviews:
26.622

Fieldwork:
03/11-18/11/2012

HR



Number of interviews:
1.000

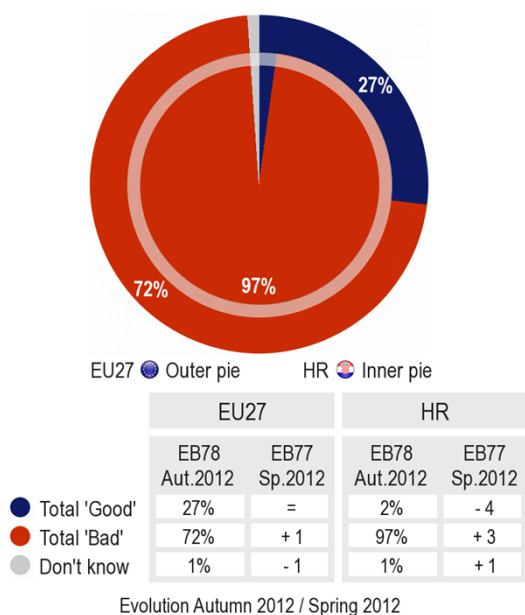
Fieldwork:
03/11-18/11/2012

Methodology: face-to-face

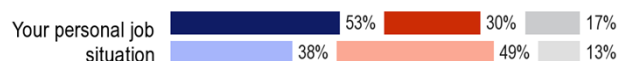
1. The economic situation

QA3a.1. How would you judge the current situation in each of the following?

The situation of the (NATIONALITY) economy

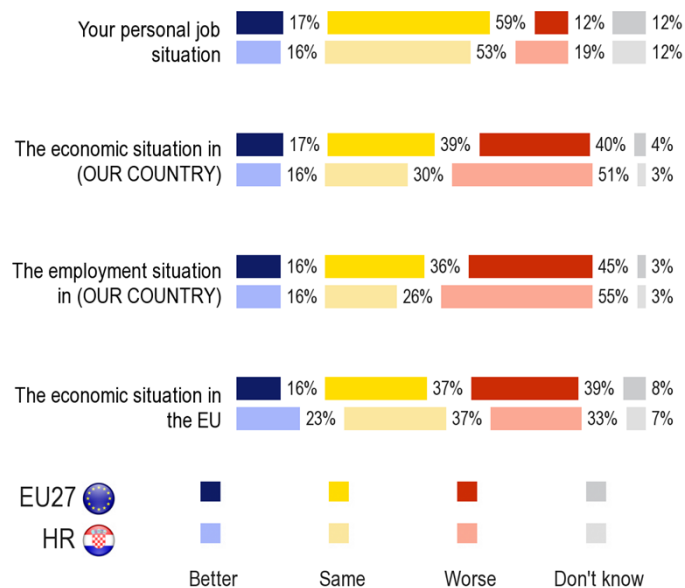


QA3a. How would you judge the current situation in each of the following?



Total 'Good' Total 'Bad' Don't know

QA4a. What are your expectations for the next twelve months: will the next twelve months be better, worse or the same, when it comes to...?



Evolution Autumn 2012 / Spring 2012

QA4a.2. What are your expectations for the next twelve months: will the next twelve months be better, worse or the same, when it comes to...?

The economic situation in (OUR COUNTRY)

	EU27		HR	
	EB78	EB78 - EB77	EB78	EB78 - EB77
Better	17%	- 2	16%	- 4
Same	39%	- 1	30%	- 7
Worse	40%	+ 3	51%	+ 10
Don't know	4%	=	3%	+ 1

THE KEY INDICATORS RESULTS FOR CROATIA



Standard EB 78

EU27 

Number of interviews:
26.622

Fieldwork:
03/11-18/11/2012

HR 

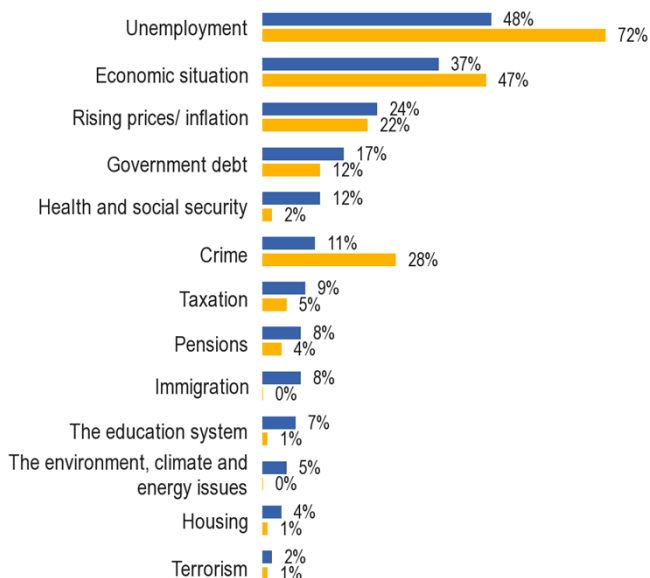
Number of interviews:
1.000

Fieldwork:
03/11-18/11/2012

Methodology: face-to-face

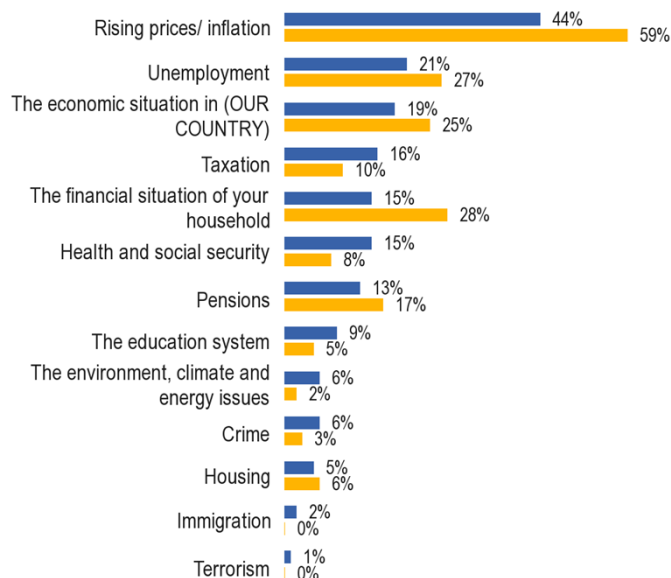
2. Political issues

QA5a. What do you think are the two most important issues facing (OUR COUNTRY) at the moment?



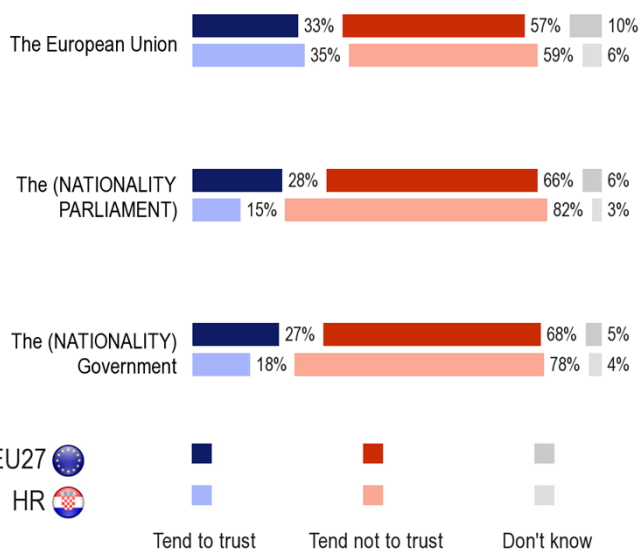
 EU27
 HR

QA6a. And personally, what are the two most important issues you are facing at the moment?



 EU27
 HR

QA11. I would like to ask you a question about how much trust you have in certain institutions. For each of the following institutions, please tell me if you tend to trust it or tend not to trust it.



Evolution Autumn 2012 / Spring 2012

QA11.8. I would like to ask you a question about how much trust you have in certain institutions. For each of the following institutions, please tell me if you tend to trust it or tend not to trust it.

The European Union

	EU27		HR	
	EB78	EB78 - EB77	EB78	EB78 - EB77
Tend to trust	33%	+ 2	35%	- 4
Tend not to trust	57%	- 3	59%	+ 2
Don't know	10%	+ 1	6%	+ 2

THE KEY INDICATORS RESULTS FOR CROATIA



Standard EB 78

EU27 

Number of interviews:
26.622

Fieldwork:
03/11-18/11/2012

HR 

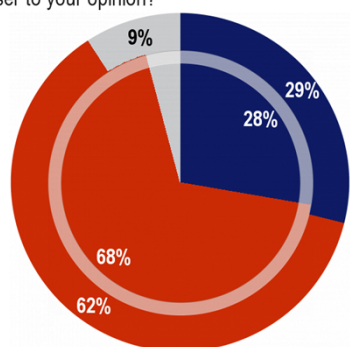
Number of interviews:
1.000

Fieldwork:
03/11-18/11/2012




Methodology: face-to-face

3. The crisis

QC1. Some analysts say that the impact of the economic crisis on the job market has already reached its peak and things will recover little by little. Others, on the contrary, say that the worst is still to come. Which of the two statements is closer to your opinion?



EU27  Outer pie HR  Inner pie

-  The impact of the crisis on jobs has already reached its peak
-  The worst is still to come
-  Don't know

EU27		HR	
EB78	EB77	EB78	EB77
Aut.2012	Sp.2012	Aut.2012	Sp.2012
29%	- 1	28%	- 5
62%	+ 2	68%	+ 6
9%	- 1	4%	- 1

Evolution Autumn 2012 / Spring 2012

QC1. Some analysts say that the impact of the economic crisis on the job market has already reached its peak and things will recover little by little. Others, on the contrary, say that the worst is still to come. Which of the two statements is closer to your opinion?

The impact of the crisis on jobs has already reached its peak

EU27

HR

TOTAL	EU27	HR
	29%	28%



Age

Age	EU27	HR
15-24	34%	31%
25-39	31%	28%
40-54	29%	26%
55 +	26%	27%

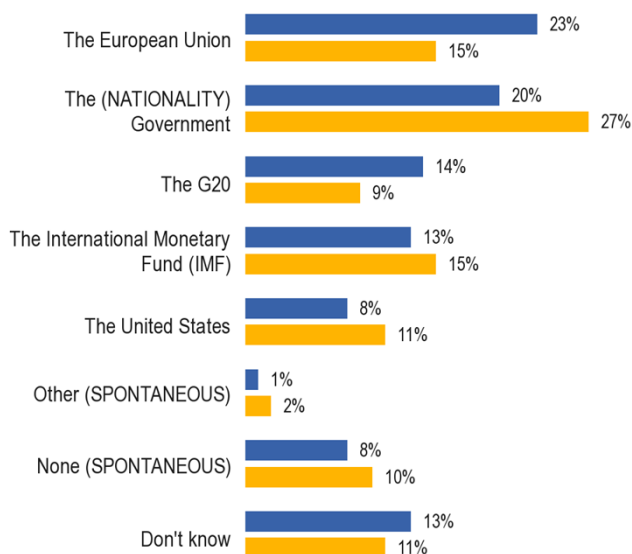


Education (End of)

Education (End of)	EU27	HR
15-	23%	21%
16-19	29%	26%
20+	32%	35%
Still studying	39%	35%

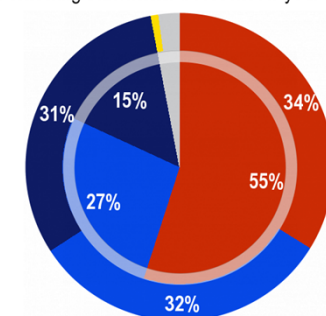
Socio-demographic breakdown

QC3a. In your opinion, which of the following is best able to take effective actions against the effects of the financial and economic crisis?








EU27  HR 

QC2. Which of the following statements best reflects your household situation?



EU27  Outer pie HR  Inner pie

-  Your current situation does not allow you to make any plan for the future. You live day by day
-  You know what you will be doing in the next six months
-  You have a long-term perspective of what your household will be in the next 1 or 2 years
-  Other
-  Don't know

EU27		HR	
EB78	EB77	EB78	EB77
Aut.2012	Sp.2012	Aut.2012	Sp.2012
34%	- 1	55%	+ 6
32%	=	27%	- 5
31%	+ 2	15%	- 1
1%	- 1	0%	- 1
2%	=	3%	+ 1

Evolution Autumn 2012 / Spring 2012

THE KEY INDICATORS RESULTS FOR CROATIA



Standard EB 78

EU27 

Number of interviews:
26.622

Fieldwork:
03/11-18/11/2012

HR 

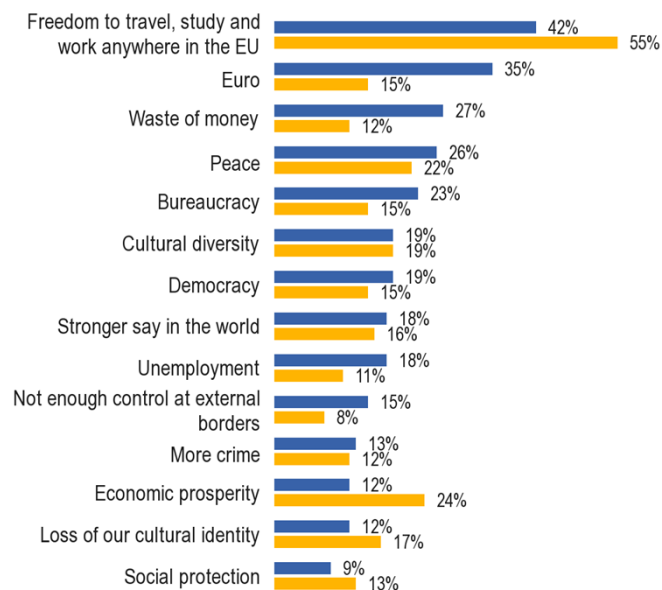
Number of interviews:
1.000

Fieldwork:
03/11-18/11/2012

Methodology: face-to-face

4. The European Union

QA13. What does the EU mean to you personally?



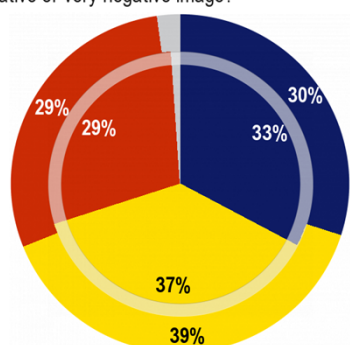
 EU27
 HR

Evolution Autumn 2012 / Spring 2012

QA13. What does the EU mean to you personally?

	EU27		HR	
	EB78	EB78 - EB77	EB78	EB78 - EB77
Freedom to travel, study and work anywhere in the EU	42%	+ 1	55%	+ 5
Euro	35%	- 2	15%	+ 1
Waste of money	27%	=	12%	- 1
Peace	26%	+ 2	22%	+ 1
Bureaucracy	23%	=	15%	+ 2
Cultural diversity	19%	+ 1	19%	+ 5
Democracy	19%	- 1	15%	- 4
Stronger say in the world	18%	=	16%	+ 2
Unemployment	18%	+ 2	11%	=
Not enough control at external borders	15%	- 1	8%	+ 1
More crime	13%	=	12%	=
Economic prosperity	12%	=	24%	- 3
Loss of our cultural identity	12%	+ 1	17%	=
Social protection	9%	+ 1	13%	+ 2

QA12. In general, does the EU conjure up for you a very positive, fairly positive, neutral, fairly negative or very negative image?



EU27  Outer pie HR  Inner pie

	EU27		HR	
	EB78 Aut.2012	EB77 Sp.2012	EB78 Aut.2012	EB77 Sp.2012
Total 'Positive'	30%	- 1	33%	- 4
Neutral	39%	=	37%	+ 2
Total 'Negative'	29%	+ 1	29%	+ 2
Don't know	2%	=	1%	=

Evolution Autumn 2012 / Spring 2012

QA12. In general, does the EU conjure up for you a very positive, fairly positive, neutral, fairly negative or very negative image?

Total 'Positive'

 EU27

 HR

TOTAL	30%	33%
-------	-----	-----



Age

15-24	35%	37%
25-39	31%	31%
40-54	29%	29%
55 +	28%	35%



Education (End of)

15-	22%	25%
16-19	27%	31%
20+	37%	40%
Still studying	41%	46%

Socio-demographic breakdown

THE KEY INDICATORS RESULTS FOR CROATIA

