

Standard EB 78

EU27 

Number of interviews:
26.622

Fieldwork:
03/11-18/11/2012

CY (tcc)

Number of interviews:
500

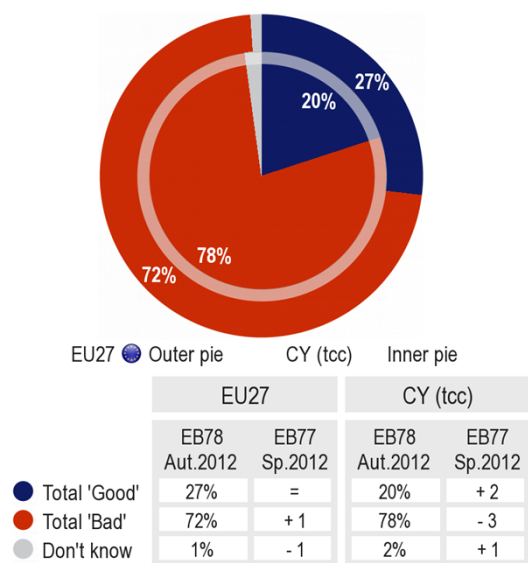
Fieldwork:
03/11-18/11/2012

Methodology: face-to-face

1. The economic situation

QA3b.1. How would you judge the current situation in each of the following?

The economic situation in the Turkish Cypriot Community *



Evolution Autumn 2012 / Spring 2012

* Elsewhere item worded as follows: 'the (NATIONALITY) economy'

QA3a. How would you judge the current situation in each of the following?

The financial situation of your household



Your personal job situation



EU27 
CY (tcc)

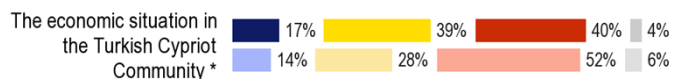
Total 'Good' Total 'Bad' Don't know

QA4b. What are your expectations for the next twelve months: will the next twelve months be better, worse or the same, when it comes to...?

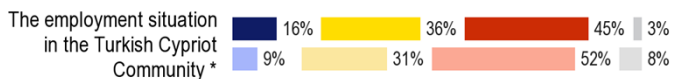
Your personal job situation



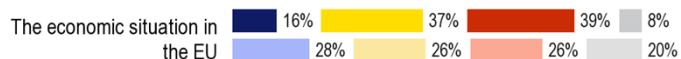
The economic situation in the Turkish Cypriot Community *



The employment situation in the Turkish Cypriot Community *



The economic situation in the EU



EU27 
CY (tcc)

Better Same Worse Don't know

* Elsewhere item worded using '(OUR COUNTRY)' instead of 'the Turkish Cypriot Community'

Evolution Autumn 2012 / Spring 2012

QA4b.2. What are your expectations for the next twelve months: will the next twelve months be better, worse or the same, when it comes to...?

The economic situation in the Turkish Cypriot Community *

	EU27		CY (tcc)	
	EB78	EB78 - EB77	EB78	EB78 - EB77
Better	17%	- 2	14%	=
Same	39%	- 1	28%	+ 2
Worse	40%	+ 3	52%	- 4
Don't know	4%	=	6%	+ 2

* Elsewhere item worded using '(OUR COUNTRY)' instead of 'the Turkish Cypriot Community'

THE KEY INDICATORS RESULTS FOR CYPRUS (TCC)

Standard EB 78

EU27



Number of interviews:
26.622

Fieldwork:
03/11-18/11/2012

CY (tcc)

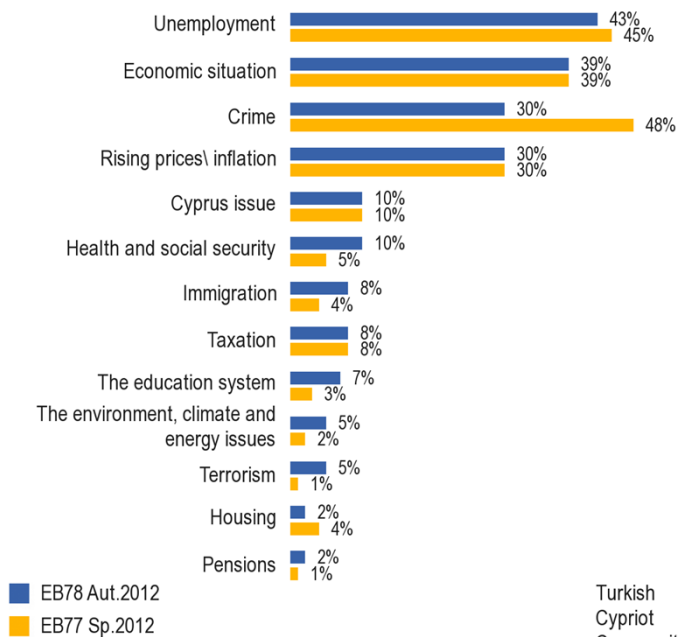
Number of interviews:
500

Fieldwork:
03/11-18/11/2012

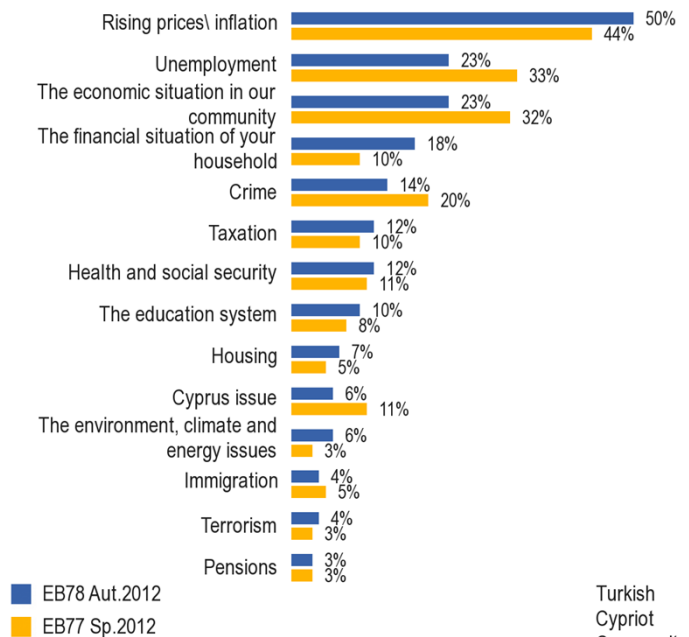
Methodology: face-to-face

2. Political issues

QA5b. What do you think are the two most important issues facing our community at the moment?

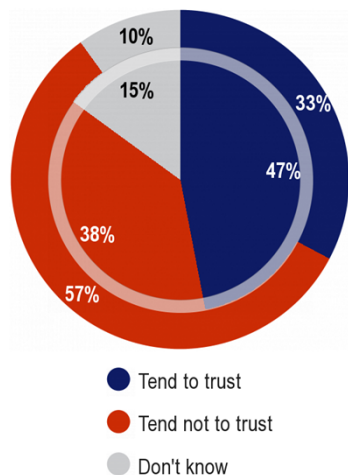


QA6b. And personally, what are the two most important issues you are facing at the moment?



QA11.8. I would like to ask you a question about how much trust you have in certain institutions. For each of the following institutions, please tell me if you tend to trust it or tend not to trust it.

The European Union



Evolution Autumn 2012 / Spring 2012

QA11.8. I would like to ask you a question about how much trust you have in certain institutions. For each of the following institutions, please tell me if you tend to trust it or tend not to trust it.

The European Union

	EU27		CY (tcc)	
	EB78	EB78 - EB77	EB78	EB78 - EB77
Tend to trust	33%	+ 2	47%	- 2
Tend not to trust	57%	- 3	38%	- 3
Don't know	10%	+ 1	15%	+ 5

THE KEY INDICATORS RESULTS FOR CYPRUS (TCC)

Standard EB 78

EU27



Number of interviews:
26.622

Fieldwork:
03/11-18/11/2012

CY (tcc)

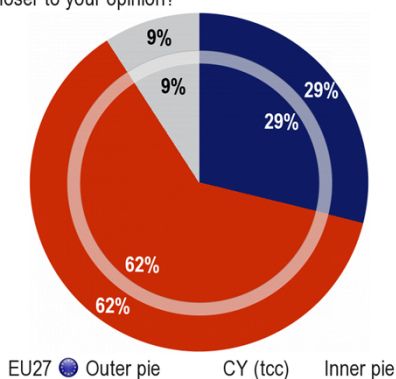
Number of interviews:
500

Fieldwork:
03/11-18/11/2012

Methodology: face-to-face

3. The crisis

QC1. Some analysts say that the impact of the economic crisis on the job market has already reached its peak and things will recover little by little. Others, on the contrary, say that the worst is still to come. Which of the two statements is closer to your opinion?



- The impact of the crisis on jobs has already reached its peak
- The worst is still to come
- Don't know

EU27		CY (tcc)	
EB78	EB77	EB78	EB77
Aut.2012	Sp.2012	Aut.2012	Sp.2012
29%	- 1	29%	+ 1
62%	+ 2	62%	- 2
9%	- 1	9%	+ 1

Evolution Autumn 2012 / Spring 2012

QC1. Some analysts say that the impact of the economic crisis on the job market has already reached its peak and things will recover little by little. Others, on the contrary, say that the worst is still to come. Which of the two statements is closer to your opinion?

The impact of the crisis on jobs has already reached its peak



CY (tcc)

TOTAL	EU27	CY (tcc)
	29%	29%



Age

Age	EU27	CY (tcc)
15-24	34%	24%
25-39	31%	24%
40-54	29%	36%
55 +	26%	30%

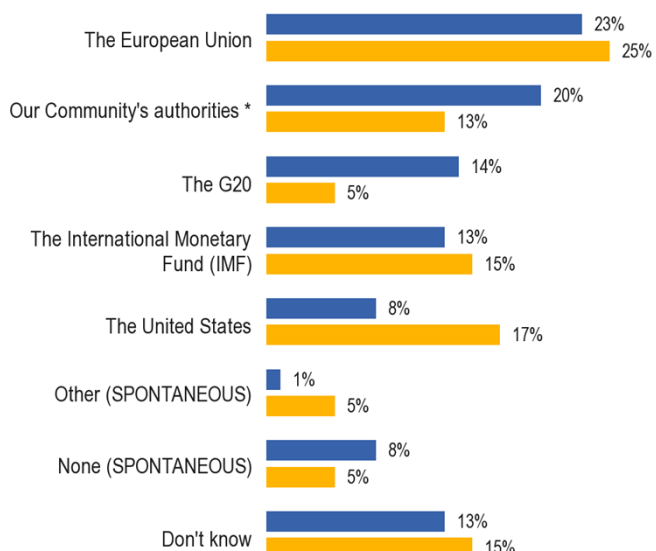


Education (End of)

Education (End of)	EU27	CY (tcc)
15-	23%	27%
16-19	29%	32%
20+	32%	29%
Still studying	39%	23%

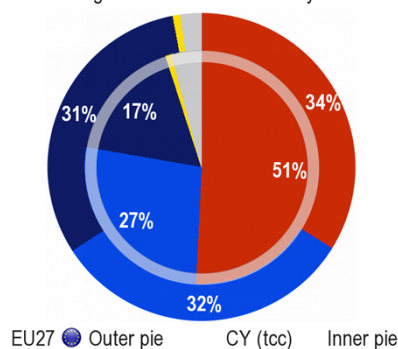
Socio-demographic breakdown

QC3b. In your opinion, which of the following is best able to take effective actions against the effects of the financial and economic crisis?



* Elsewhere item worded as follows: 'The (NATIONALITY) Government'

QC2. Which of the following statements best reflects your household situation?



- Your current situation does not allow you to make any plan for the future. You live day by day
- You know what you will be doing in the next six months
- You have a long-term perspective of what your household will be in the next 1 or 2 years
- Other
- Don't know

EU27		CY (tcc)	
EB78	EB77	EB78	EB77
Aut.2012	Sp.2012	Aut.2012	Sp.2012
34%	- 1	51%	- 6
32%	=	27%	+ 8
31%	+ 2	17%	+ 1
1%	- 1	1%	- 1
2%	=	4%	- 2

Evolution Autumn 2012 / Spring 2012

THE KEY INDICATORS RESULTS FOR CYPRUS (TCC)

Standard EB 78

EU27 
CY (tcc)

Number of interviews:
26.622

Number of interviews:
500

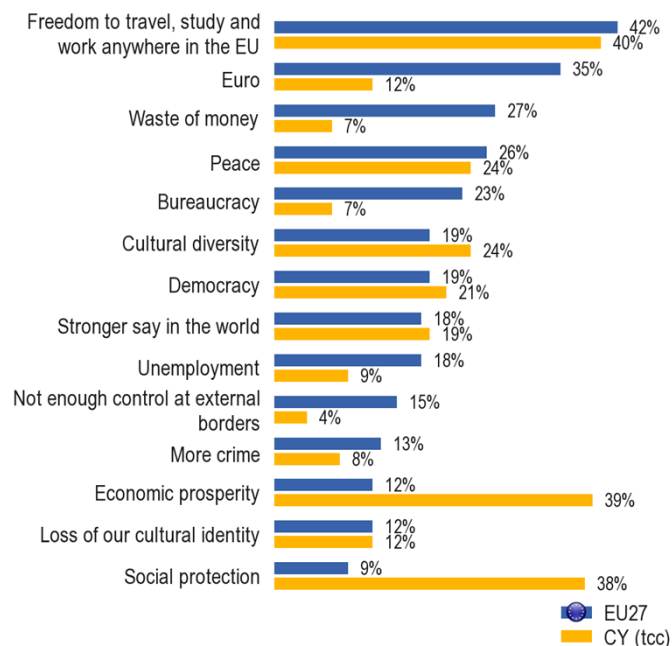
Fieldwork:
03/11-18/11/2012

Fieldwork:
03/11-18/11/2012

Methodology: face-to-face

4. The European Union

QA13. What does the EU mean to you personally?

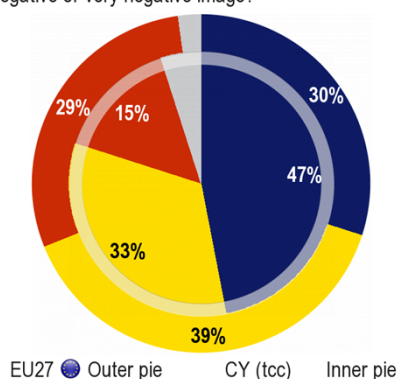


Evolution Autumn 2012 / Spring 2012

QA13. What does the EU mean to you personally?

	EU27		CY (tcc)	
	EB78	EB78 - EB77	EB78	EB78 - EB77
Freedom to travel, study and work anywhere in the EU	42%	+ 1	40%	+ 1
Euro	35%	- 2	12%	- 2
Waste of money	27%	=	7%	+ 3
Peace	26%	+ 2	24%	- 4
Bureaucracy	23%	=	7%	+ 1
Cultural diversity	19%	+ 1	24%	+ 3
Democracy	19%	- 1	21%	+ 1
Stronger say in the world	18%	=	19%	- 2
Unemployment	18%	+ 2	9%	+ 1
Not enough control at external borders	15%	- 1	4%	+ 1
More crime	13%	=	8%	+ 3
Economic prosperity	12%	=	39%	=
Loss of our cultural identity	12%	+ 1	12%	+ 1
Social protection	9%	+ 1	38%	- 2

QA12. In general, does the EU conjure up for you a very positive, fairly positive, neutral, fairly negative or very negative image?



EU27 ● Outer pie CY (tcc) Inner pie

	EU27		CY (tcc)	
	EB78 Aut.2012	EB77 Sp.2012	EB78 Aut.2012	EB77 Sp.2012
Total 'Positive'	30%	- 1	47%	- 1
Neutral	39%	=	33%	- 2
Total 'Negative'	29%	+ 1	15%	+ 1
Don't know	2%	=	5%	+ 2

Evolution Autumn 2012 / Spring 2012

QA12. In general, does the EU conjure up for you a very positive, fairly positive, neutral, fairly negative or very negative image?

Total 'Positive'

EU27 

CY (tcc)

TOTAL	30%	47%
-------	-----	-----



Age

15-24	35%	50%
25-39	31%	43%
40-54	29%	53%
55 +	28%	43%



Education (End of)

15-	22%	43%
16-19	27%	45%
20+	37%	58%
Still studying	41%	41%

Socio-demographic breakdown

THE KEY INDICATORS RESULTS FOR CYPRUS (TCC)