

Standard EB 77

EU27 

Number of interviews:
26.637

Fieldwork:
12/05-27/05/2012

RS 

Number of interviews:
1.020

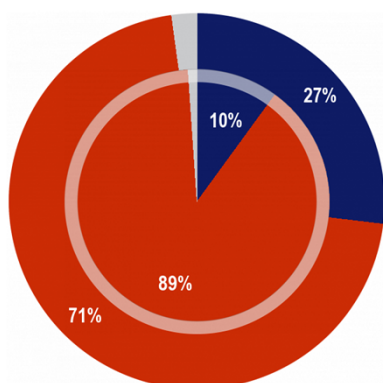
Fieldwork:
12/05-17/05/2012

Methodology: face-to-face

1. Life in the European Union

QA4a.1. How would you judge the current situation in each of the following?

The situation of the (NATIONALITY) economy



● Total 'Good'

● Total 'Bad'

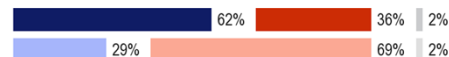
● Don't know

EU27  Outer pie

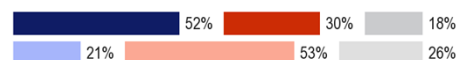
RS  Inner pie

QA4a. How would you judge the current situation in each of the following?

The financial situation of
your household



Your personal job situation



EU27 

RS 

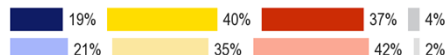
Total 'Good'

Total 'Bad'

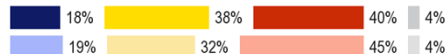
Don't know

QA5a. What are your expectations for the next twelve months: will the next twelve months be better, worse or the same, when it comes to...?

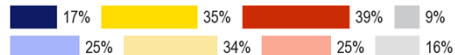
The economic situation in
(OUR COUNTRY)



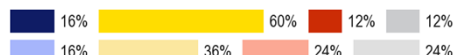
The employment situation in
(OUR COUNTRY)




The economic situation in
the EU



Your personal job situation



EU27 

RS 

Better

Same

Worse

Don't know

QA5a.2. What are your expectations for the next twelve months: will the next twelve months be better, worse or the same, when it comes to...?

The economic situation in (OUR COUNTRY)

Worse

EU27 

RS 

TOTAL

37%

42%



Age

Age	EU27	RS
15-24	31%	40%
25-39	35%	46%
40-54	39%	43%
55 +	38%	39%



Education (End of)

Education (End of)	EU27	RS
15-	40%	47%
16-19	38%	47%
20+	33%	37%
Still studying	33%	28%

Socio-demographic breakdown

THE KEY INDICATORS RESULTS FOR SERBIA



Standard EB 77

EU27



Number of interviews:
26.637

Fieldwork:
12/05-27/05/2012

RS



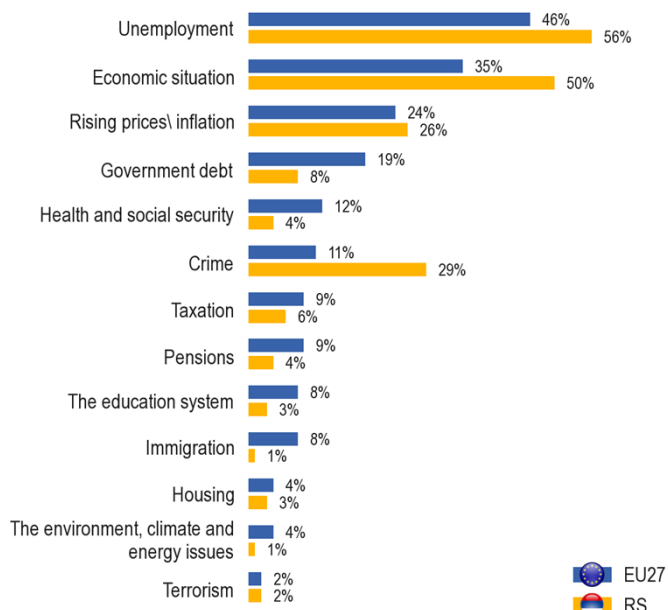
Number of interviews:
1.020

Fieldwork:
12/05-17/05/2012

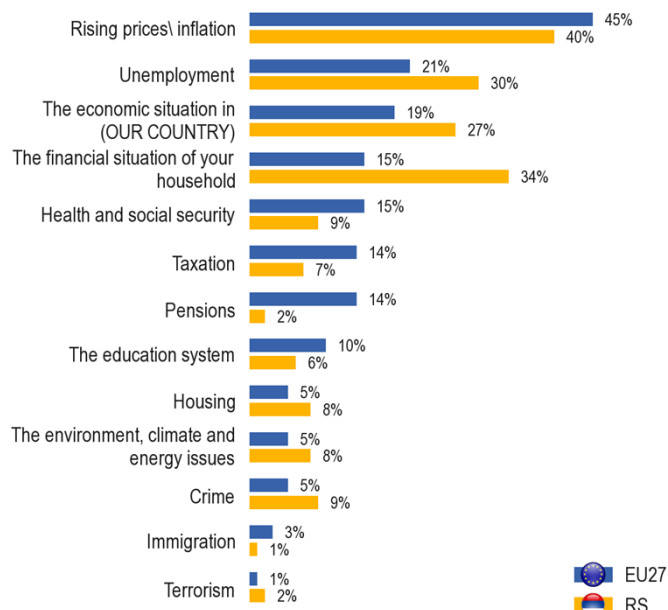
Methodology: face-to-face

1. Life in the European Union

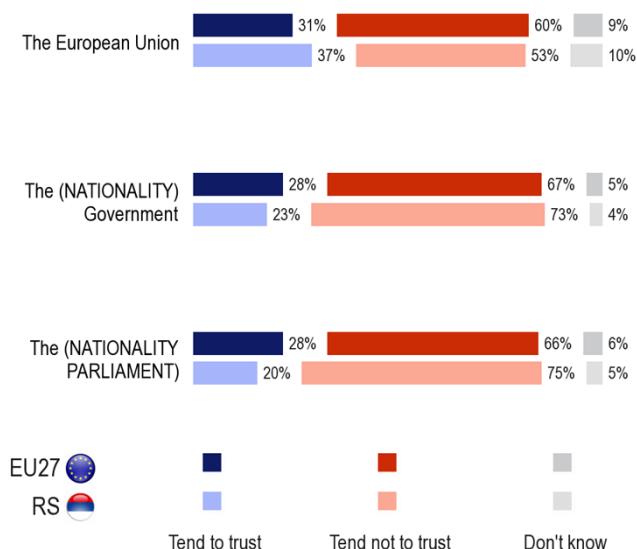
QA7a. What do you think are the two most important issues facing (OUR COUNTRY) at the moment?



QA8a. And personally, what are the two most important issues you are facing at the moment?



QA13. I would like to ask you a question about how much trust you have in certain institutions. For each of the following institutions, please tell me if you tend to trust it or tend not to trust it.



QA13.4. I would like to ask you a question about how much trust you have in certain institutions. For each of the following institutions, please tell me if you tend to trust it or tend not to trust it.

The European Union

Tend to trust



TOTAL	31%	37%
-------	-----	-----



Age

15-24	40%	41%
25-39	31%	38%
40-54	29%	38%
55 +	28%	33%



Education (End of)

15-	22%	29%
16-19	28%	33%
20+	38%	47%
Still studying	45%	49%

Socio-demographic breakdown

THE KEY INDICATORS RESULTS FOR SERBIA



Standard EB 77

EU27



Number of interviews:
26.637

Fieldwork:
12/05-27/05/2012

RS



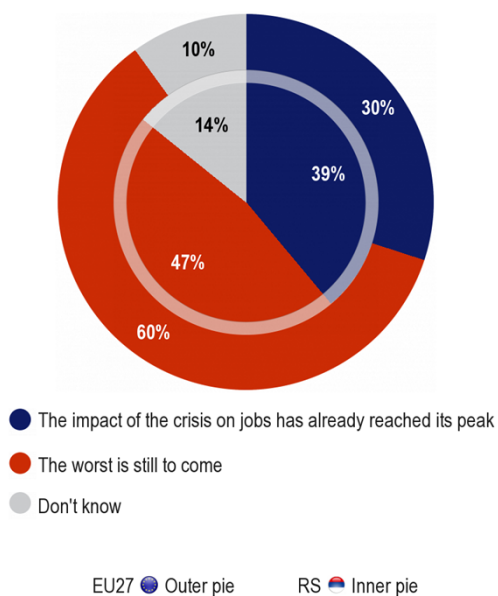
Number of interviews:
1.020

Fieldwork:
12/05-17/05/2012

Methodology: face-to-face

2. The Europeans and the crisis

QC1. Some analysts say that the impact of the economic crisis on the job market has already reached its peak and things will recover little by little. Others, on the contrary, say that the worst is still to come. Which of the two statements is closer to your opinion?



QC1. Some analysts say that the impact of the economic crisis on the job market has already reached its peak and things will recover little by little. Others, on the contrary, say that the worst is still to come. Which of the two statements is closer to your opinion?

The impact of the crisis on jobs has already reached its peak



TOTAL	EU27	RS
	30%	39%



Age

Age	EU27	RS
15-24	35%	37%
25-39	33%	41%
40-54	30%	39%
55 +	27%	37%

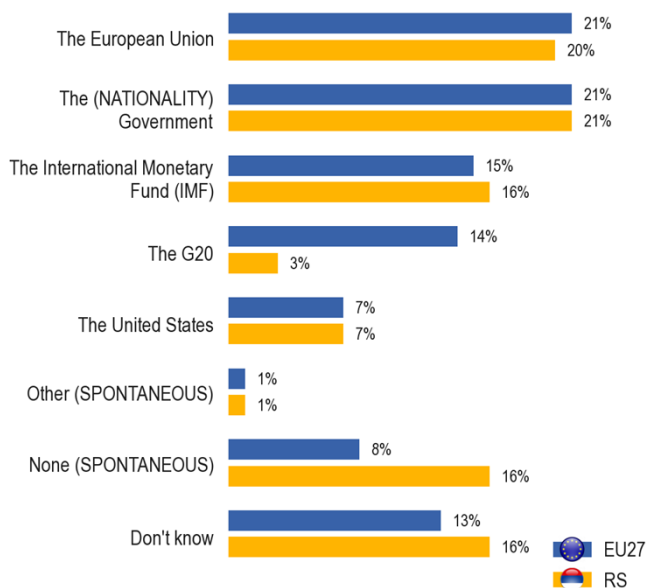


Education (End of)

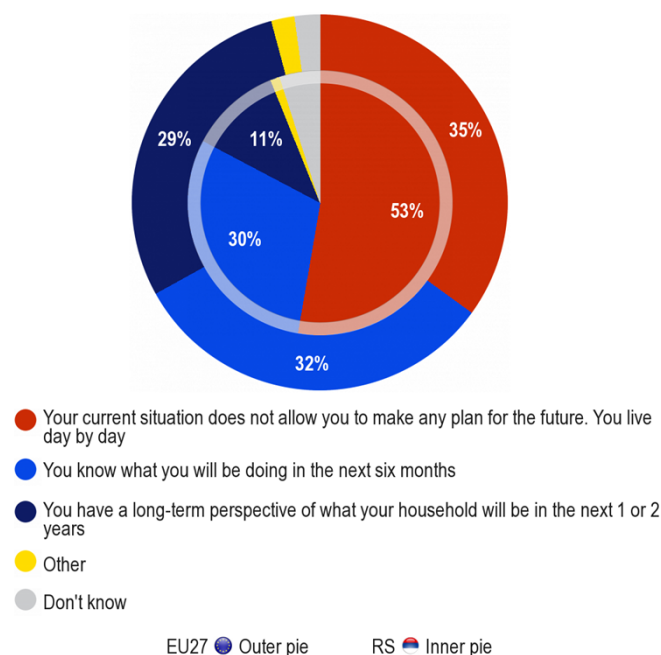
Education (End of)	EU27	RS
15-	24%	29%
16-19	30%	39%
20+	35%	46%
Still studying	37%	37%

Socio-demographic breakdown

QC3a. In your opinion, which of the following is best able to take effective actions against the effects of the financial and economic crisis?



QC2. Which of the following statements best reflects your household situation?



THE KEY INDICATORS RESULTS FOR SERBIA



Standard EB 77

EU27



Number of interviews:
26.637

Fieldwork:
12/05-27/05/2012

RS



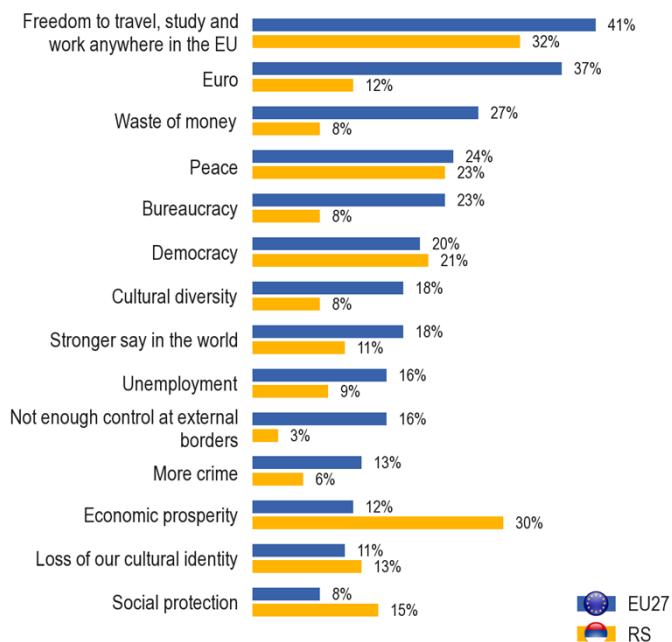
Number of interviews:
1.020

Fieldwork:
12/05-17/05/2012

Methodology: face-to-face

3. The EU and the citizens

QA15. What does the EU mean to you personally?



QA15. What does the EU mean to you personally?

Freedom to travel, study and work anywhere in the EU



TOTAL	41%	32%
-------	-----	-----



Age

15-24	49%	42%
25-39	45%	30%
40-54	39%	31%
55 +	35%	30%

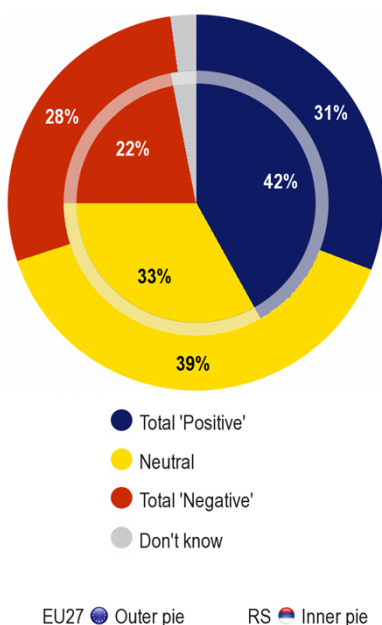


Education (End of)

15-	27%	27%
16-19	39%	28%
20+	50%	34%
Still studying	56%	54%

Socio-demographic breakdown

QA14. In general, does the EU conjure up for you a very positive, fairly positive, neutral, fairly negative or very negative image?



QA14. In general, does the EU conjure up for you a very positive, fairly positive, neutral, fairly negative or very negative image?

Total 'Positive'



TOTAL	31%	42%
-------	-----	-----



Age

15-24	36%	48%
25-39	32%	42%
40-54	29%	41%
55 +	29%	39%



Education (End of)

15-	22%	25%
16-19	27%	36%
20+	41%	54%
Still studying	40%	59%

Socio-demographic breakdown

THE KEY INDICATORS RESULTS FOR SERBIA

