

Standard EB 77

EU27 

Number of interviews:
26.637

Fieldwork:
12/05-27/05/2012

HR 

Number of interviews:
1.000

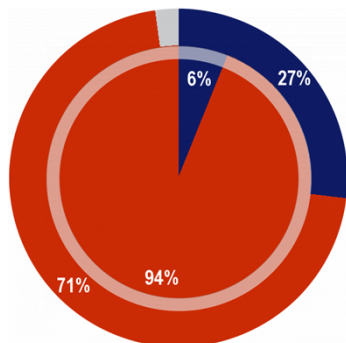
Fieldwork:
12/05-27/05/2012

Methodology: face-to-face

1. Life in the European Union

QA4a.1. How would you judge the current situation in each of the following?

The situation of the (NATIONALITY) economy



EU27  Outer pie HR  Inner pie

	EU27		HR	
	EB77 Sp.2012	EB76 Aut.2011	EB77 Sp.2012	EB76 Aut.2011
Total 'Good'	27%	- 1	6%	+ 1
Total 'Bad'	71%	=	94%	=
Don't know	2%	+ 1	0%	- 1

Evolution Spring 2012 / Autumn 2011

QA4a. How would you judge the current situation in each of the following?

The financial situation of your household

Your personal job situation

EU27 
HR 

Total 'Good'

Total 'Bad'

Don't know

QA5a. What are your expectations for the next twelve months: will the next twelve months be better, worse or the same, when it comes to...?

The economic situation in (OUR COUNTRY)

The employment situation in (OUR COUNTRY)

The economic situation in the EU

Your personal job situation

EU27 
HR 

Better Same Worse Don't know

Evolution Spring 2012 / Autumn 2011

QA5a.2. What are your expectations for the next twelve months: will the next twelve months be better, worse or the same, when it comes to...?

The economic situation in (OUR COUNTRY)

	EU27		HR	
	EB77	EB77 - EB76	EB77	EB77 - EB76
Better	19%	+ 3	20%	+ 2
Same	40%	+ 4	37%	=
Worse	37%	- 7	41%	- 1
Don't know	4%	=	2%	- 1

THE KEY INDICATORS RESULTS FOR CROATIA



Standard EB 77

EU27



Number of interviews:
26.637

Fieldwork:
12/05-27/05/2012

HR



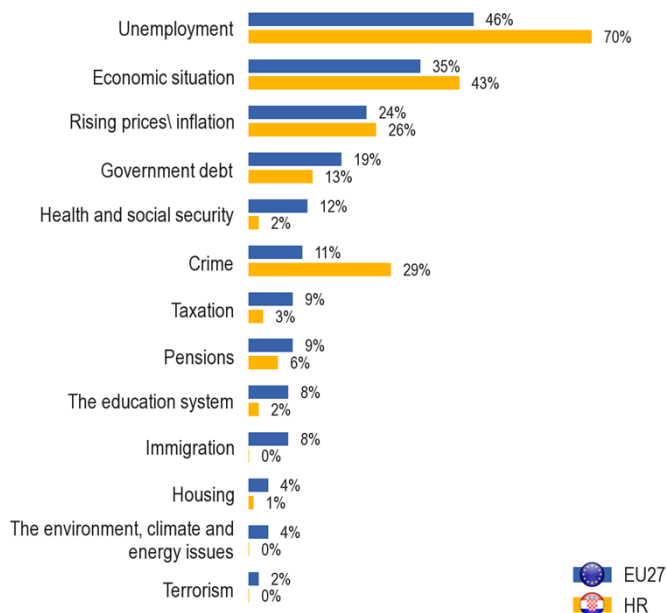
Number of interviews:
1.000

Fieldwork:
12/05-27/05/2012

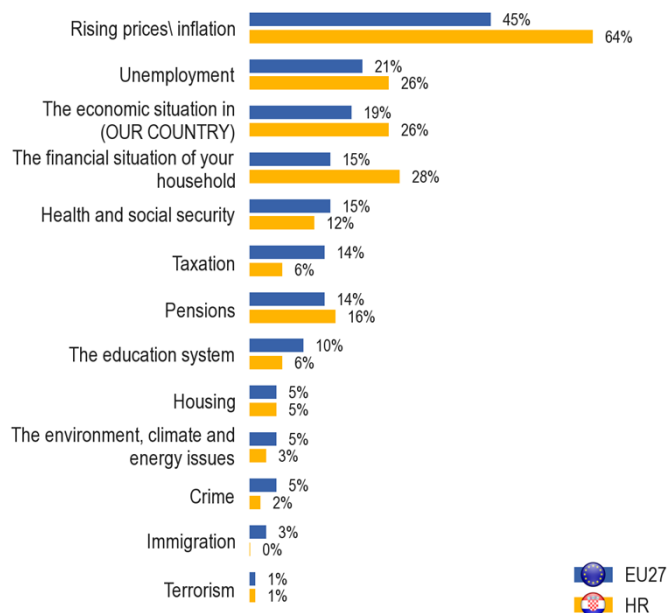
Methodology: face-to-face

1. Life in the European Union

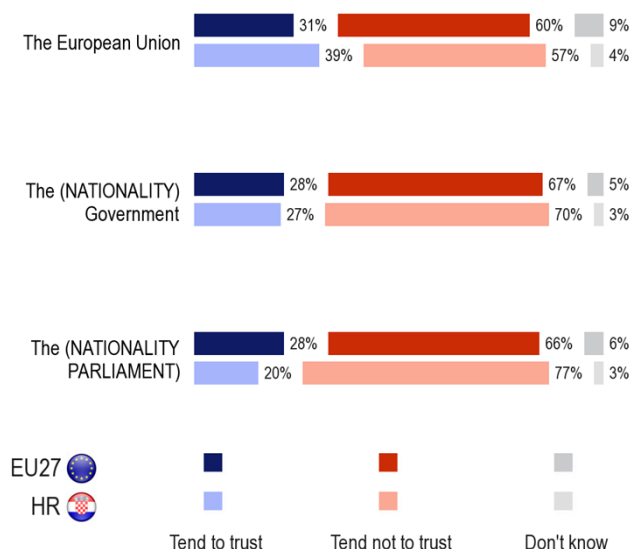
QA7a. What do you think are the two most important issues facing (OUR COUNTRY) at the moment?



QA8a. And personally, what are the two most important issues you are facing at the moment?



QA13. I would like to ask you a question about how much trust you have in certain institutions. For each of the following institutions, please tell me if you tend to trust it or tend not to trust it.



Evolution Spring 2012 / Autumn 2011

QA13.4. I would like to ask you a question about how much trust you have in certain institutions. For each of the following institutions, please tell me if you tend to trust it or tend not to trust it.

The European Union

	EU27		HR	
	EB77	EB77 - EB76	EB77	EB77 - EB76
Tend to trust	31%	- 3	39%	+ 9
Tend not to trust	60%	+ 5	57%	- 5
Don't know	9%	- 2	4%	- 4

THE KEY INDICATORS RESULTS FOR CROATIA



Standard EB 77

EU27 

Number of interviews:
26.637

Fieldwork:
12/05-27/05/2012

HR 

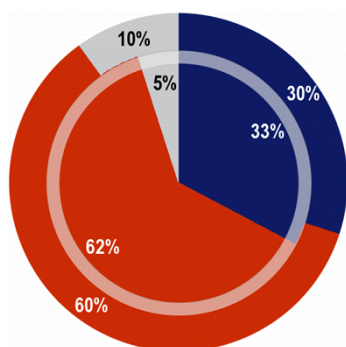
Number of interviews:
1.000

Fieldwork:
12/05-27/05/2012




Methodology: face-to-face

2. The Europeans and the crisis

QC1. Some analysts say that the impact of the economic crisis on the job market has already reached its peak and things will recover little by little. Others, on the contrary, say that the worst is still to come. Which of the two statements is closer to your opinion?



EU27  Outer pie HR  Inner pie

-  The impact of the crisis on jobs has already reached its peak
-  The worst is still to come
-  Don't know

EU27		HR	
EB77 Sp.2012	EB76 Aut.2011	EB77 Sp.2012	EB76 Aut.2011
30%	+ 7	33%	+ 3
60%	- 8	62%	- 3
10%	+ 1	5%	=

Evolution Spring 2012 / Autumn 2011

QC1. Some analysts say that the impact of the economic crisis on the job market has already reached its peak and things will recover little by little. Others, on the contrary, say that the worst is still to come. Which of the two statements is closer to your opinion?

The impact of the crisis on jobs has already reached its peak

EU27 

HR 

TOTAL	EU27	HR
30%	30%	33%



Age

Age	EU27	HR
15-24	35%	33%
25-39	33%	38%
40-54	30%	31%
55 +	27%	31%

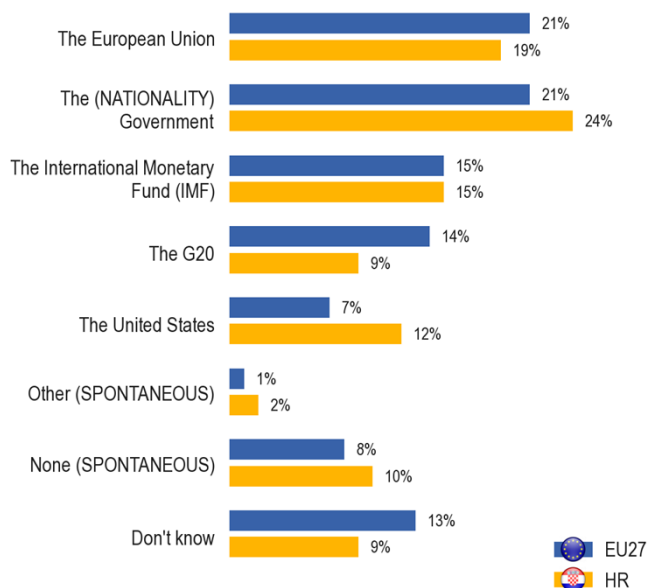


Education (End of)

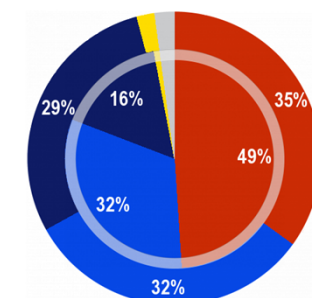
Education (End of)	EU27	HR
15-	24%	29%
16-19	30%	33%
20+	35%	31%
Still studying	37%	41%

Socio-demographic breakdown




QC3a. In your opinion, which of the following is best able to take effective actions against the effects of the financial and economic crisis?





QC2. Which of the following statements best reflects your household situation?



EU27  Outer pie HR  Inner pie

-  Your current situation does not allow you to make any plan for the future. You live day by day
-  You know what you will be doing in the next six months
-  You have a long-term perspective of what your household will be in the next 1 or 2 years

-  Other
-  Don't know

EU27		HR	
EB77 Sp.2012	EB76 Aut.2011	EB77 Sp.2012	EB76 Aut.2011
35%	+ 1	49%	- 1
32%	=	32%	+ 2
29%	=	16%	- 2
2%	=	1%	+ 1
2%	- 1	2%	=

Evolution Spring 2012 / Autumn 2011

THE KEY INDICATORS RESULTS FOR CROATIA



Standard EB 77

EU27 

Number of interviews:
26.637

Fieldwork:
12/05-27/05/2012

HR 

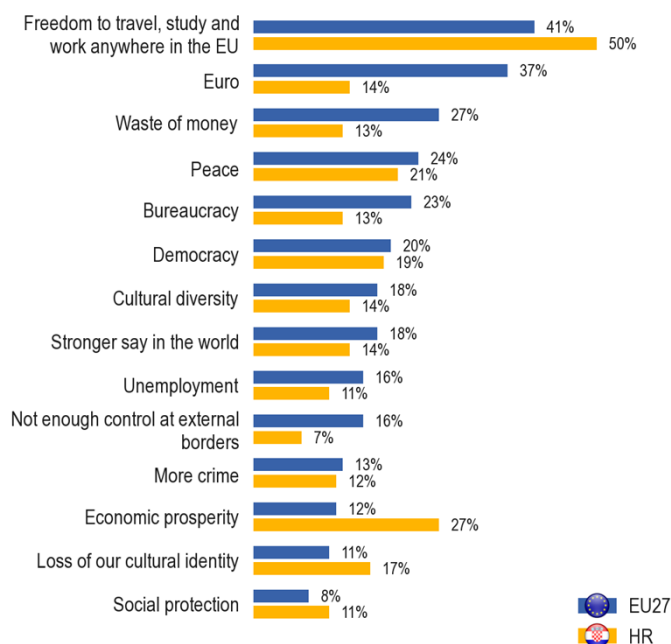
Number of interviews:
1.000

Fieldwork:
12/05-27/05/2012

Methodology: face-to-face

3. The EU and the citizens

QA15. What does the EU mean to you personally?

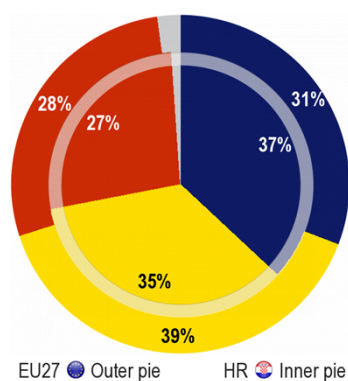


Evolution Spring 2012 / Autumn 2011

QA15. What does the EU mean to you personally?

	EU27		HR	
	EB77	EB77 - EB76	EB77	EB77 - EB76
Freedom to travel, study and work anywhere in the EU	41%	=	50%	+ 2
Euro	37%	=	14%	- 6
Waste of money	27%	- 1	13%	- 3
Peace	24%	+ 3	21%	+ 8
Bureaucracy	23%	=	13%	- 1
Democracy	20%	- 1	19%	+ 1
Cultural diversity	18%	- 1	14%	- 2
Stronger say in the world	18%	- 2	14%	- 1
Unemployment	16%	=	11%	+ 1
Not enough control at external borders	16%	+ 1	7%	=
More crime	13%	=	12%	+ 1
Economic prosperity	12%	=	27%	+ 1
Loss of our cultural identity	11%	- 1	17%	- 3
Social protection	8%	- 2	11%	- 4

QA14. In general, does the EU conjure up for you a very positive, fairly positive, neutral, fairly negative or very negative image?



EU27 ● Outer pie HR ● Inner pie

	EU27		HR	
	EB77 Sp.2012	EB76 Aut.2011	EB77 Sp.2012	EB76 Aut.2011
Total 'Positive'	31%	=	37%	+ 3
Neutral	39%	- 2	35%	- 1
Total 'Negative'	28%	+ 2	27%	- 1
Don't know	2%	=	1%	- 1

Evolution Spring 2012 / Autumn 2011

QA14. In general, does the EU conjure up for you a very positive, fairly positive, neutral, fairly negative or very negative image?

Total 'Positive'

EU27 

HR 

TOTAL	31%	37%
-------	-----	-----



Age

Age	EU27 (%)	HR (%)
15-24	36%	39%
25-39	32%	33%
40-54	29%	37%
55 +	29%	41%



Education (End of)

Education (End of)	EU27 (%)	HR (%)
15-	22%	27%
16-19	27%	38%
20+	41%	43%
Still studying	40%	46%

Socio-demographic breakdown

THE KEY INDICATORS RESULTS FOR CROATIA

