

## Standard EB 77

EU27 

Number of interviews:  
26.637

Fieldwork:  
12/05-27/05/2012

FR 

Number of interviews:  
1.007

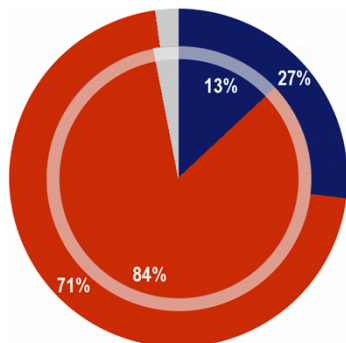
Fieldwork:  
12/05-27/05/2012

Methodology: face-to-face

## 1. Life in the European Union

QA4a.1. How would you judge the current situation in each of the following?

The situation of the (NATIONALITY) economy



EU27  Outer pie FR  Inner pie

|              | EU27            |                  | FR              |                  |
|--------------|-----------------|------------------|-----------------|------------------|
|              | EB77<br>Sp.2012 | EB76<br>Aut.2011 | EB77<br>Sp.2012 | EB76<br>Aut.2011 |
| Total 'Good' | 27%             | - 1              | 13%             | + 1              |
| Total 'Bad'  | 71%             | =                | 84%             | - 2              |
| Don't know   | 2%              | + 1              | 3%              | + 1              |

Evolution Spring 2012 / Autumn 2011

QA4a. How would you judge the current situation in each of the following?



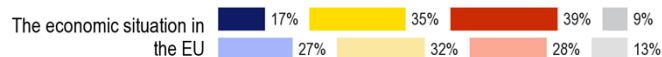
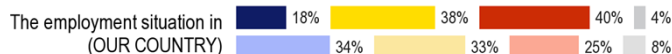
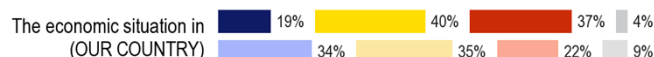
EU27   
FR 

Total 'Good'

Total 'Bad'

Don't know

QA5a. What are your expectations for the next twelve months: will the next twelve months be better, worse or the same, when it comes to...?



EU27   
FR 

Better Same Worse Don't know

Evolution Spring 2012 / Autumn 2011

QA5a.2. What are your expectations for the next twelve months: will the next twelve months be better, worse or the same, when it comes to...?

The economic situation in (OUR COUNTRY)

|            | EU27 |             | FR   |             |
|------------|------|-------------|------|-------------|
|            | EB77 | EB77 - EB76 | EB77 | EB77 - EB76 |
| Better     | 19%  | + 3         | 34%  | + 17        |
| Same       | 40%  | + 4         | 35%  | + 3         |
| Worse      | 37%  | - 7         | 22%  | - 24        |
| Don't know | 4%   | =           | 9%   | + 4         |

## THE KEY INDICATORS RESULTS FOR FRANCE



## Standard EB 77

EU27 

Number of interviews:  
26.637

Fieldwork:  
12/05-27/05/2012

FR 

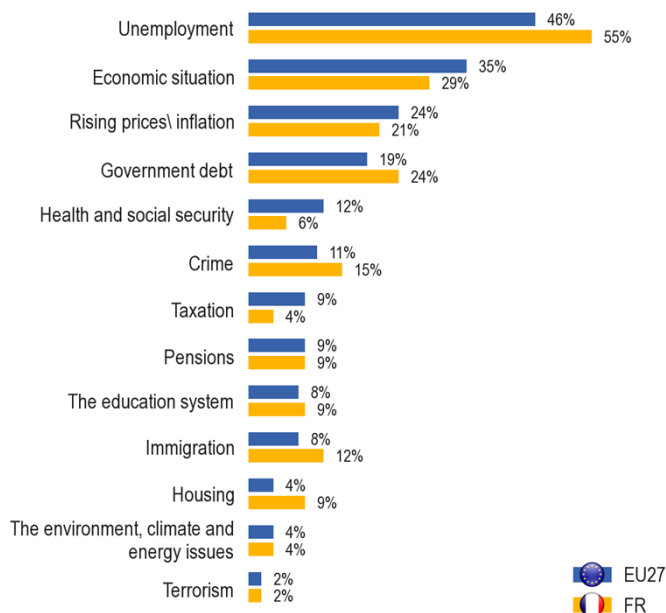
Number of interviews:  
1.007

Fieldwork:  
12/05-27/05/2012

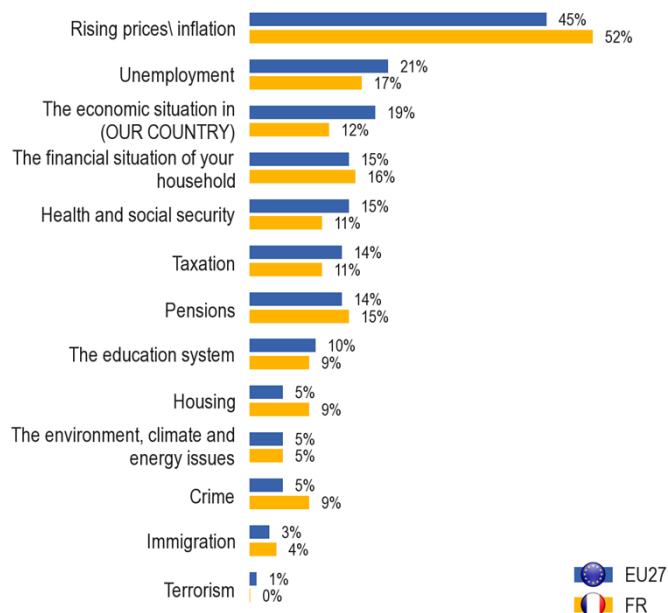
Methodology: face-to-face

## 1. Life in the European Union

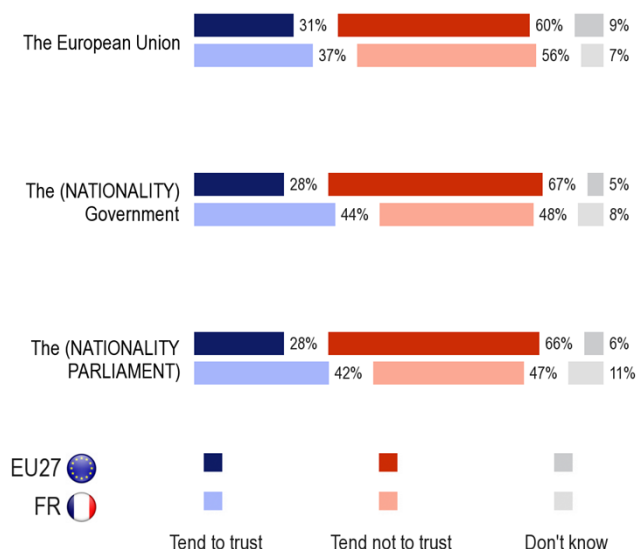
QA7a. What do you think are the two most important issues facing (OUR COUNTRY) at the moment?



QA8a. And personally, what are the two most important issues you are facing at the moment?



QA13. I would like to ask you a question about how much trust you have in certain institutions. For each of the following institutions, please tell me if you tend to trust it or tend not to trust it.



Evolution Spring 2012 / Autumn 2011

QA13.4. I would like to ask you a question about how much trust you have in certain institutions. For each of the following institutions, please tell me if you tend to trust it or tend not to trust it.

The European Union

|                   | EU27 |             | FR   |             |
|-------------------|------|-------------|------|-------------|
|                   | EB77 | EB77 - EB76 | EB77 | EB77 - EB76 |
| Tend to trust     | 31%  | - 3         | 37%  | + 7         |
| Tend not to trust | 60%  | + 5         | 56%  | - 4         |
| Don't know        | 9%   | - 2         | 7%   | - 3         |

## THE KEY INDICATORS RESULTS FOR FRANCE



## Standard EB 77

EU27 

Number of interviews:  
26.637

Fieldwork:  
12/05-27/05/2012

FR 

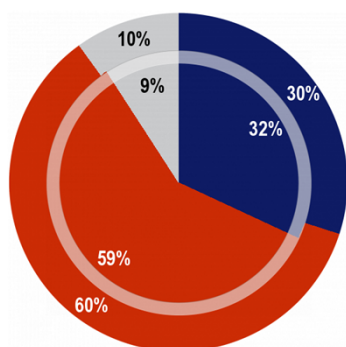
Number of interviews:  
1.007

Fieldwork:  
12/05-27/05/2012

Methodology: face-to-face

## 2. The Europeans and the crisis

QC1. Some analysts say that the impact of the economic crisis on the job market has already reached its peak and things will recover little by little. Others, on the contrary, say that the worst is still to come. Which of the two statements is closer to your opinion?



- The impact of the crisis on jobs has already reached its peak
- The worst is still to come
- Don't know

Evolution Spring 2012 / Autumn 2011

| EU27         |               | FR           |               |
|--------------|---------------|--------------|---------------|
| EB77 Sp.2012 | EB76 Aut.2011 | EB77 Sp.2012 | EB76 Aut.2011 |
| 30%          | + 7           | 32%          | + 14          |
| 60%          | - 8           | 59%          | - 17          |
| 10%          | + 1           | 9%           | + 3           |

QC1. Some analysts say that the impact of the economic crisis on the job market has already reached its peak and things will recover little by little. Others, on the contrary, say that the worst is still to come. Which of the two statements is closer to your opinion?

The impact of the crisis on jobs has already reached its peak

EU27

FR

| TOTAL | 30% | 32% |
|-------|-----|-----|
|-------|-----|-----|



Age

| Age   | EU27 | FR  |
|-------|------|-----|
| 15-24 | 35%  | 44% |
| 25-39 | 33%  | 33% |
| 40-54 | 30%  | 32% |
| 55 +  | 27%  | 27% |

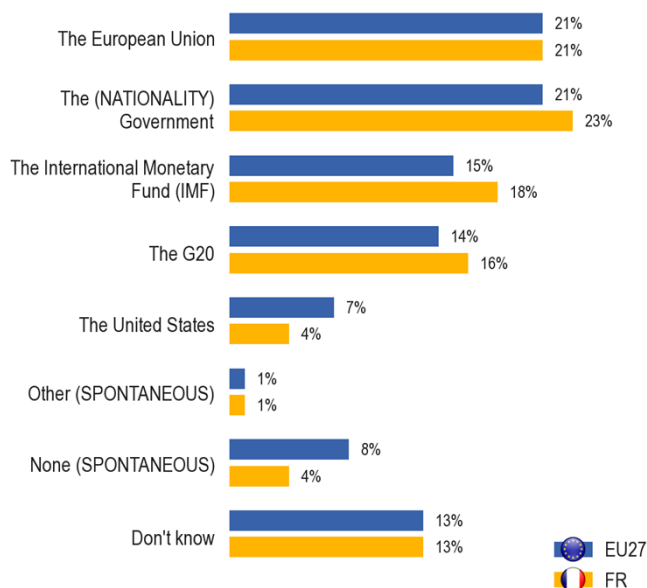


Education (End of)

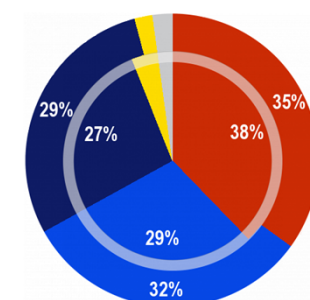
| Education (End of) | EU27 | FR  |
|--------------------|------|-----|
| 15-                | 24%  | 30% |
| 16-19              | 30%  | 25% |
| 20+                | 35%  | 38% |
| Still studying     | 37%  | 52% |

Socio-demographic breakdown

QC3a. In your opinion, which of the following is best able to take effective actions against the effects of the financial and economic crisis?



QC2. Which of the following statements best reflects your household situation?



- Your current situation does not allow you to make any plan for the future. You live day by day
- You know what you will be doing in the next six months
- You have a long-term perspective of what your household will be in the next 1 or 2 years
- Other
- Don't know

Evolution Spring 2012 / Autumn 2011

| EU27         |               | FR           |               |
|--------------|---------------|--------------|---------------|
| EB77 Sp.2012 | EB76 Aut.2011 | EB77 Sp.2012 | EB76 Aut.2011 |
| 35%          | + 1           | 38%          | =             |
| 27%          | =             | 29%          | - 1           |
| 29%          | =             | 27%          | - 1           |
| 2%           | =             | 4%           | + 1           |
| 2%           | - 1           | 2%           | + 1           |

## THE KEY INDICATORS RESULTS FOR FRANCE



## Standard EB 77

EU27 

Number of interviews:  
26.637

Fieldwork:  
12/05-27/05/2012

FR 

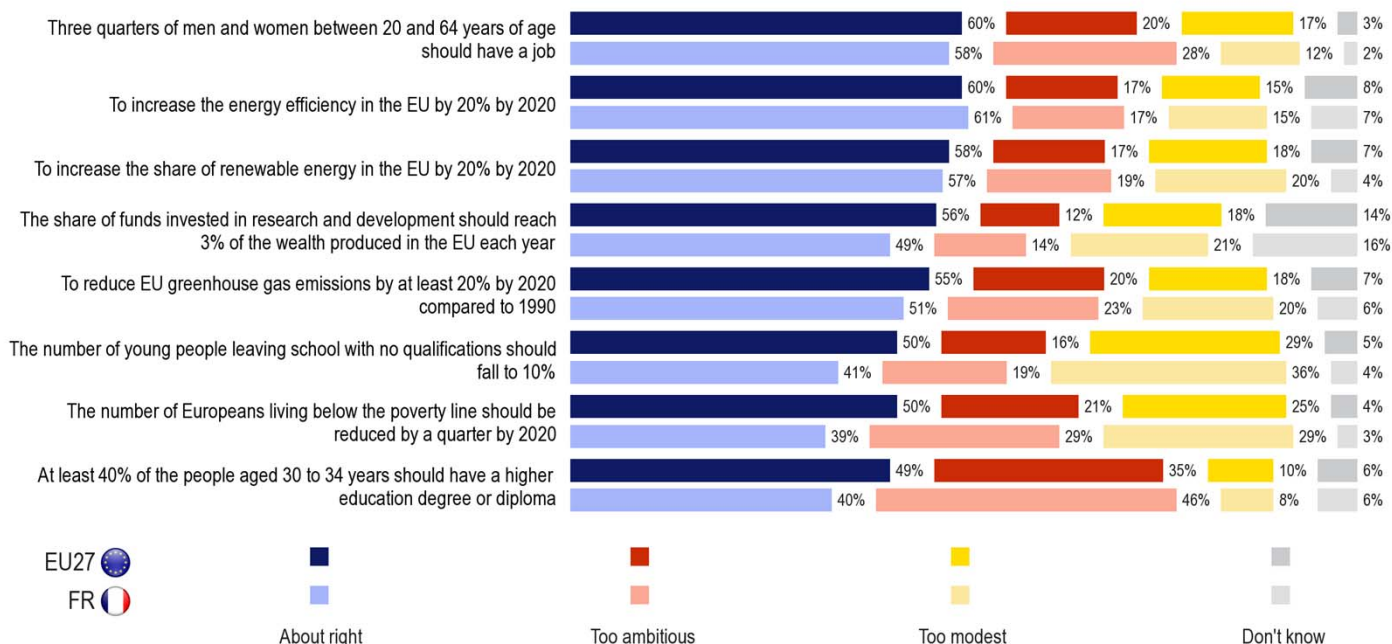
Number of interviews:  
1.007

Fieldwork:  
12/05-27/05/2012

Methodology: face-to-face

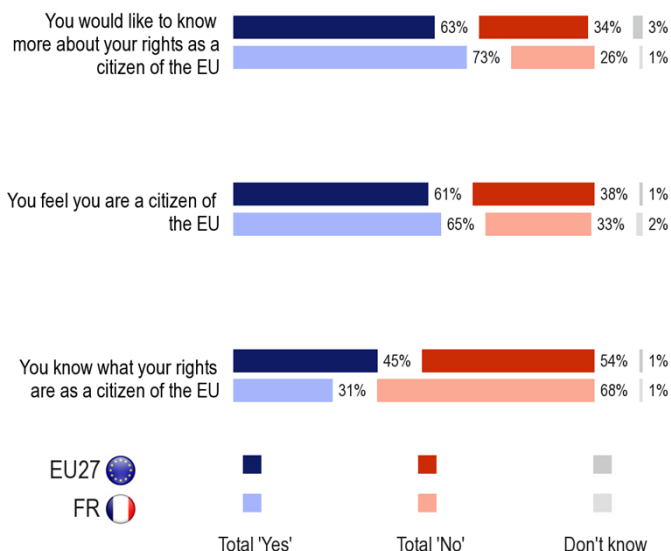
### 3. Europe 2020

QB2. Thinking about each of the following objectives to be reached by 2020 in the EU, would you say that it is too ambitious, about right or too modest?

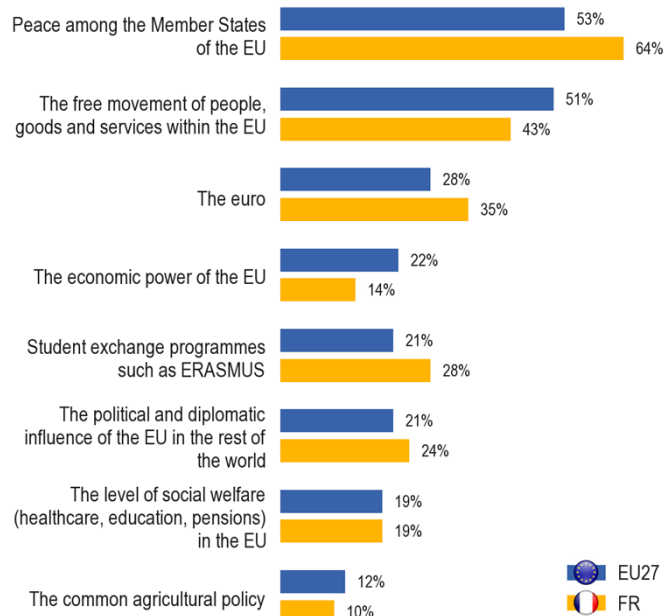


### 4. EU Citizenship

QD3. For each of the following statements, please tell me to what extent it corresponds or not to your own opinion.



QD8T. Which of the following do you think is the most positive result of the EU? Firstly? And then?



### THE KEY INDICATORS RESULTS FOR FRANCE

