



## Standard EB 76

EU27

Number of interviews:  
26.594Fieldwork:  
05/11-20/11/2011

TR

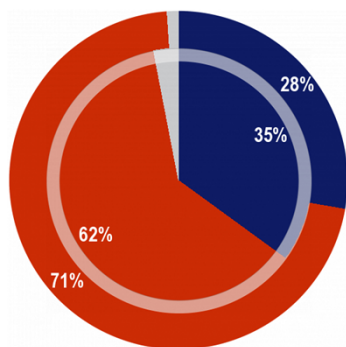
Number of interviews:  
1.001Fieldwork:  
05/11-20/11/2011

Methodology: face-to-face

## 1. Life in the European Union

QA4.1. How would you judge the current situation in each of the following?

The situation of the (NATIONALITY) economy



EU27 ● Outer pie TR ● Inner pie

	EU27		TR	
	EB76 Aut.2011	EB75 Sp.2011	EB76 Aut.2011	EB75 Sp.2011
Total 'Good'	28%	- 2	35%	- 4
Total 'Bad'	71%	+ 3	62%	+ 4
Don't know	1%	- 1	3%	=

Evolution Aut.2011/Sp.2011

QA4. How would you judge the current situation in each of the following?

The financial situation of your household

	EU27	TR	Don't know
Total 'Good'	61%	36%	3%
Total 'Bad'	40%	56%	4%

Your personal job situation

	EU27	TR	Don't know
Total 'Good'	51%	30%	19%
Total 'Bad'	35%	49%	16%



Total 'Good' Total 'Bad' Don't know

QA5. What are your expectations for the next twelve months: will the next twelve months be better, worse or the same, when it comes to...?

The economic situation in (OUR COUNTRY)

	EU27	TR	Don't know
Better	16%	44%	4%
Worse	24%	31%	10%
Same	36%	35%	

The economic situation in the EU

	EU27	TR	Don't know
Better	16%	44%	9%
Worse	11%	34%	25%
Same	31%	30%	

Your personal job situation

	EU27	TR	Don't know
Better	16%	13%	12%
Worse	15%	27%	19%
Same	59%	39%	

The employment situation in (OUR COUNTRY)

	EU27	TR	Don't know
Better	15%	46%	4%
Worse	16%	34%	15%
Same	35%	35%	



Better Worse Same Don't know

Evolution Autumn 2011 / Spring 2011

QA5.2. What are your expectations for the next twelve months: will the next twelve months be better, worse or the same, when it comes to...?

The economic situation in (OUR COUNTRY)

	EU27		TR	
	EB76	EB76 - EB75	EB76	EB76 - EB75
Better	16%	- 7	24%	- 3
Same	36%	- 8	35%	- 2
Worse	44%	+ 16	31%	+ 2
Don't know	4%	- 1	10%	+ 3

THE KEY INDICATORS  
RESULTS FOR TURKEY



Standard EB 76

EU27



Number of interviews:  
26.594

Fieldwork:  
05/11-20/11/2011

TR



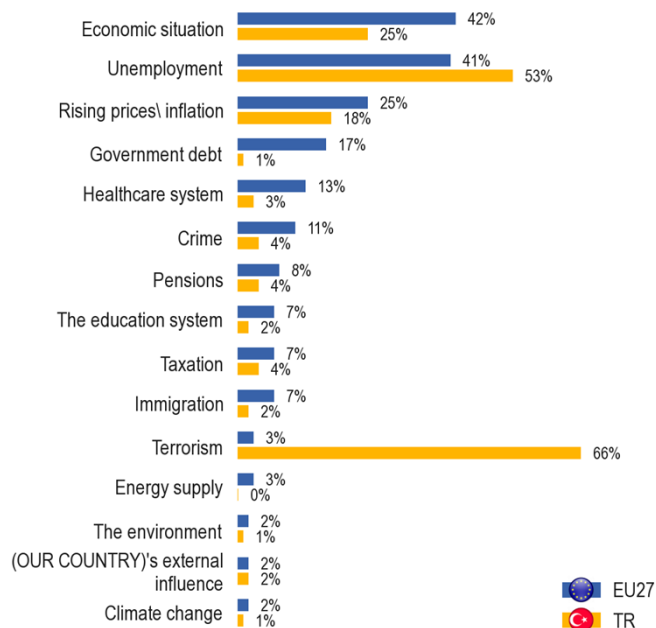
Number of interviews:  
1.001

Fieldwork:  
05/11-20/11/2011

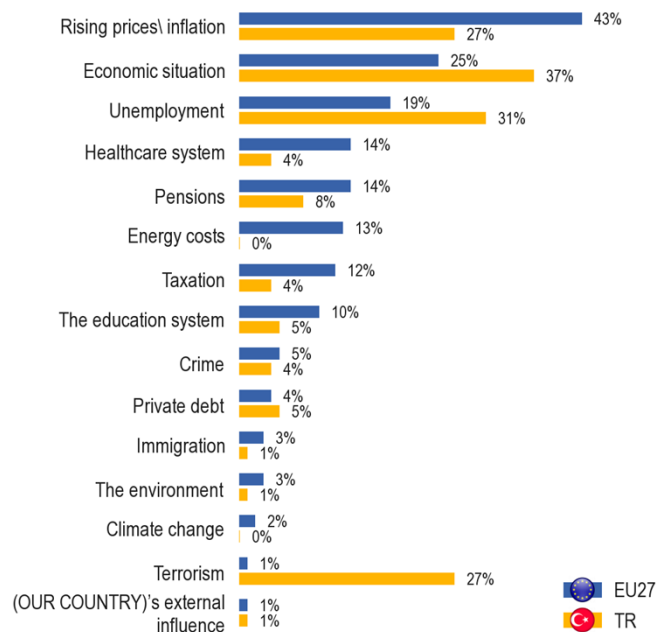
Methodology: face-to-face

## 1. Life in the European Union

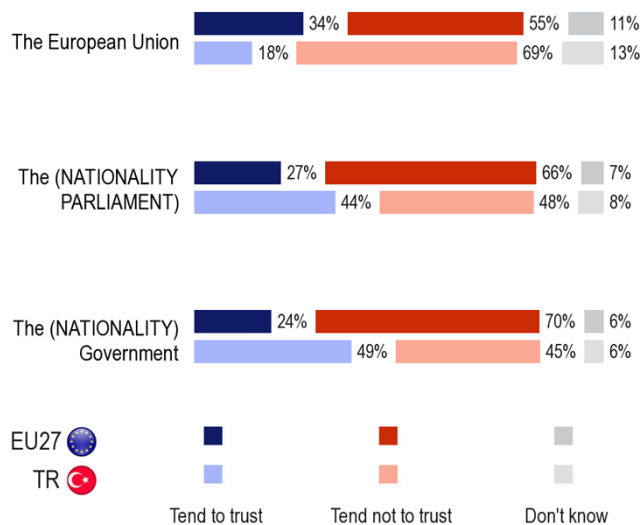
QA6a2. What do you think are the two most important issues facing (OUR COUNTRY) at the moment?



QA7a2. And personally, what are the two most important issues you are facing at the moment?



QA10. I would like to ask you a question about how much trust you have in certain institutions. For each of the following institutions, please tell me if you tend to trust it or tend not to trust it.



Evolution Autumn 2011 / Spring 2011

QA10.8. I would like to ask you a question about how much trust you have in certain institutions. For each of the following institutions, please tell me if you tend to trust it or tend not to trust it.

The European Union

	EU27		TR	
	EB76	EB76 - EB75	EB76	EB76 - EB75
Tend to trust	34%	- 7	18%	- 4
Tend not to trust	55%	+ 8	69%	+ 6
Don't know	11%	- 1	13%	- 2

## THE KEY INDICATORS RESULTS FOR TURKEY





## Standard EB 76

EU27

Number of interviews:  
26.594Fieldwork:  
05/11-20/11/2011

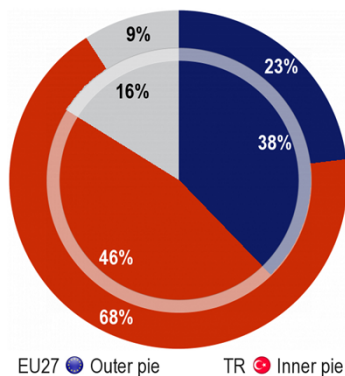
TR

Number of interviews:  
1.001Fieldwork:  
05/11-20/11/2011

Methodology: face-to-face

## 2. The Europeans and the crisis

QC1. Some analysts say that the impact of the economic crisis on the job market has already reached its peak and things will recover little by little. Others, on the contrary, say that the worst is still to come. Which of the two statements is closer to your opinion?



EU27 ● Outer pie TR ● Inner pie

- The impact of the crisis on jobs has already reached its peak
- The worst is still to come
- Don't know

Evolution Aut.2011/Sp.2011

EU27		TR	
EB76 Aut.2011	EB75 Sp.2011	EB76 Aut.2011	EB75 Sp.2011
23%	- 20	38%	- 12
68%	+ 21	46%	+ 20
9%	- 1	16%	- 8

QC1. Some analysts say that the impact of the economic crisis on the job market has already reached its peak and things will recover little by little. Others, on the contrary, say that the worst is still to come. Which of the two statements is closer to your opinion?

The impact of the crisis on jobs has already reached its peak



TOTAL	EU27	TR
	23%	38%



## Education (End of)

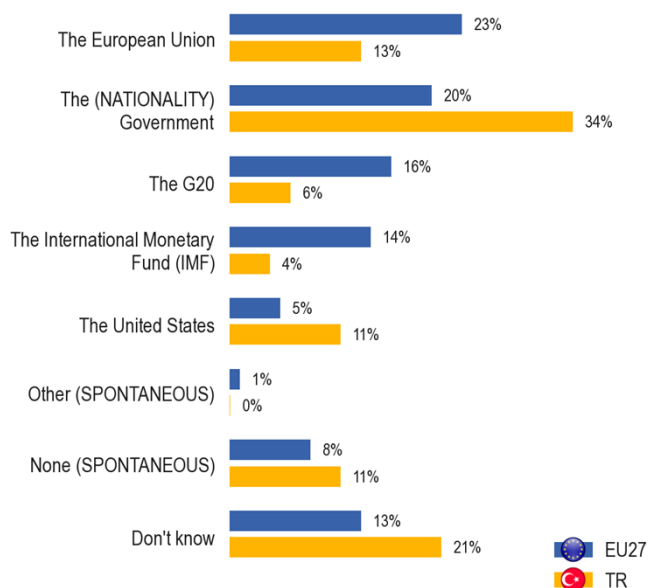
Education (End of)	EU27	TR
15-	20%	36%
16-19	22%	46%
20+	23%	38%
Still studying	32%	34%

## Difficulties paying bills

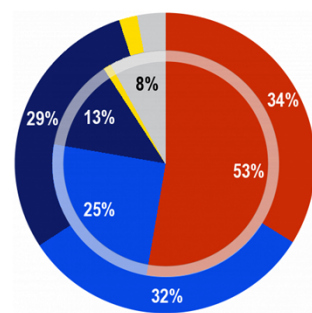
Difficulties paying bills	EU27	TR
Most of the time	17%	30%
From time to time	23%	38%
Almost never	24%	44%

Socio-demographic breakdown

QC3a. In your opinion, which of the following is best able to take effective actions against the effects of the financial and economic crisis?

EU27  
TR

QC2. Which of the following statements best reflects your household situation?



EU27 ● Outer pie TR ● Inner pie

- Your current situation does not allow you to make any plan for the future. You live day by day
- You know what you will be doing in the next six months
- You have a long-term perspective of what your household will be in the next 1 or 2 years
- Other
- Don't know

EU27		TR	
EB76 Aut.2011	EB75 Sp.2011	EB76 Aut.2011	EB75 Sp.2011
34%	+ 1	53%	+ 1
32%	- 1	25%	- 2
29%	- 1	13%	+ 1
2%	=	1%	+ 1
3%	+ 1	8%	- 1

Evolution Aut.2011/Sp.2011

THE KEY INDICATORS  
RESULTS FOR TURKEY



Standard EB 76

EU27



Number of interviews:  
26.594

Fieldwork:  
05/11-20/11/2011

TR



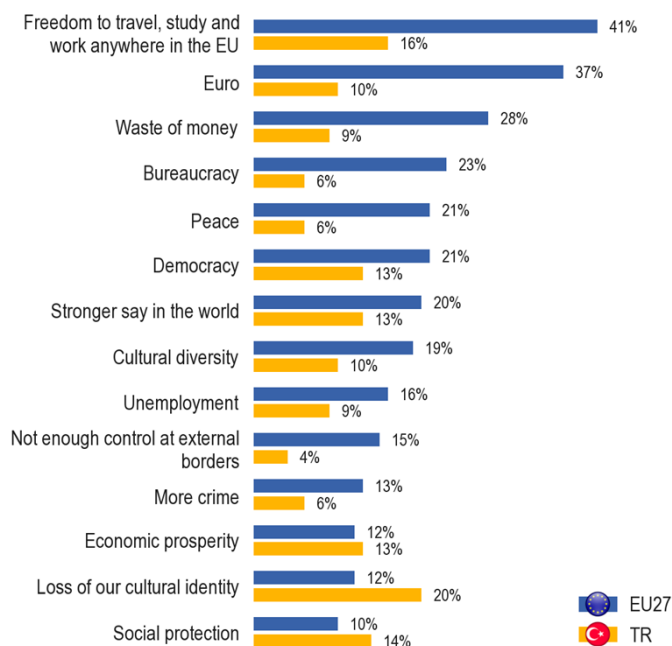
Number of interviews:  
1.001

Fieldwork:  
05/11-20/11/2011

Methodology: face-to-face

### 3. The EU and the citizens

QA12. What does the EU mean to you personally?

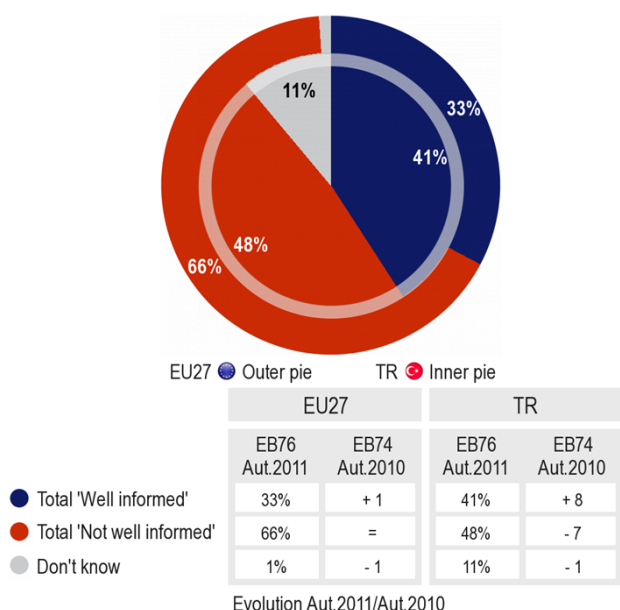


Evolution Autumn 2011 / Spring 2011  
QA12. What does the EU mean to you personally?

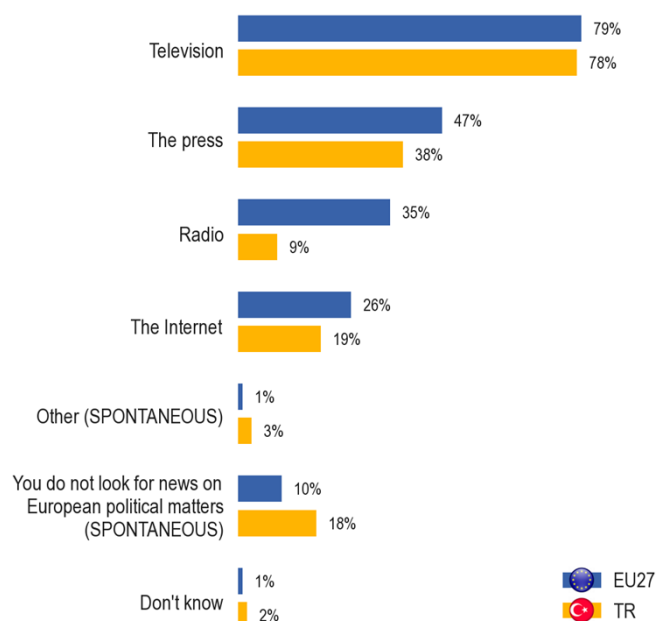
	EU27		TR	
	EB76	EB76 - EB75	EB76	EB76 - EB75
Freedom to travel, study and work anywhere in the EU	41%	- 4	16%	- 9
Euro	37%	- 1	10%	- 3
Waste of money	28%	+ 4	9%	+ 2
Bureaucracy	23%	+ 2	6%	- 1
Peace	21%	- 1	6%	- 5
Democracy	21%	+ 1	13%	- 7
Stronger say in the world	20%	- 1	13%	- 8
Cultural diversity	19%	- 1	10%	- 11
Unemployment	16%	+ 2	9%	- 3
Not enough control at external borders	15%	- 3	4%	=
More crime	13%	=	6%	+ 1
Loss of our cultural identity	12%	+ 1	20%	+ 3
Economic prosperity	12%	- 2	13%	- 18
Social protection	10%	+ 1	14%	- 4
Other (SPONTANEOUS)	1%	=	2%	+ 1
Don't know	4%	+ 1	22%	+ 4

### 4. Information on EU affairs

QD2. And overall, to what extent do you think that you are well informed or not about European matters?



QD5T. Where do you get most of your news on European political matters? Firstly? And then?



### THE KEY INDICATORS RESULTS FOR TURKEY

