



Standard EB 76

EU27



Number of interviews:
26.594

Fieldwork:
05/11-20/11/2011

LU



Number of interviews:
498

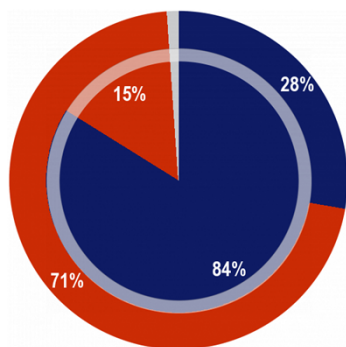
Fieldwork:
05/11-20/11/2011

Methodology: face-to-face

1. Life in the European Union

QA4.1. How would you judge the current situation in each of the following?

The situation of the (NATIONALITY) economy



EU27 ● Outer pie LU ● Inner pie

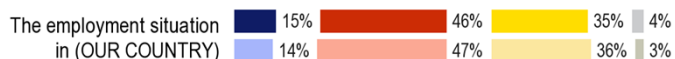
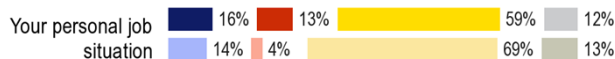
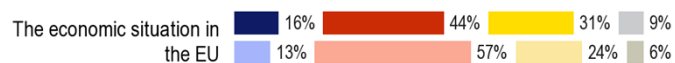
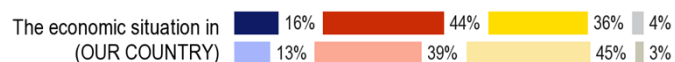
| | EU27 | | LU | |
|----------------|------------------|-----------------|------------------|-----------------|
| | EB76 Aut.2011 | EB75 Sp.2011 | EB76 Aut.2011 | EB75 Sp.2011 |
| ● Total 'Good' | 28% | - 2 | 84% | = |
| ● Total 'Bad' | 71% | + 3 | 15% | + 2 |
| ● Don't know | 1% | - 1 | 1% | - 2 |

Evolution Aut.2011/Sp.2011

QA4. How would you judge the current situation in each of the following?



QA5. What are your expectations for the next twelve months: will the next twelve months be better, worse or the same, when it comes to...?



Evolution Autumn 2011 / Spring 2011

QA5.2. What are your expectations for the next twelve months: will the next twelve months be better, worse or the same, when it comes to...?

The economic situation in (OUR COUNTRY)

| | EU27 | | LU | |
|------------|------|-------------|------|-------------|
| | EB76 | EB76 - EB75 | EB76 | EB76 - EB75 |
| Better | 16% | - 7 | 13% | - 14 |
| Same | 36% | - 8 | 45% | - 3 |
| Worse | 44% | + 16 | 39% | + 18 |
| Don't know | 4% | - 1 | 3% | - 1 |

THE KEY INDICATORS RESULTS FOR LUXEMBOURG





Standard EB 76

EU27



Number of interviews:
26.594

Fieldwork:
05/11-20/11/2011

LU



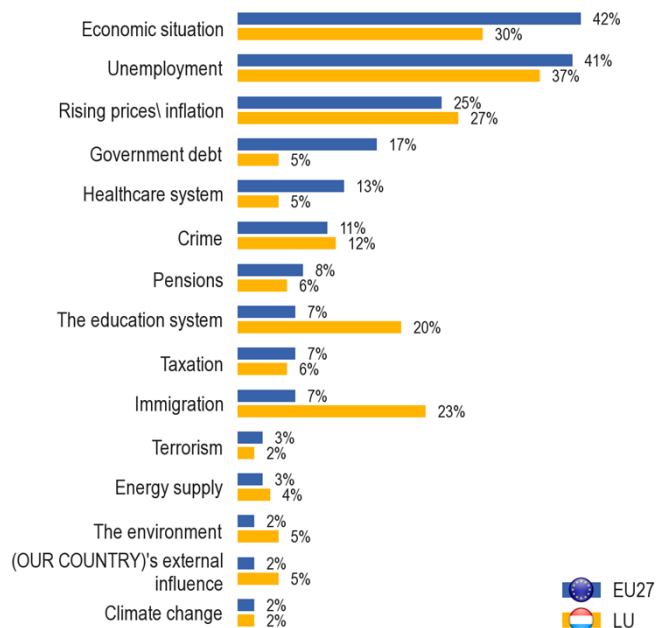
Number of interviews:
498

Fieldwork:
05/11-20/11/2011

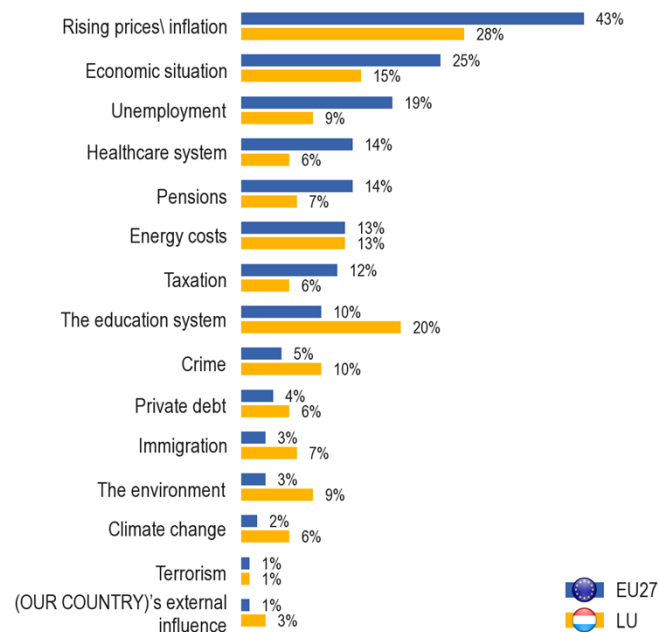
Methodology: face-to-face

1. Life in the European Union

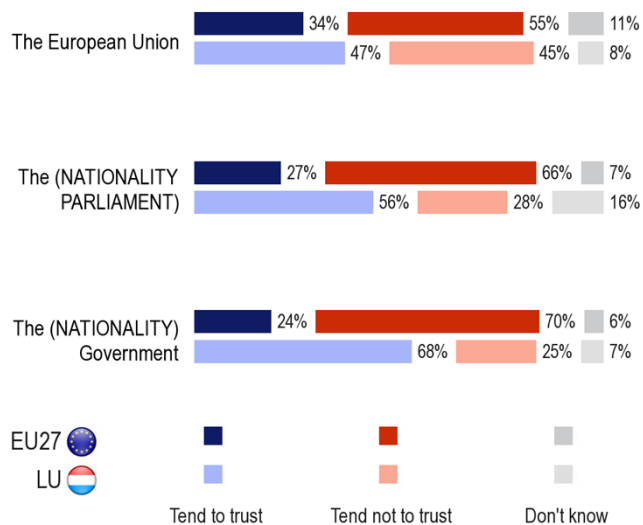
QA6a2. What do you think are the two most important issues facing (OUR COUNTRY) at the moment?



QA7a2. And personally, what are the two most important issues you are facing at the moment?



QA10. I would like to ask you a question about how much trust you have in certain institutions. For each of the following institutions, please tell me if you tend to trust it or tend not to trust it.



Evolution Autumn 2011 / Spring 2011

QA10.8. I would like to ask you a question about how much trust you have in certain institutions. For each of the following institutions, please tell me if you tend to trust it or tend not to trust it.

The European Union

| | EU27 | | LU | |
|-------------------|------|-------------|------|-------------|
| | EB76 | EB76 - EB75 | EB76 | EB76 - EB75 |
| Tend to trust | 34% | - 7 | 47% | - 5 |
| Tend not to trust | 55% | + 8 | 45% | + 6 |
| Don't know | 11% | - 1 | 8% | - 1 |

THE KEY INDICATORS RESULTS FOR LUXEMBOURG





Standard EB 76

EU27

Number of interviews:
26.594Fieldwork:
05/11-20/11/2011

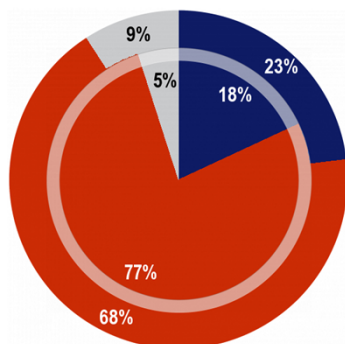
LU

Number of interviews:
498Fieldwork:
05/11-20/11/2011

Methodology: face-to-face

2. The Europeans and the crisis

QC1. Some analysts say that the impact of the economic crisis on the job market has already reached its peak and things will recover little by little. Others, on the contrary, say that the worst is still to come. Which of the two statements is closer to your opinion?



- The impact of the crisis on jobs has already reached its peak
- The worst is still to come
- Don't know

Evolution Aut.2011/Sp.2011

| EU27 | | LU | |
|------------------|-----------------|------------------|-----------------|
| EB76 Aut.2011 | EB75 Sp.2011 | EB76 Aut.2011 | EB75 Sp.2011 |
| 23% | - 20 | 18% | - 32 |
| 68% | + 21 | 77% | + 35 |
| 9% | - 1 | 5% | - 3 |

QC1. Some analysts say that the impact of the economic crisis on the job market has already reached its peak and things will recover little by little. Others, on the contrary, say that the worst is still to come. Which of the two statements is closer to your opinion?

The impact of the crisis on jobs has already reached its peak



| TOTAL | EU27 | LU |
|-------|------|-----|
| | 23% | 18% |



Education (End of)

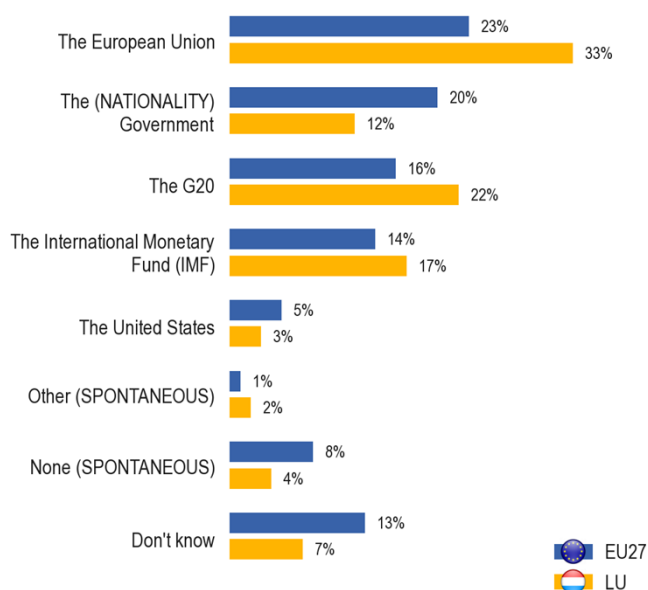
| Education (End of) | EU27 | LU |
|--------------------|------|-----|
| 15- | 20% | 15% |
| 16-19 | 22% | 20% |
| 20+ | 23% | 17% |
| Still studying | 32% | 21% |

Difficulties paying bills

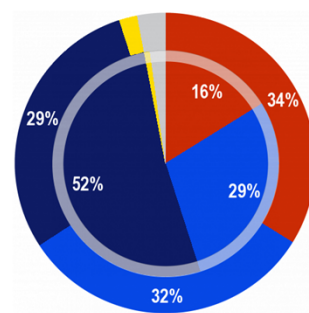
| Difficulties paying bills | EU27 | LU |
|---------------------------|------|-----|
| Most of the time | 17% | 0% |
| From time to time | 23% | 16% |
| Almost never | 24% | 19% |

Socio-demographic breakdown

QC3a. In your opinion, which of the following is best able to take effective actions against the effects of the financial and economic crisis?

THE KEY INDICATORS
RESULTS FOR LUXEMBOURG

QC2. Which of the following statements best reflects your household situation?



- Your current situation does not allow you to make any plan for the future. You live day by day
- You know what you will be doing in the next six months
- You have a long-term perspective of what your household will be in the next 1 or 2 years
- Other
- Don't know

Evolution Aut.2011/Sp.2011

| EU27 | | LU | |
|------------------|-----------------|------------------|-----------------|
| EB76 Aut.2011 | EB75 Sp.2011 | EB76 Aut.2011 | EB75 Sp.2011 |
| 34% | + 1 | 16% | - 5 |
| 32% | - 1 | 29% | + 1 |
| 29% | - 1 | 52% | + 6 |
| 2% | = | 1% | - 2 |
| 3% | + 1 | 2% | = |



Standard EB 76

EU27



Number of interviews:
26.594

Fieldwork:
05/11-20/11/2011

LU



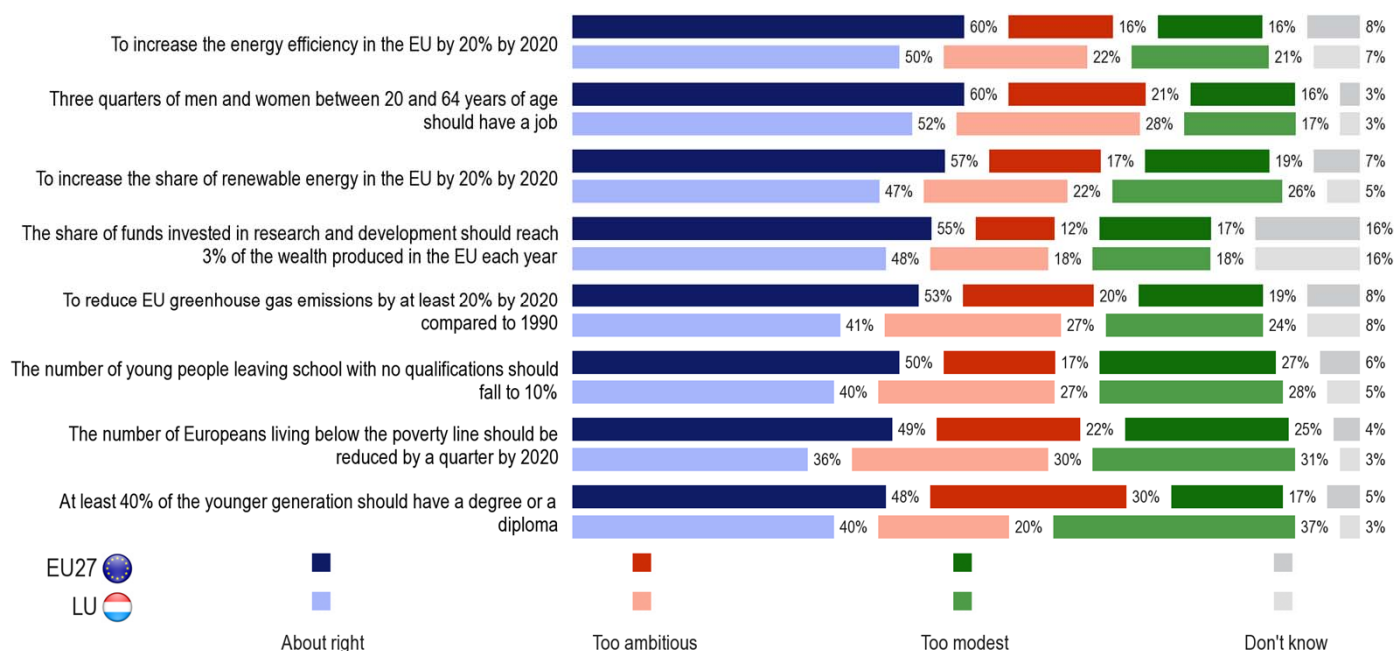
Number of interviews:
498

Fieldwork:
05/11-20/11/2011

Methodology: face-to-face

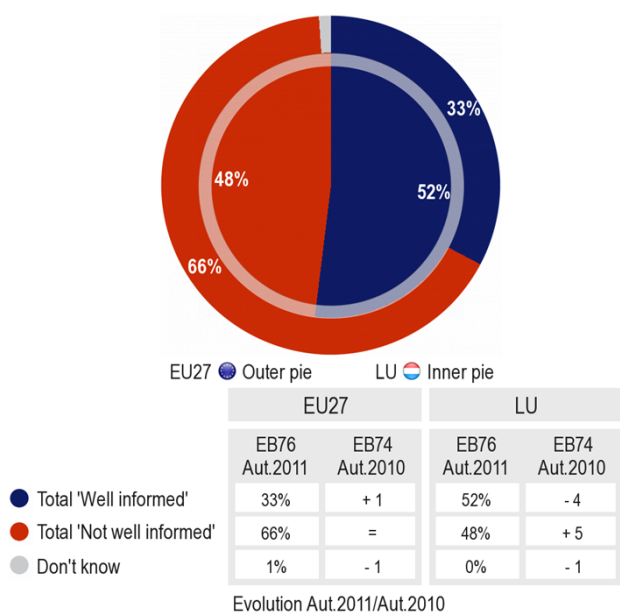
3. Europe 2020

QB2. Thinking about each of the following objectives to be reached by 2020 in the EU, would you say that it is too ambitious, about right or too modest?

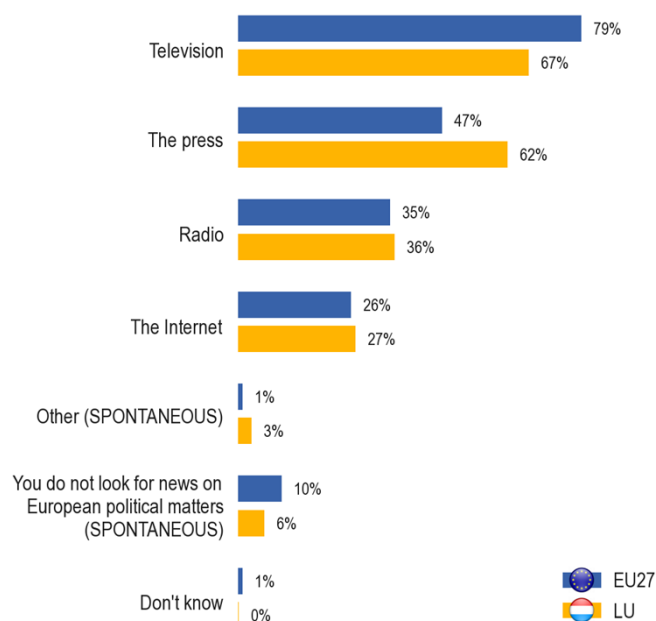


4. Information on EU affairs

QD2. And overall, to what extent do you think that you are well informed or not about European matters?



QD5T. Where do you get most of your news on European political matters? Firstly? And then?



THE KEY INDICATORS RESULTS FOR LUXEMBOURG

