



Standard EB 76

EU27

Number of interviews:
26.594Fieldwork:
05/11-20/11/2011

IT

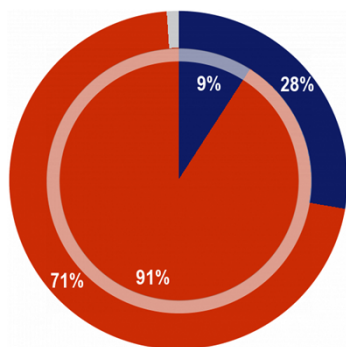
Number of interviews:
1.031Fieldwork:
07/11-20/11/2011

Methodology: face-to-face

1. Life in the European Union

QA4.1. How would you judge the current situation in each of the following?

The situation of the (NATIONALITY) economy



EU27 ● Outer pie IT ● Inner pie

	EU27		IT	
	EB76 Aut.2011	EB75 Sp.2011	EB76 Aut.2011	EB75 Sp.2011
Total 'Good'	28%	- 2	9%	- 11
Total 'Bad'	71%	+ 3	91%	+ 12
Don't know	1%	- 1	0%	- 1

Evolution Aut.2011/Sp.2011

QA4. How would you judge the current situation in each of the following?

The financial situation of your household

	EU27	IT	Don't know
Total 'Good'	61%	36%	3%
Total 'Bad'	51%	46%	3%

Your personal job situation

	EU27	IT	Don't know
Total 'Good'	51%	30%	19%
Total 'Bad'	46%	44%	10%

EU27 ● IT ●

Total 'Good' Total 'Bad' Don't know

QA5. What are your expectations for the next twelve months: will the next twelve months be better, worse or the same, when it comes to...?

The economic situation in (OUR COUNTRY)

	EU27	IT	Don't know
Better	16%	44%	36%
Worse	21%	43%	30%
Same	4%	6%	4%

The economic situation in the EU

	EU27	IT	Don't know
Better	16%	44%	31%
Worse	21%	33%	34%
Same	9%	12%	9%

Your personal job situation

	EU27	IT	Don't know
Better	16%	13%	59%
Worse	17%	19%	56%
Same	12%	8%	12%

The employment situation in (OUR COUNTRY)

	EU27	IT	Don't know
Better	15%	46%	35%
Worse	21%	46%	29%
Same	4%	4%	4%

EU27 ● IT ●

Better Worse Same Don't know

Evolution Autumn 2011 / Spring 2011

QA5.2. What are your expectations for the next twelve months: will the next twelve months be better, worse or the same, when it comes to...?

The economic situation in (OUR COUNTRY)

	EU27		IT	
	EB76	EB76 - EB75	EB76	EB76 - EB75
Better	16%	- 7	21%	- 1
Same	36%	- 8	30%	- 11
Worse	44%	+ 16	43%	+ 11
Don't know	4%	- 1	6%	+ 1

THE KEY INDICATORS
RESULTS FOR ITALY



Standard EB 76

EU27



Number of interviews:
26.594

Fieldwork:
05/11-20/11/2011

IT



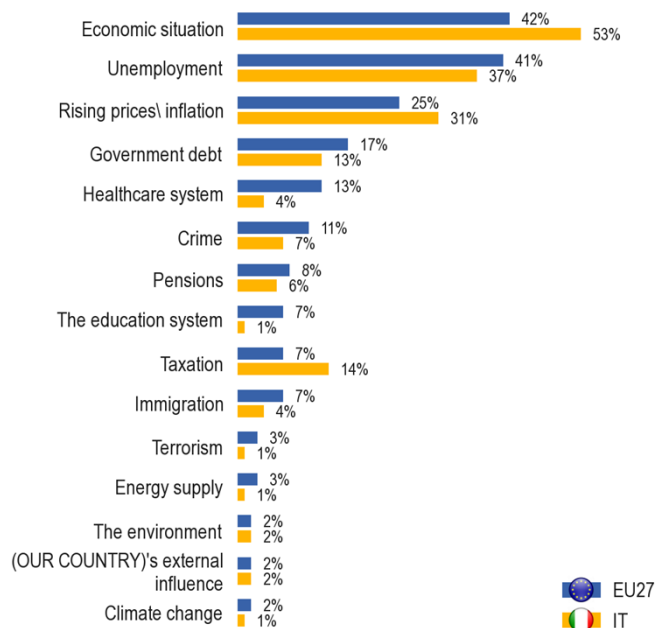
Number of interviews:
1.031

Fieldwork:
07/11-20/11/2011

Methodology: face-to-face

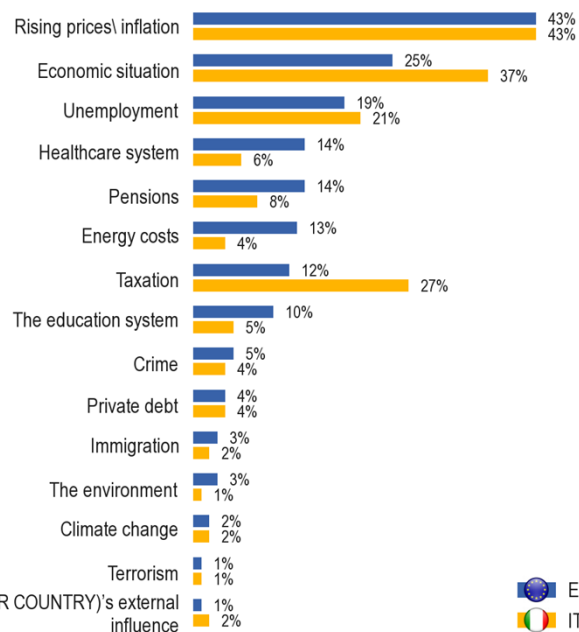
1. Life in the European Union

QA6a2. What do you think are the two most important issues facing (OUR COUNTRY) at the moment?



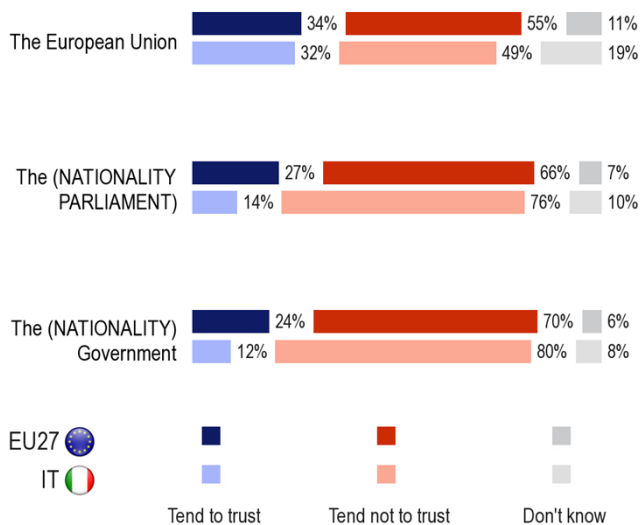
EU27
IT

QA7a2. And personally, what are the two most important issues you are facing at the moment?



EU27
IT

QA10. I would like to ask you a question about how much trust you have in certain institutions. For each of the following institutions, please tell me if you tend to trust it or tend not to trust it.



Evolution Autumn 2011 / Spring 2011

QA10.8. I would like to ask you a question about how much trust you have in certain institutions. For each of the following institutions, please tell me if you tend to trust it or tend not to trust it.

The European Union

	EU27		IT	
	EB76	EB76 - EB75	EB76	EB76 - EB75
Tend to trust	34%	- 7	32%	- 10
Tend not to trust	55%	+ 8	49%	+ 9
Don't know	11%	- 1	19%	+ 1

THE KEY INDICATORS RESULTS FOR ITALY





Standard EB 76

EU27



Number of interviews:
26.594

Fieldwork:
05/11-20/11/2011

IT



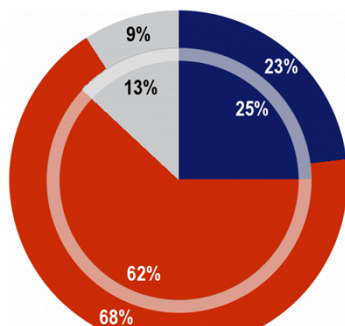
Number of interviews:
1.031

Fieldwork:
07/11-20/11/2011

Methodology: face-to-face

2. The Europeans and the crisis

QC1. Some analysts say that the impact of the economic crisis on the job market has already reached its peak and things will recover little by little. Others, on the contrary, say that the worst is still to come. Which of the two statements is closer to your opinion?



EU27 Outer pie IT Inner pie

- The impact of the crisis on jobs has already reached its peak
- The worst is still to come
- Don't know

EU27		IT	
EB76	EB75	EB76	EB75
Aut.2011	Sp.2011	Aut.2011	Sp.2011
23%	- 20	25%	- 18
68%	+ 21	62%	+ 20
9%	- 1	13%	- 2

Evolution Aut.2011/Sp.2011

QC1. Some analysts say that the impact of the economic crisis on the job market has already reached its peak and things will recover little by little. Others, on the contrary, say that the worst is still to come. Which of the two statements is closer to your opinion?

The impact of the crisis on jobs has already reached its peak



TOTAL	EU27	IT
	23%	25%



Education (End of)

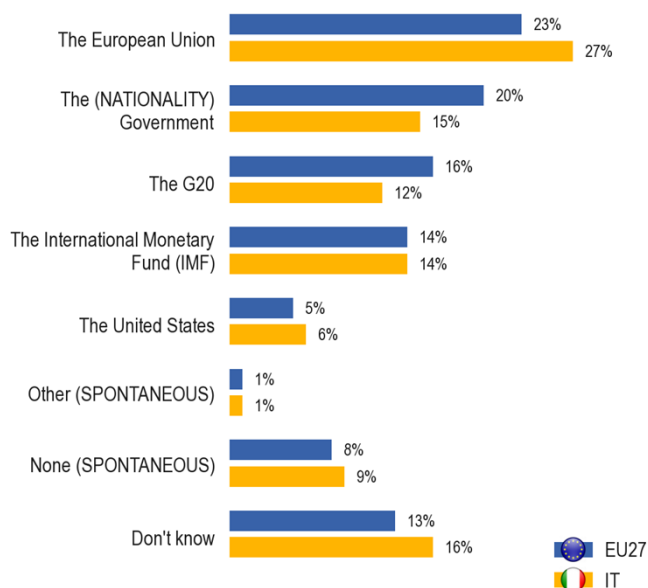
Education (End of)	EU27	IT
15-	20%	21%
16-19	22%	28%
20+	23%	28%
Still studying	32%	24%

Difficulties paying bills

Difficulties paying bills	EU27	IT
Most of the time	17%	14%
From time to time	23%	27%
Almost never	24%	27%

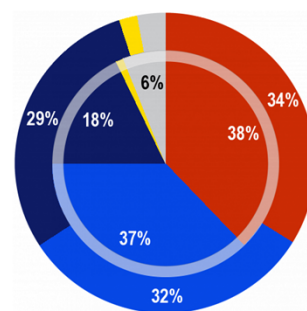
Socio-demographic breakdown

QC3a. In your opinion, which of the following is best able to take effective actions against the effects of the financial and economic crisis?



EU27 IT

QC2. Which of the following statements best reflects your household situation?



EU27 Outer pie IT Inner pie

- Your current situation does not allow you to make any plan for the future. You live day by day
- You know what you will be doing in the next six months
- You have a long-term perspective of what your household will be in the next 1 or 2 years
- Other
- Don't know

EU27		IT	
EB76	EB75	EB76	EB75
Aut.2011	Sp.2011	Aut.2011	Sp.2011
34%	+ 1	38%	+ 4
32%	- 1	37%	=
29%	- 1	18%	- 6
2%	=	1%	=
3%	+ 1	6%	+ 2

Evolution Aut.2011/Sp.2011

THE KEY INDICATORS RESULTS FOR ITALY





Standard EB 76

EU27



Number of interviews:
26.594

Fieldwork:
05/11-20/11/2011

IT



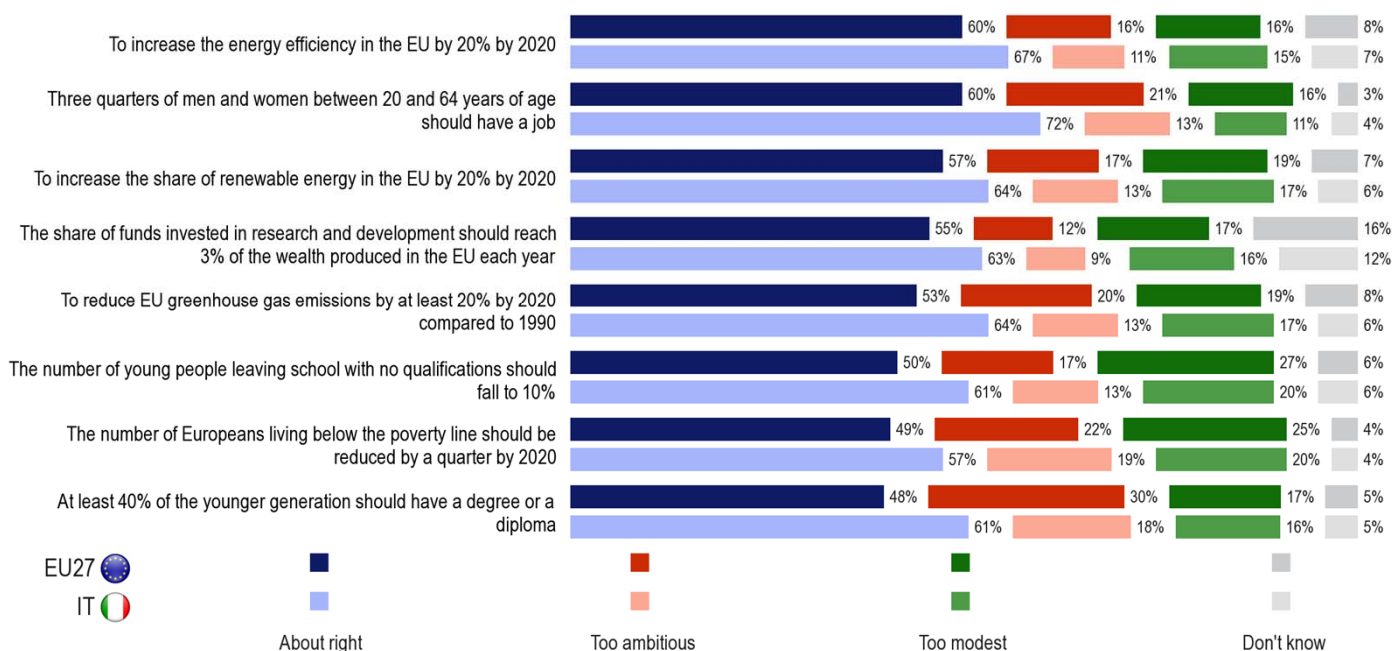
Number of interviews:
1.031

Fieldwork:
07/11-20/11/2011

Methodology: face-to-face

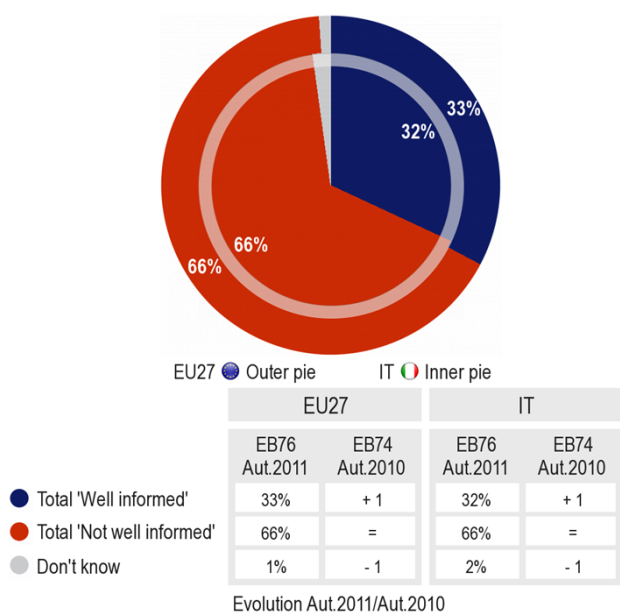
3. Europe 2020

QB2. Thinking about each of the following objectives to be reached by 2020 in the EU, would you say that it is too ambitious, about right or too modest?

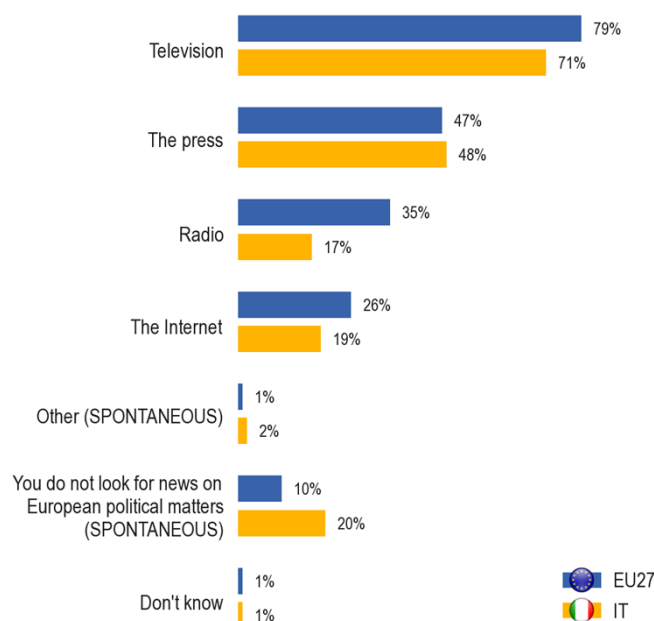


4. Information on EU affairs

QD2. And overall, to what extent do you think that you are well informed or not about European matters?



QD5T. Where do you get most of your news on European political matters? Firstly? And then?



THE KEY INDICATORS RESULTS FOR ITALY

