



Standard EB 76

EU27



Number of interviews:
26.594

Fieldwork:
05/11-20/11/2011

HR



Number of interviews:
1.000

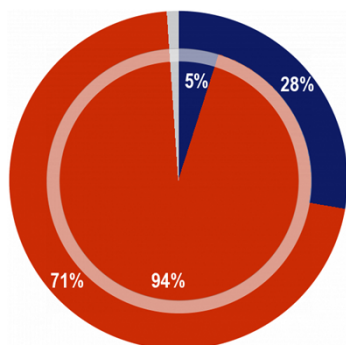
Fieldwork:
05/11-20/11/2011

Methodology: face-to-face

1. Life in the European Union

QA4.1. How would you judge the current situation in each of the following?

The situation of the (NATIONALITY) economy

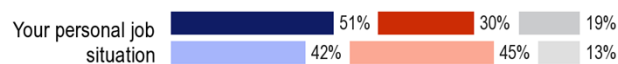


EU27 ● Outer pie HR ● Inner pie

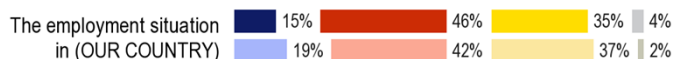
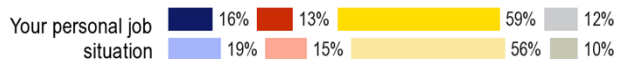
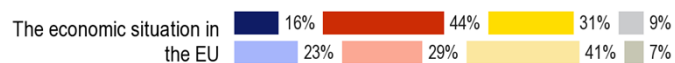
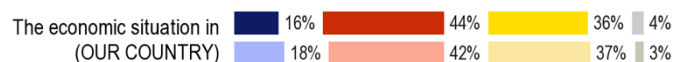
	EU27		HR	
	EB76 Aut.2011	EB75 Sp.2011	EB76 Aut.2011	EB75 Sp.2011
Total 'Good'	28%	- 2	5%	+ 1
Total 'Bad'	71%	+ 3	94%	- 2
Don't know	1%	- 1	1%	+ 1

Evolution Aut.2011/Sp.2011

QA4. How would you judge the current situation in each of the following?



QA5. What are your expectations for the next twelve months: will the next twelve months be better, worse or the same, when it comes to...?



Evolution Autumn 2011 / Spring 2011

QA5.2. What are your expectations for the next twelve months: will the next twelve months be better, worse or the same, when it comes to...?

The economic situation in (OUR COUNTRY)

	EU27		HR	
	EB76	EB76 - EB75	EB76	EB76 - EB75
Better	16%	- 7	18%	=
Same	36%	- 8	37%	+ 1
Worse	44%	+ 16	42%	- 2
Don't know	4%	- 1	3%	+ 1

THE KEY INDICATORS RESULTS FOR CROATIA





Standard EB 76

EU27



Number of interviews:
26.594

Fieldwork:
05/11-20/11/2011

HR



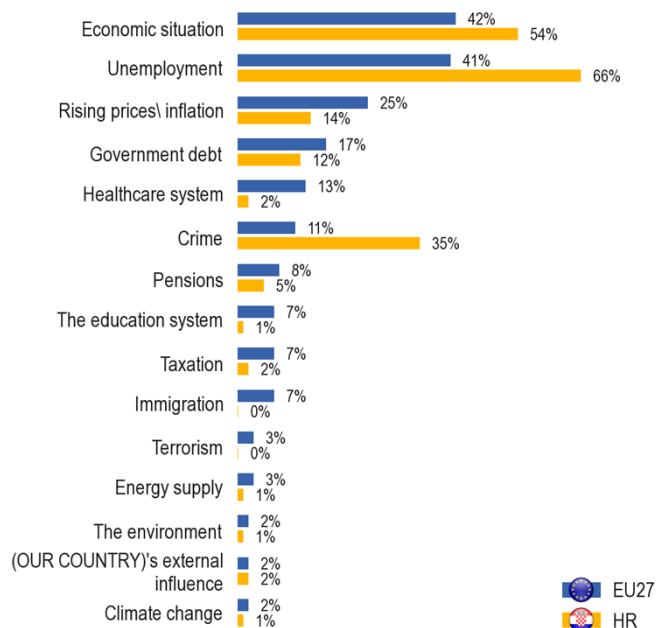
Number of interviews:
1.000

Fieldwork:
05/11-20/11/2011

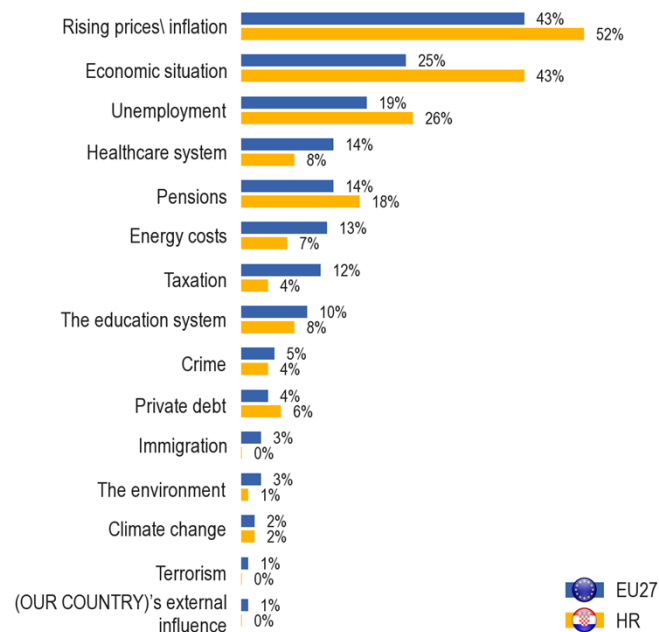
Methodology: face-to-face

1. Life in the European Union

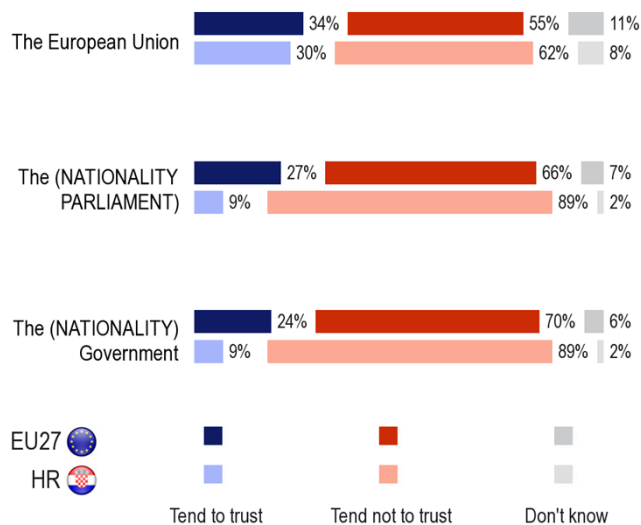
QA6a2. What do you think are the two most important issues facing (OUR COUNTRY) at the moment?



QA7a2. And personally, what are the two most important issues you are facing at the moment?



QA10. I would like to ask you a question about how much trust you have in certain institutions. For each of the following institutions, please tell me if you tend to trust it or tend not to trust it.



Evolution Autumn 2011 / Spring 2011

QA10.8. I would like to ask you a question about how much trust you have in certain institutions. For each of the following institutions, please tell me if you tend to trust it or tend not to trust it.

The European Union

	EU27		HR	
	EB76	EB76 - EB75	EB76	EB76 - EB75
Tend to trust	34%	- 7	30%	- 7
Tend not to trust	55%	+ 8	62%	+ 8
Don't know	11%	- 1	8%	- 1

THE KEY INDICATORS RESULTS FOR CROATIA





Standard EB 76

EU27

Number of interviews:
26.594Fieldwork:
05/11-20/11/2011

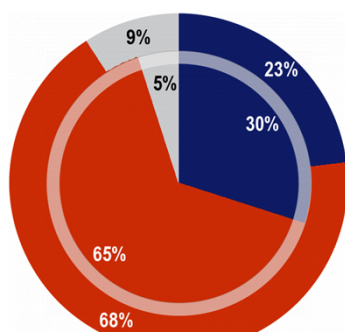
HR

Number of interviews:
1.000Fieldwork:
05/11-20/11/2011

Methodology: face-to-face

2. The Europeans and the crisis

QC1. Some analysts say that the impact of the economic crisis on the job market has already reached its peak and things will recover little by little. Others, on the contrary, say that the worst is still to come. Which of the two statements is closer to your opinion?



EU27 ● Outer pie HR ● Inner pie

- The impact of the crisis on jobs has already reached its peak
- The worst is still to come
- Don't know

EU27		HR	
EB76 Aut.2011	EB75 Sp.2011	EB76 Aut.2011	EB75 Sp.2011
23%	- 20	30%	- 13
68%	+ 21	65%	+ 13
9%	- 1	5%	=

Evolution Aut.2011/Sp.2011

QC1. Some analysts say that the impact of the economic crisis on the job market has already reached its peak and things will recover little by little. Others, on the contrary, say that the worst is still to come. Which of the two statements is closer to your opinion?

The impact of the crisis on jobs has already reached its peak



TOTAL	EU27	HR
	23%	30%



Education (End of)

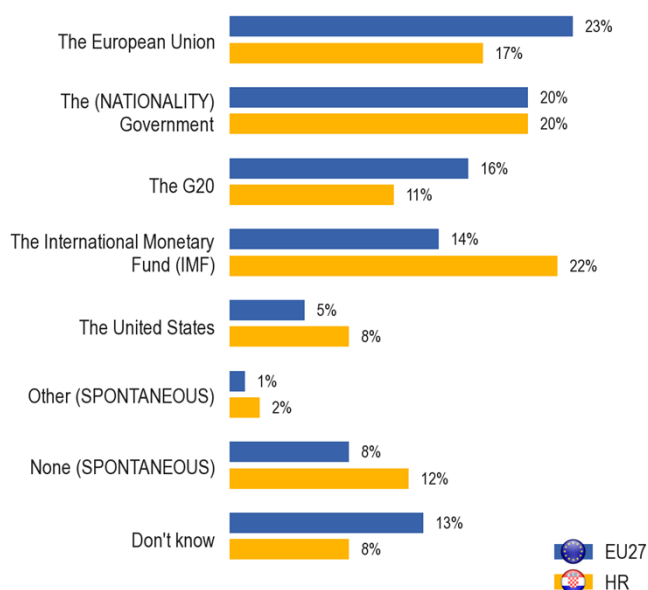
Education (End of)	EU27	HR
15-	20%	26%
16-19	22%	30%
20+	23%	33%
Still studying	32%	40%

Difficulties paying bills

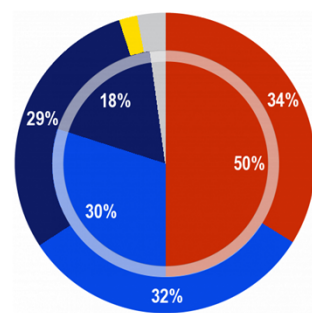
Difficulties paying bills	EU27	HR
Most of the time	17%	20%
From time to time	23%	33%
Almost never	24%	32%

Socio-demographic breakdown

QC3a. In your opinion, which of the following is best able to take effective actions against the effects of the financial and economic crisis?

EU27
HR

QC2. Which of the following statements best reflects your household situation?



EU27 ● Outer pie HR ● Inner pie

- Your current situation does not allow you to make any plan for the future. You live day by day
- You know what you will be doing in the next six months
- You have a long-term perspective of what your household will be in the next 1 or 2 years
- Other
- Don't know

EU27		HR	
EB76 Aut.2011	EB75 Sp.2011	EB76 Aut.2011	EB75 Sp.2011
34%	+ 1	50%	+ 4
32%	- 1	30%	+ 2
29%	- 1	18%	- 5
2%	=	0%	=
3%	+ 1	2%	- 1

Evolution Aut.2011/Sp.2011

THE KEY INDICATORS
RESULTS FOR CROATIA



Standard EB 76

EU27



Number of interviews:
26.594

Fieldwork:
05/11-20/11/2011

HR



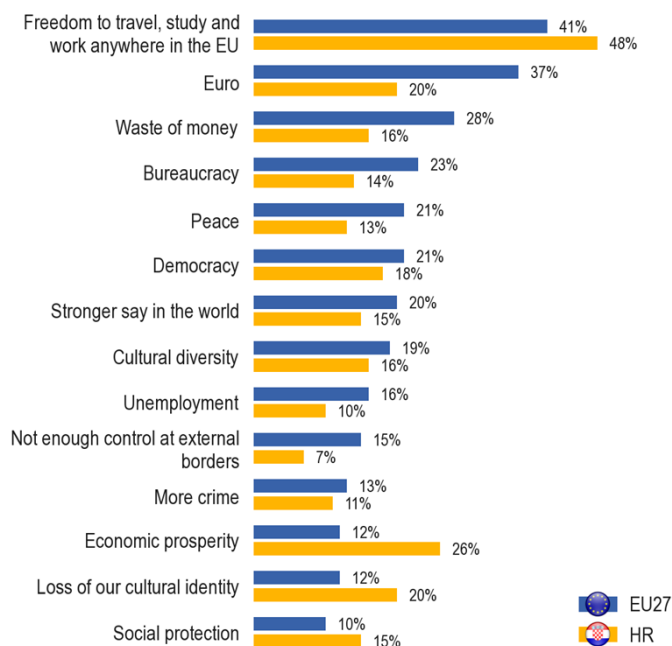
Number of interviews:
1.000

Fieldwork:
05/11-20/11/2011

Methodology: face-to-face

3. The EU and the citizens

QA12. What does the EU mean to you personally?

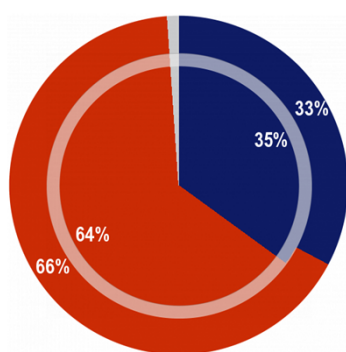


Evolution Autumn 2011 / Spring 2011
QA12. What does the EU mean to you personally?

	EU27		HR	
	EB76	EB76 - EB75	EB76	EB76 - EB75
Freedom to travel, study and work anywhere in the EU	41%	- 4	48%	+ 5
Euro	37%	- 1	20%	- 1
Waste of money	28%	+ 4	16%	=
Bureaucracy	23%	+ 2	14%	- 3
Peace	21%	- 1	13%	- 4
Democracy	21%	+ 1	18%	=
Stronger say in the world	20%	- 1	15%	+ 2
Cultural diversity	19%	- 1	16%	+ 3
Unemployment	16%	+ 2	10%	=
Not enough control at external borders	15%	- 3	7%	- 3
More crime	13%	=	11%	- 3
Loss of our cultural identity	12%	+ 1	20%	- 5
Economic prosperity	12%	- 2	26%	=
Social protection	10%	+ 1	15%	+ 3
Other (SPONTANEOUS)	1%	=	4%	- 2
Don't know	4%	+ 1	5%	+ 1

4. Information on EU affairs

QD2. And overall, to what extent do you think that you are well informed or not about European matters?



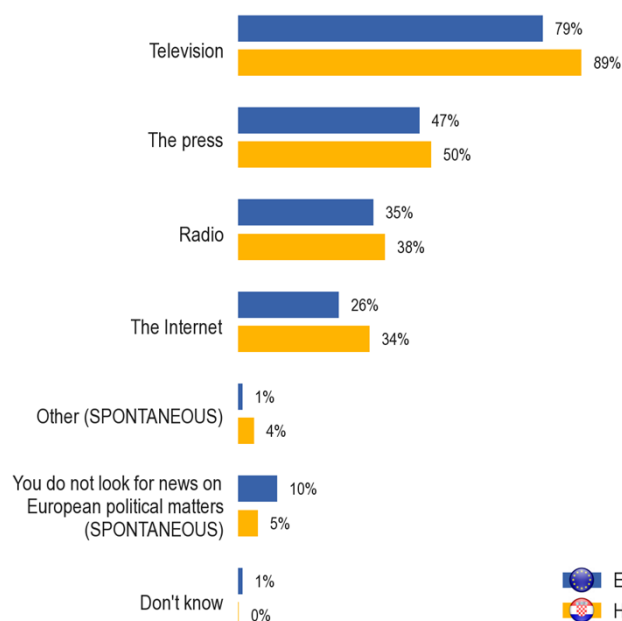
EU27 Outer pie HR Inner pie

● Total 'Well informed'
● Total 'Not well informed'
● Don't know

EU27		HR	
EB76 Aut.2011	EB74 Aut.2010	EB76 Aut.2011	EB74 Aut.2010
33%	+ 1	35%	- 3
66%	=	64%	+ 4
1%	- 1	1%	- 1

Evolution Aut.2011/Aut.2010

QD5T. Where do you get most of your news on European political matters? Firstly? And then?



THE KEY INDICATORS RESULTS FOR CROATIA

