

EU27  Number of interviews:
26.713

HR  Number of interviews:
1.000

Fieldwork:
06/05-26/05/2011

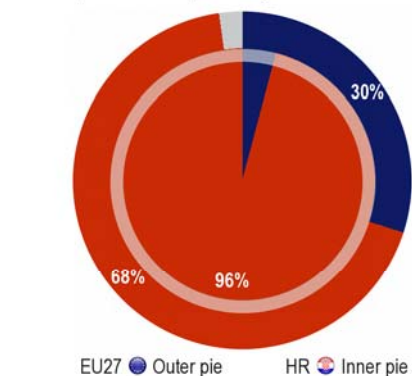
Fieldwork:
07/05-25/05/2011

Methodology: face-to-face

1. Life in the European Union

QA4a.1. How would you judge the current situation in each of the following?

The situation of the (NATIONALITY) economy



	EU27		HR	
	EB75 Sp.2011	EB74 Aut.2010	EB75 Sp.2011	EB74 Aut.2010
● Total 'Good'	30%	+ 2	4%	=
● Total 'Bad'	68%	- 2	96%	+ 1
● Don't know	2%	=	0%	- 1

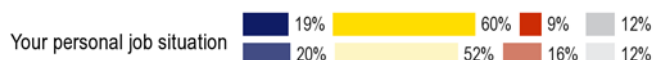
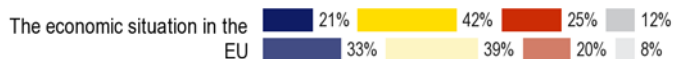
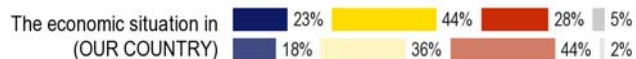
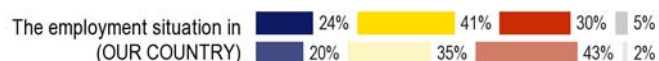
Evolution Sp.2011/Aut.2010

QA4a. How would you judge the current situation in each of the following?



Total 'Good' Total 'Bad' Don't know

QA6a. What are your expectations for the next twelve months: will the next twelve months be better, worse or the same, when it comes to...?



Better Same Worse Don't know

Evolution Spring 2011 / Autumn 2010

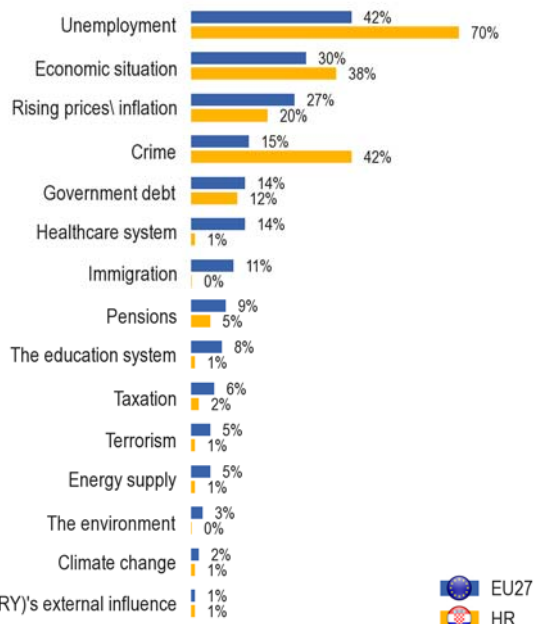
QA6a.2. What are your expectations for the next twelve months: will the next twelve months be better, worse or the same, when it comes to...?

The economic situation in (OUR COUNTRY)

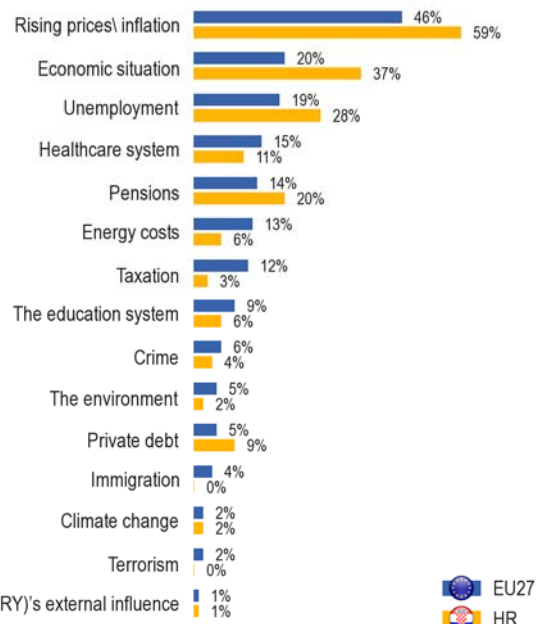
	EU27		HR	
	EB75	EB75 - EB74	EB75	EB75 - EB74
Better	23%	- 1	18%	+ 5
Same	44%	+ 3	36%	+ 9
Worse	28%	- 3	44%	- 13
Don't know	5%	+ 1	2%	- 1

1. Life in the European Union

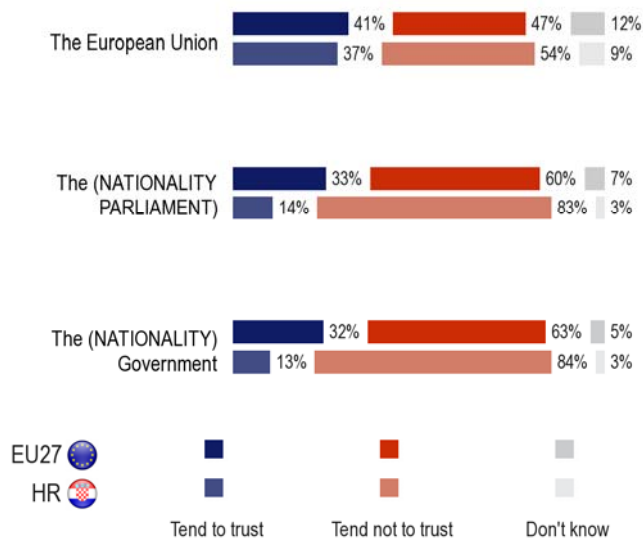
QA7a2. What do you think are the two most important issues facing (OUR COUNTRY) at the moment?



QA8a2. And personally, what are the two most important issues you are facing at the moment?



QA13. I would like to ask you a question about how much trust you have in certain institutions. For each of the following institutions, please tell me if you tend to trust it or tend not to trust it.



Evolution Spring 2011 / Autumn 2010

QA13.3. I would like to ask you a question about how much trust you have in certain institutions. For each of the following institutions, please tell me if you tend to trust it or tend not to trust it.

The European Union

	EU27		HR	
	EB75	EB75 - EB74	EB75	EB75 - EB74
Tend to trust	41%	- 2	37%	=
Tend not to trust	47%	+ 2	54%	+ 1
Don't know	12%	=	9%	- 1

EU27  Number of interviews:
26.713

HR  Number of interviews:
1.000

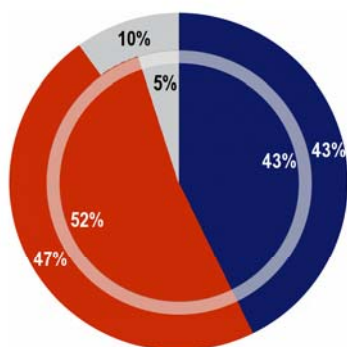
Fieldwork:
06/05-26/05/2011

Fieldwork:
07/05-25/05/2011

Methodology: face-to-face

2. The Europeans and the crisis

QC1. Some analysts say that the impact of the economic crisis on the job market has already reached its peak and things will recover little by little. Others, on the contrary, say that the worst is still to come. Which of the two statements is closer to your opinion?



■ The impact of the crisis on jobs has already reached its peak

■ The worst is still to come

■ Don't know

EU27  Outer pie

HR  Inner pie

QC1. Some analysts say that the impact of the economic crisis on the job market has already reached its peak and things will recover little by little. Others, on the contrary, say that the worst is still to come. Which of the two statements is closer to your opinion?

The impact of the crisis on jobs has already reached its peak

 EU27

 HR

TOTAL

43%

43%



Education (End of)

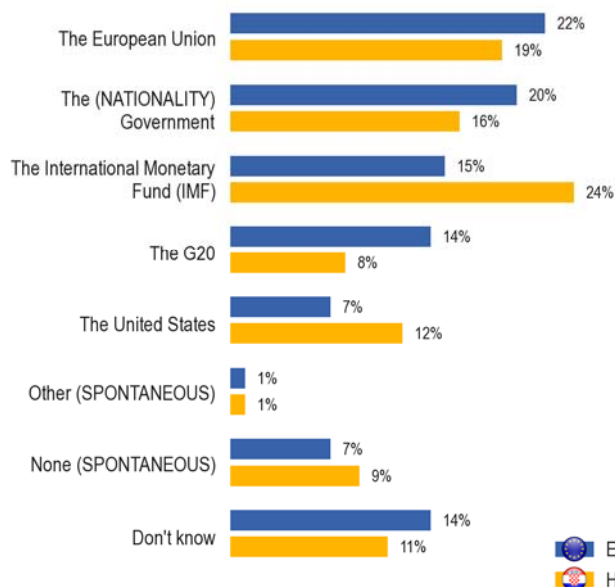
Education (End of)	EU27 (%)	HR (%)
15-	33%	29%
16-19	42%	42%
20+	48%	52%
Still studying	50%	51%

Difficulties paying bills

Difficulties paying bills	EU27 (%)	HR (%)
Most of the time	27%	33%
From time to time	38%	43%
Almost never	48%	47%

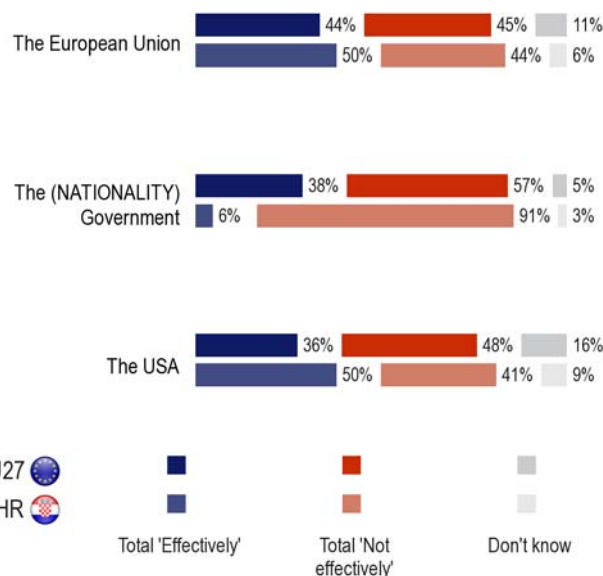
Socio-demographic breakdown

QC3a. In your opinion, which of the following is best able to take effective actions against the effects of the financial and economic crisis?



 EU27
 HR

QC11. Since the beginning of the economic crisis, would you say that each of the following actors has acted effectively or not to combat the crisis up till now?



EU27 
HR 

Total 'Effectively'

Total 'Not effectively'

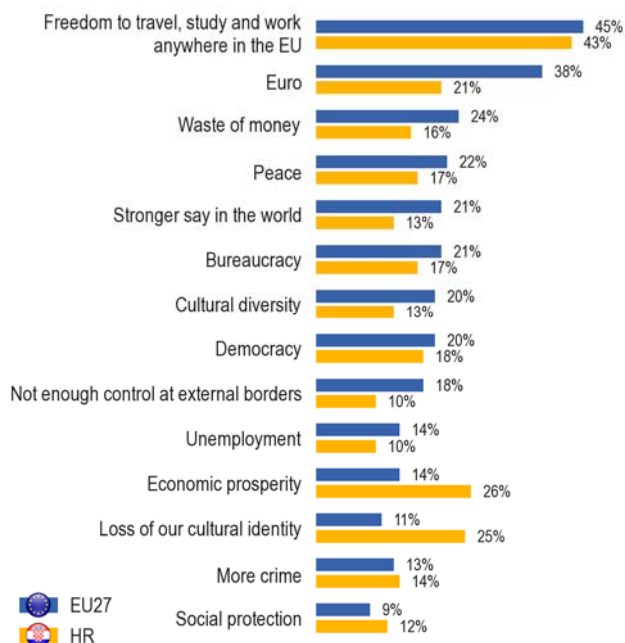
Don't know

THE KEY INDICATORS RESULTS FOR CROATIA



3. The EU and the citizens

QA15. What does the EU mean to you personally?

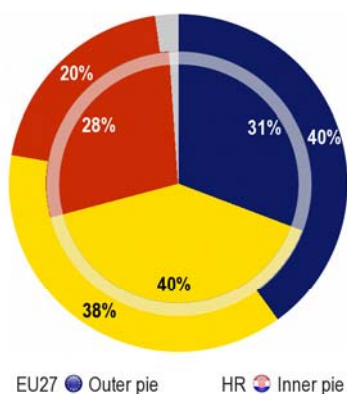


Evolution Spring 2011 / Autumn 2010

QA15. What does the EU mean to you personally?

	EU27		HR	
	EB75	EB735 - EB74	EB75	EB735 - EB74
Freedom to travel, study and work anywhere in the EU	45%	=	43%	=
Euro	38%	- 2	21%	- 2
Waste of money	24%	- 1	16%	+ 5
Peace	22%	- 2	17%	- 3
Bureaucracy	21%	=	17%	+ 6
Stronger say in the world	21%	- 2	13%	- 3
Cultural diversity	20%	- 3	13%	=
Democracy	20%	- 3	18%	- 1
Not enough control at external borders	18%	+ 1	10%	+ 4
Economic prosperity	14%	+ 1	26%	=
Unemployment	14%	=	10%	+ 2
More crime	13%	- 1	14%	+ 3
Loss of our cultural identity	11%	- 2	25%	+ 6
Social protection	9%	- 1	12%	+ 1

QA14. In general, does the EU conjure up for you a very positive, fairly positive, neutral, fairly negative or very negative image?



EU27 ● Outer pie HR ● Inner pie

	EU27		HR	
	EB75 Sp.2011	EB74 Aut.2010	EB75 Sp.2011	EB74 Aut.2010
Total 'Positive'	40%	+ 2	31%	+ 3
Neutral	38%	- 2	40%	- 5
Total 'Negative'	20%	=	28%	+ 3
Don't know	2%	=	1%	- 1

Evolution Sp.2011/Aut.2010

QA14. In general, does the EU conjure up for you a very positive, fairly positive, neutral, fairly negative or very negative image?

Total 'Positive'

EU27

HR

TOTAL	40%	31%
Age		
15-24	47%	40%
25-39	41%	24%
40-54	39%	29%
55 +	36%	33%



Education (End of)

15-	31%	18%
16-19	36%	30%
20+	47%	40%
Still studying	53%	42%

Socio-demographic breakdown