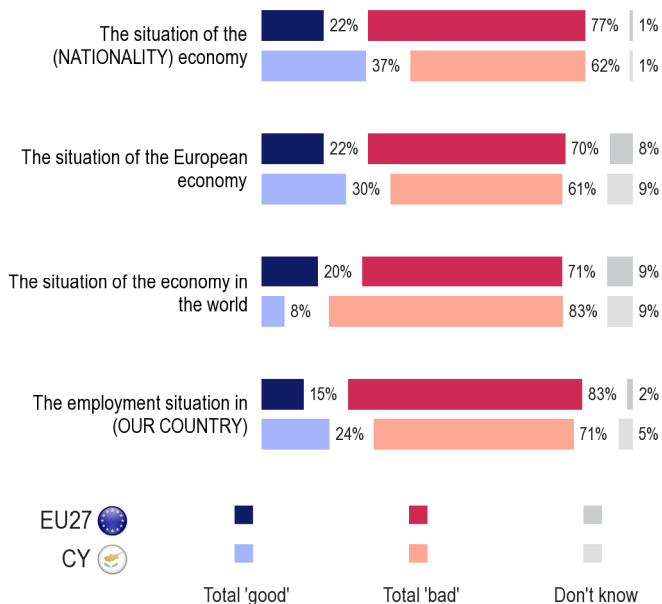
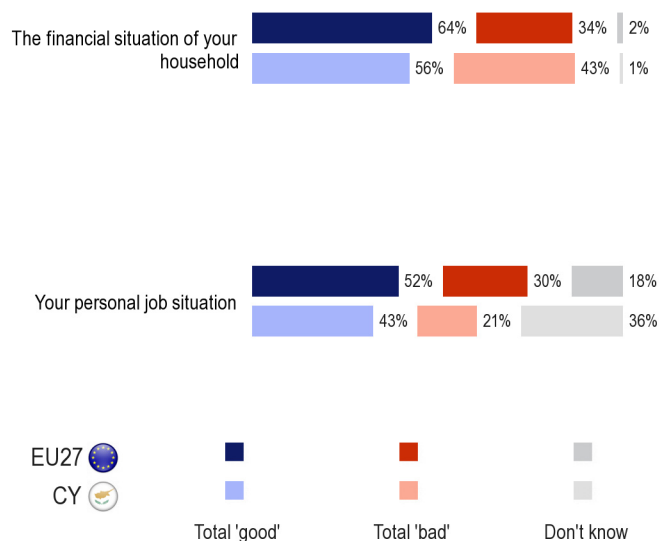


1. Life in the European Union

QA4. How would you judge the current situation in each of the following?



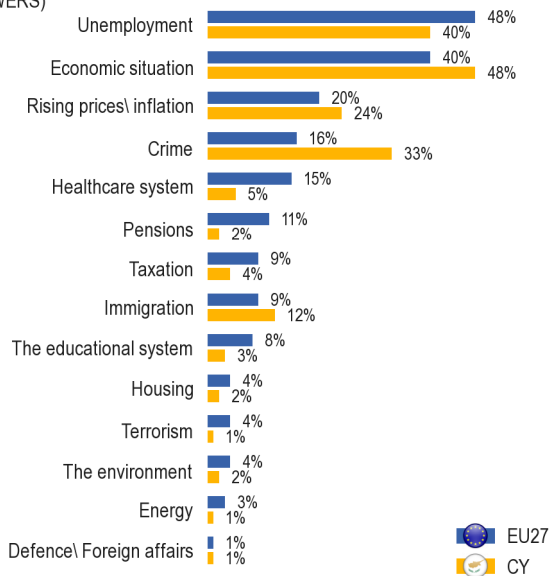
QA4. How would you judge the current situation in each of the following?



Main concerns facing country

QA7. What do you think are the two most important issues facing (OUR COUNTRY) at the moment?

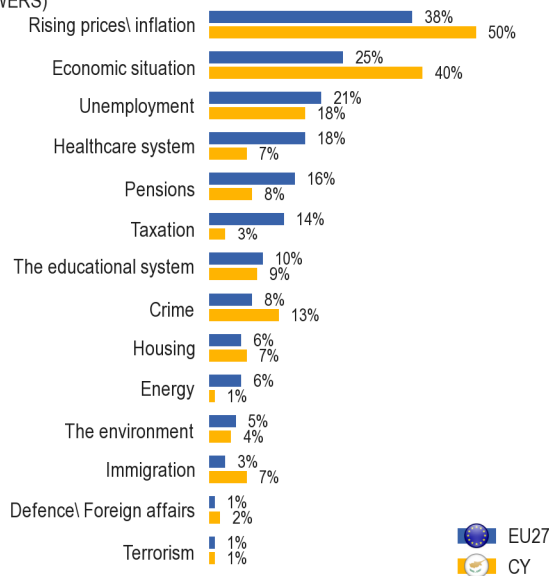
(MAX. 2 ANSWERS)



Main personal concerns

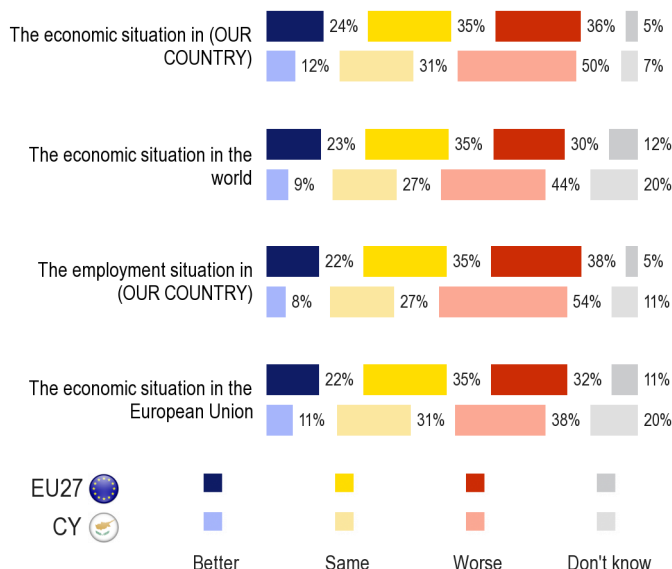
QA8. And personally, what are the two most important issues you are facing at the moment?

(MAX. 2 ANSWERS)



1. Life in the European Union

QA6. What are your expectations for the next twelve months: will the next twelve months be better, worse or the same, when it comes to...?



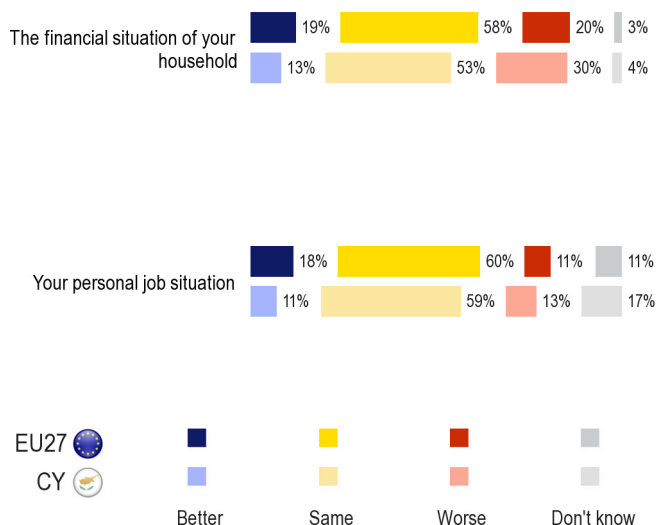
Evolution Spring 2010 / Autumn 2009

QA6.2. What are your expectations for the next twelve months: will the next twelve months be better, worse or the same, when it comes to...?

The economic situation in (OUR COUNTRY)

| | EU27 | | CY | |
|------------|------|-----------|------|-----------|
| | EB73 | EB73-EB72 | EB73 | EB73-EB72 |
| Better | 24% | - 4 | 12% | + 1 |
| Same | 35% | - 2 | 31% | - 1 |
| Worse | 36% | + 5 | 50% | - 3 |
| Don't know | 5% | + 1 | 7% | + 3 |

QA6. What are your expectations for the next twelve months: will the next twelve months be better, worse or the same, when it comes to...?



QA6.5. What are your expectations for the next twelve months: will the next twelve months be better, worse or the same, when it comes to...?

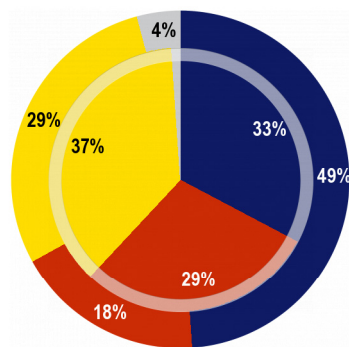
Your personal job situation

| | EU27 | CY |
|----------------------------------|------|-----|
| Better | | |
| TOTAL | 18% | 11% |
| Age | | |
| 15-24 | 34% | 13% |
| 25-39 | 29% | 21% |
| 40-54 | 16% | 9% |
| 55+ | 5% | 0% |
| Education (End of) | | |
| 15- | 9% | 2% |
| 16-19 | 18% | 11% |
| 20+ | 22% | 23% |
| Still studying | 31% | 10% |
| Difficulties paying bills | | |
| Most of the time | 17% | 13% |
| From time to time | 19% | 8% |
| Almost never | 18% | 12% |

Socio-demographic breakdown

2. The EU and its citizens

QA9. Generally speaking, do you think that (OUR COUNTRY)'s membership of the European Union is...?



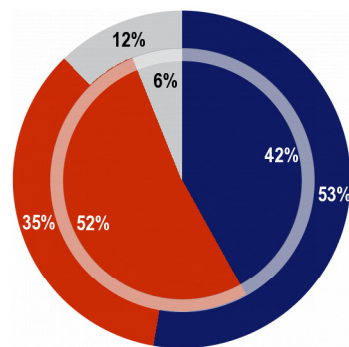
EU27 ● Outer pie CY ● Inner pie

● A good thing
● A bad thing
● Neither good nor bad
● Don't know

| EU27 | | CY | |
|------|-----------|------|-----------|
| EB73 | EB73-EB72 | EB73 | EB73-EB72 |
| 49% | - 4 | 33% | - 13 |
| 18% | + 3 | 29% | + 7 |
| 29% | + 1 | 37% | + 6 |
| 4% | = | 1% | = |

Evolution Spring 2010 / Autumn 2009

QA10. Taking everything into account, would you say that (OUR COUNTRY) has on balance benefited or not from being a member of the European Union?



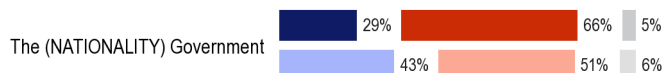
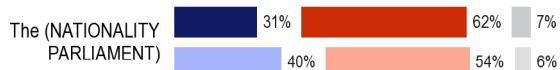
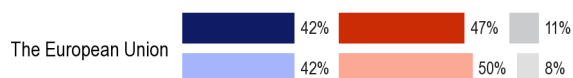
EU27 ● Outer pie CY ● Inner pie

● Benefited
● Not benefited
● Don't know

| EU27 | | CY | |
|------|-----------|------|-----------|
| EB73 | EB73-EB72 | EB73 | EB73-EB72 |
| 53% | - 4 | 42% | - 8 |
| 35% | + 4 | 52% | + 8 |
| 12% | = | 6% | = |

Evolution Spring 2010 / Autumn 2009

QA14. I would like to ask you a question about how much trust you have in certain institutions. For each of the following institutions, please tell me if you tend to trust it or tend not to trust it.



EU27 ●
CY ●

■ Tend to trust ■ Tend not to trust ■ Don't know

Evolution Spring 2010 / Autumn 2009

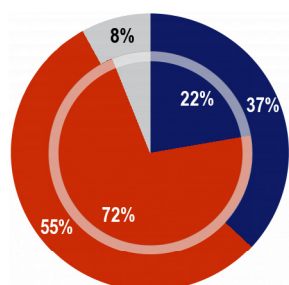
QA14.4. I would like to ask you a question about how much trust you have in certain institutions. For each of the following institutions, please tell me if you tend to trust it or tend not to trust it.

The European Union




| | EU27 | | CY | |
|-------------------|------|-----------|------|-----------|
| | EB73 | EB73-EB72 | EB73 | EB73-EB72 |
| Tend to trust | 42% | - 6 | 42% | - 17 |
| Tend not to trust | 47% | + 7 | 50% | + 18 |
| Don't know | 11% | - 1 | 8% | - 1 |

3. The Europeans and the crisis

QB1. Some analysts say that the impact of the economic crisis on the job market has already reached its peak and things will recover little by little. Others, on the contrary, say that the worst is still to come. Which of the two statements is closer to your opinion?



EU27  Outer pie CY  Inner pie

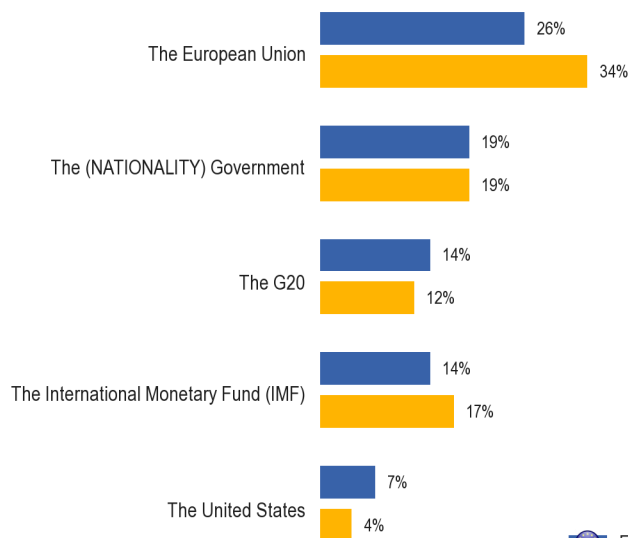
-  The impact of the crisis on jobs has already reached its peak
-  The worst is still to come
-  Don't know

| EU27 | | CY | |
|------|-----------|------|-----------|
| EB73 | EB73-EB72 | EB73 | EB73-EB72 |
| 37% | - 1 | 22% | + 6 |
| 55% | + 1 | 72% | - 4 |
| 8% | = | 6% | - 2 |

Evolution Spring 2010 / Autumn 2009

QB3a. In your opinion, which of the following is best able to take effective actions against the effects of the financial and economic crisis?

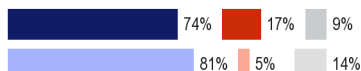
Asked only to (SPLIT A) (ONE ANSWER ONLY)



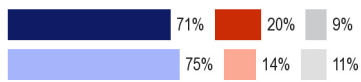
 EU27
 CY

QB8. For each of the following statements, please tell me whether you totally agree, tend to agree, tend to disagree or totally disagree.

(ONLY TO SPLIT A) (OUR COUNTRY) needs more reforms to face the future



Reforms that benefit future generations should be pursued even if that means some sacrifices for the present generation



EU27 
CY 

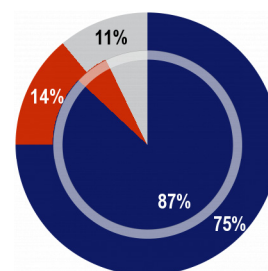
Total "agree"

Total "disagree"

Don't know




QB10.3. Certain measures aimed at combating the current financial and economic crisis are currently being discussed within the European institutions. For each of these measures, could you tell me whether you think it would be effective or not to combat the current crisis?

A stronger coordination of economic and financial policies among all the EU Member States



EU27  Outer pie CY  Inner pie

| EU27 | | CY | |
|------|-----------|------|-----------|
| EB73 | EB73-EB72 | EB73 | EB73-EB72 |
| 75% | + 2 | 87% | + 1 |
| 14% | - 1 | 6% | + 1 |
| 11% | - 1 | 7% | - 2 |

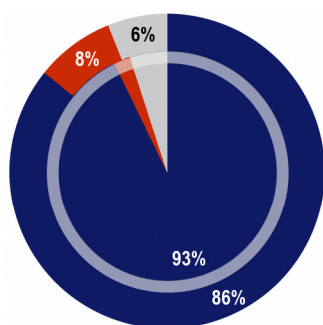
-  Total 'effective'
-  Total 'not effective'
-  Don't know

Evolution Spring 2010 / Autumn 2009

3. The Europeans and the crisis

QB8.6. For each of the following statements, please tell me whether you totally agree, tend to agree, tend to disagree or totally disagree.

EU Member States should work together more in order to take measures to combat the financial and economic crisis

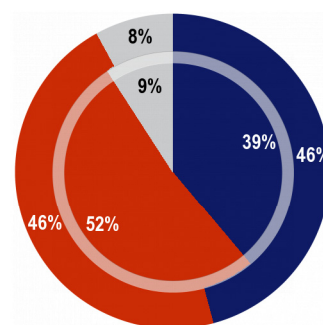


EU27 ● Outer pie CY ● Inner pie

| | EU27 | CY |
|------------------|------|-----|
| Total "agree" | 86% | 93% |
| Total "disagree" | 8% | 2% |
| Don't know | 6% | 5% |

QB8.7. For each of the following statements, please tell me whether you totally agree, tend to agree, tend to disagree or totally disagree.

You are ready to reduce your living standards now in order to guarantee the future of the next generations



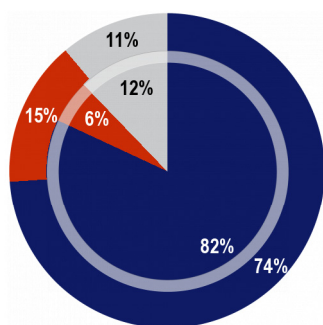
EU27 ● Outer pie CY ● Inner pie

| | EU27 | CY |
|------------------|------|-----|
| Total "agree" | 46% | 39% |
| Total "disagree" | 46% | 52% |
| Don't know | 8% | 9% |

4. Public deficits

QB8.8. For each of the following statements, please tell me whether you totally agree, tend to agree, tend to disagree or totally disagree.

(ONLY TO SPLIT A) Measures to reduce the public deficit and debt in (OUR COUNTRY) cannot be delayed

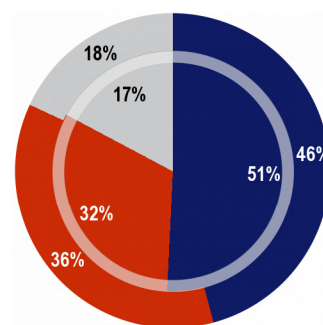


EU27 ● Outer pie CY ● Inner pie

| | EU27 | CY |
|------------------|------|-----|
| Total "agree" | 74% | 82% |
| Total "disagree" | 15% | 6% |
| Don't know | 11% | 12% |

QB9.2. For each of the following statements, please tell me whether you totally agree, tend to agree, tend to disagree or totally disagree.

In a international financial and economic crisis, it is necessary to increase public deficits to create jobs



EU27 ● Outer pie CY ● Inner pie

| | EU27 | CY |
|------------------|------|-----|
| Total "agree" | 46% | 51% |
| Total "disagree" | 36% | 32% |
| Don't know | 18% | 17% |

5. Globalisation

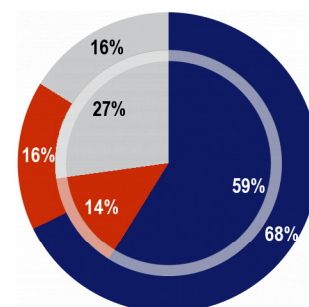
QD1. For each of the following statements, please tell me whether you totally agree, tend to agree, tend to disagree or totally disagree.



Total "agree" Total "disagree" Don't know

QD1.3. For each of the following statements, please tell me whether you totally agree, tend to agree, tend to disagree or totally disagree.

Globalisation requires common global rules ("worldwide governance")

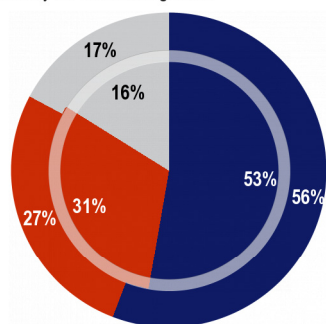


| | EU27 | | CY | |
|------------------|------|-----------|------|-----------|
| | EB73 | EB73-EB72 | EB73 | EB73-EB72 |
| Total "agree" | 68% | - 6 | 59% | + 1 |
| Total "disagree" | 16% | + 2 | 14% | - 2 |
| Don't know | 16% | + 4 | 27% | + 1 |

Evolution Spring 2010 / Autumn 2009

QD1.1. For each of the following statements, please tell me whether you totally agree, tend to agree, tend to disagree or totally disagree.

Globalisation is an opportunity for economic growth



EU27 CY

Total "agree"
Total "disagree"
Don't know

| EU27 | | CY | |
|------|-----------|------|-----------|
| EB73 | EB73-EB72 | EB73 | EB73-EB72 |
| 56% | - 5 | 53% | + 2 |
| 27% | + 1 | 31% | - 3 |
| 17% | + 4 | 16% | + 1 |

Evolution Spring 2010 / Autumn 2009

QD1.1. For each of the following statements, please tell me whether you totally agree, tend to agree, tend to disagree or totally disagree.

Globalisation is an opportunity for economic growth

Total "agree"

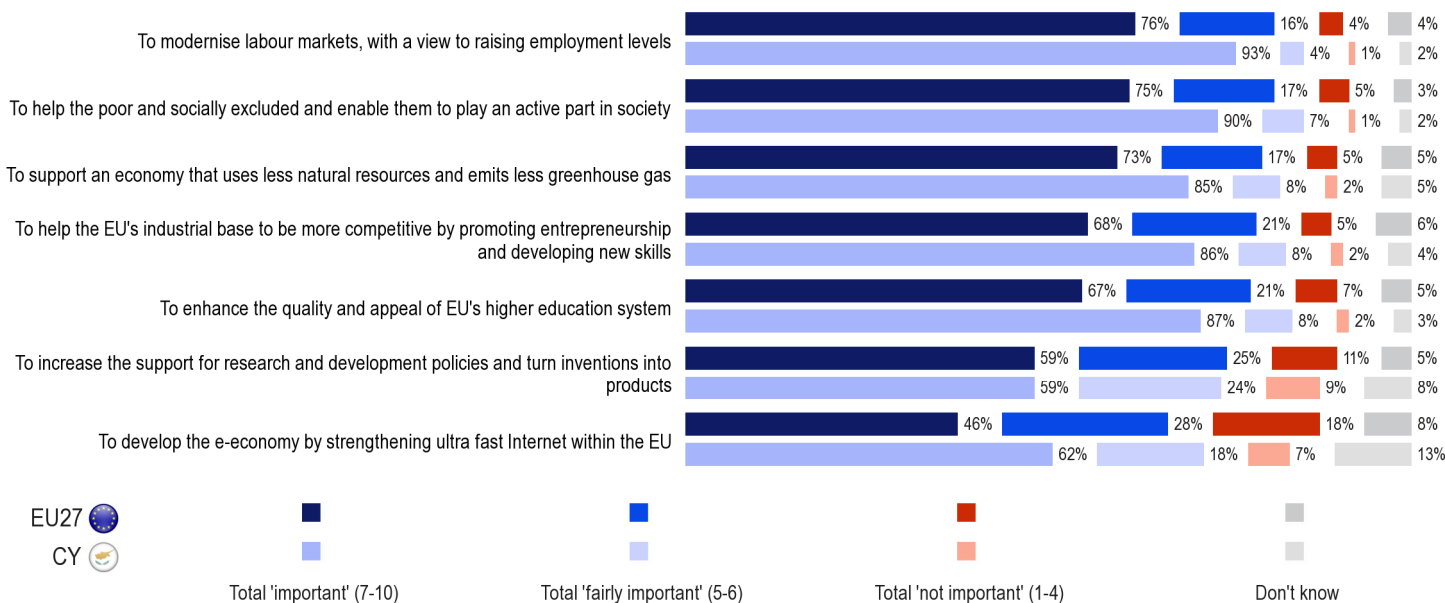


| TOTAL | EU27 | CY |
|---|------|-----|
| TOTAL | 56% | 53% |
| Gender | | |
| Male | 60% | 58% |
| Female | 53% | 48% |
| Education (End of) | | |
| 15- | 44% | 38% |
| 16-19 | 56% | 53% |
| 20+ | 65% | 67% |
| Still studying | 69% | 59% |
| Self-positioning on the social scale | | |
| Low (1-4) | 46% | 49% |
| Medium (5-6) | 57% | 50% |
| High (7-10) | 67% | 65% |

Socio-demographic breakdown

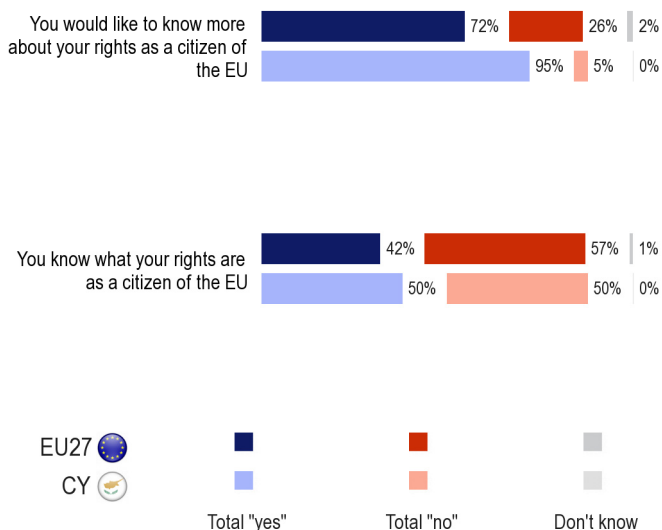
6. Strategy for the future

QC1. For each of the following initiatives, please tell me how important or not you think they are in order for the European Union to exit the present financial and economic crisis and prepare for the next decade. Please use a scale from 1 to 10, where '1' means that you think this initiative is "not at all important" and '10' means that it is "very important".



7. European citizenship

QE2. For each of the following statements, please tell me to what extent it corresponds or not to your own opinion.



QE2.2. For each of the following statements, please tell me to what extent it corresponds or not to your own opinion.

You know what your rights are as a citizen of the EU

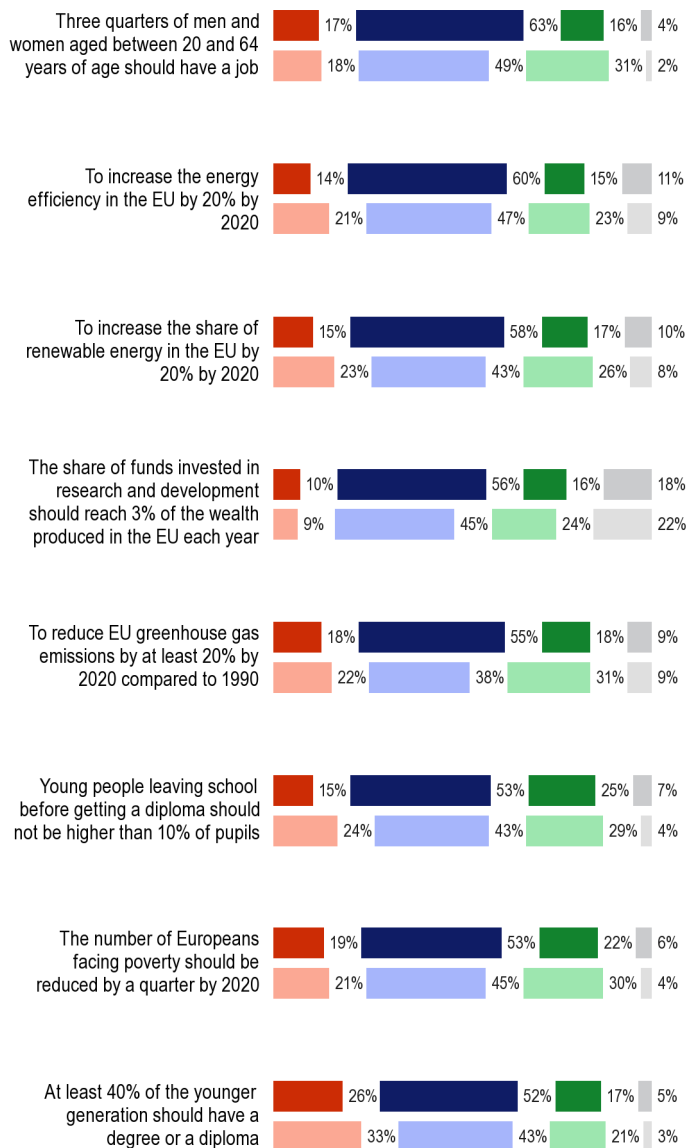
| Total "yes" | EU27 | CY |
|--------------------------------------|------|-----|
| TOTAL | 42% | 50% |
| Gender | | |
| Male | 46% | 54% |
| Female | 38% | 47% |
| Education (End of) | | |
| 15- | 26% | 26% |
| 16-19 | 42% | 55% |
| 20+ | 54% | 74% |
| Still studying | 52% | 48% |
| Self-positioning on the social scale | | |
| Low (1-4) | 27% | 38% |
| Medium (5-6) | 43% | 49% |
| High (7-10) | 54% | 70% |

Socio-demographic breakdown

THE KEY INDICATORS
RESULTS FOR CYPRUS

6. Strategy for the future

QC2. Thinking about each of the following objectives to be reached by 2020 in the European Union, would you say that it is too ambitious, about right or too modest?



Too
ambitious

About
right

Too
modest

Don't
know

7. European citizenship

QE3. Which of the following elements would best strengthen your feeling about being a European citizen?

(MAX. 4 ANSWERS)

