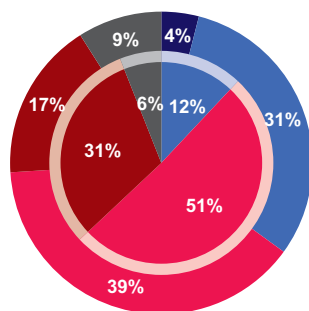


# 1. Life in the European Union

## Perceptions of the national economy

QA5.1. For each of the following domains, would you say that the situation in (OUR COUNTRY) is better or less good than the average of the European countries?

Option: The situation of the (NATIONALITY) economy



■ Much better  
 ■ Somewhat better  
 ■ Somewhat less good  
 ■ Definitely less good  
 ■ Don't know

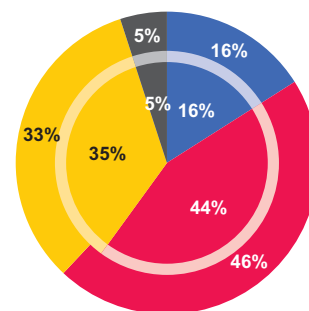
EU27 outer pie

HR inner pie

## Expectations for the national economy

QA4.2. What are your expectations for the next twelve months: will the next twelve months be better, worse or the same, when it comes to...?

Option: The economic situation in (OUR COUNTRY)



■ Better  
 ■ Worse  
 ■ Same  
 ■ Don't know

Evolution Sp. 2008 - Aut. 2007

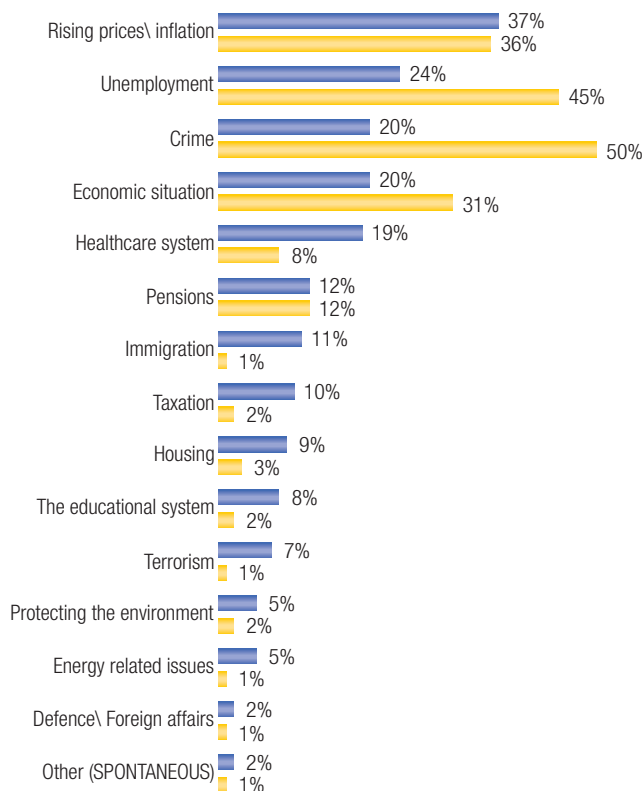
EU			HR		
EB69	Diff EB69 - EB68		EB69	Diff EB69 - EB68	
16%	-8		16%	-8	
46%	+20		44%	+19	
33%	-11		35%	-12	
5%	-1		5%	+1	

EU27 outer pie

HR inner pie

## Main concerns of Europeans

QA6. What do you think are the two most important issues facing (OUR COUNTRY) at the moment?



■ EU27  
 ■ HR



Standard EB 69  
Spring 2008

THE  
KEY  
INDICATORS

Results for Croatia



No. of Interviews  
26,661

Fieldwork dates  
25 March - 4 May 2008



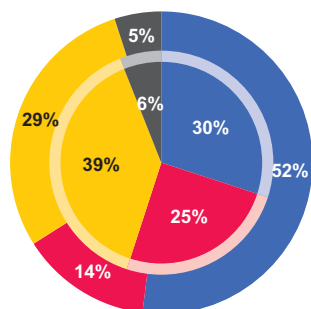
No. of Interviews  
1,000

Fieldwork dates  
28 March - 24 April 2008

## 2. The European Union and Its Citizens

### Support for membership

QA7. Generally speaking, do you think that (OUR COUNTRY)'s membership of the European Union would be...? \*



Evolution Sp. 2008 - Aut. 2007

EU		HR	
EB69	Diff EB69 - EB68	EB69	Diff EB69 - EB68
52%	-6	30%	-5
14%	+1	25%	0
29%	+4	39%	+2
5%	+1	6%	+3

- A good thing
- A bad thing
- Neither good nor bad
- Don't know

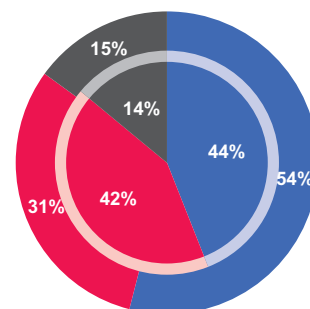
EU27 outer pie

HR inner pie

\* In the Member States question worded using the phrase 'is' instead of 'would be'

### Benefits of membership

QA8. Taking everything into account, would you say that (OUR COUNTRY) would benefit or not from being a member of the European Union?\*



Evolution Sp. 2008 - Aut. 2007

EU		HR	
EB69	Diff EB69 - EB68	EB69	Diff EB69 - EB68
54%	-4	44%	-3
31%	+2	42%	-2
15%	+2	14%	+5

- Would benefit\*\*
- Would not benefit\*\*
- Don't know

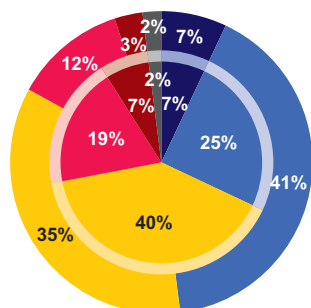
EU27 outer pie

HR inner pie

\* In the Member States question worded using the phrase 'has on balance benefited' instead of 'would benefit'  
\*\* In the Member States: Benefited/ Not benefited

### Image of the European Union

QA13. In general, does the European Union conjure up for you a very positive, fairly positive, neutral, fairly negative or very negative image?



Evolution Sp. 2008 - Aut. 2007

EU		HR	
EB69	Diff EB69 - EB68	EB69	Diff EB69 - EB68
7%	-1	7%	-1
41%	0	25%	-1
35%	+1	40%	+3
12%	+2	19%	-1
3%	-1	7%	0
2%	-1	2%	0

- Very positive
- Fairly positive
- Neutral
- Fairly negative
- Very negative
- Don't know

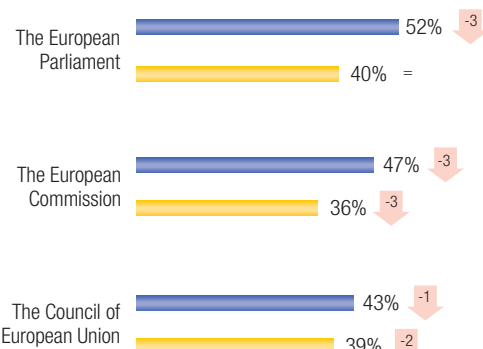
EU27 outer pie

HR inner pie

### Trust in the European institutions

QA18. And, for each of them, please tell me if you tend to trust it or tend not to trust it?

Option: Tend to trust



EVOLUTION EB 69 - EB 68

EU27 HR



Standard EB 69  
Spring 2008

THE  
KEY  
INDICATORS

Results for Croatia



EU27

No. of Interviews  
26,661

Fieldwork dates  
25 March - 4 May 2008



HR

No. of Interviews  
1,000

Fieldwork dates  
28 March - 24 April 2008