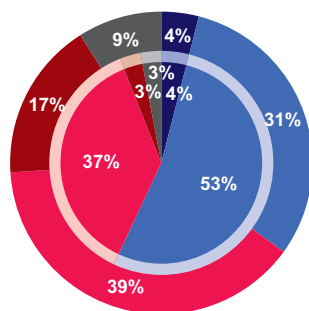


1. Life in the European Union

Perceptions of the national economy

QA5.1. For each of the following domains, would you say that the situation in (OUR COUNTRY) is better or less good than the average of the European countries?

Option: The situation of the (NATIONALITY) economy



■ Much better
 ■ Somewhat better
 ■ Somewhat less good
 ■ Definitely less good
 ■ Don't know

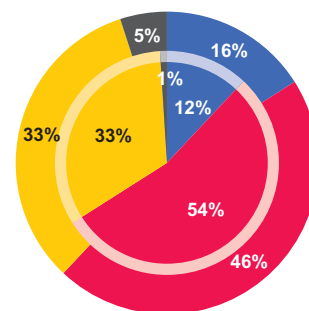
EU27 outer pie

BE inner pie

Expectations for the national economy

QA4.2. What are your expectations for the next twelve months: will the next twelve months be better, worse or the same, when it comes to...?

Option: The economic situation in (OUR COUNTRY)



■ Better
 ■ Worse
 ■ Same
 ■ Don't know

Evolution Sp. 2008 - Aut. 2007

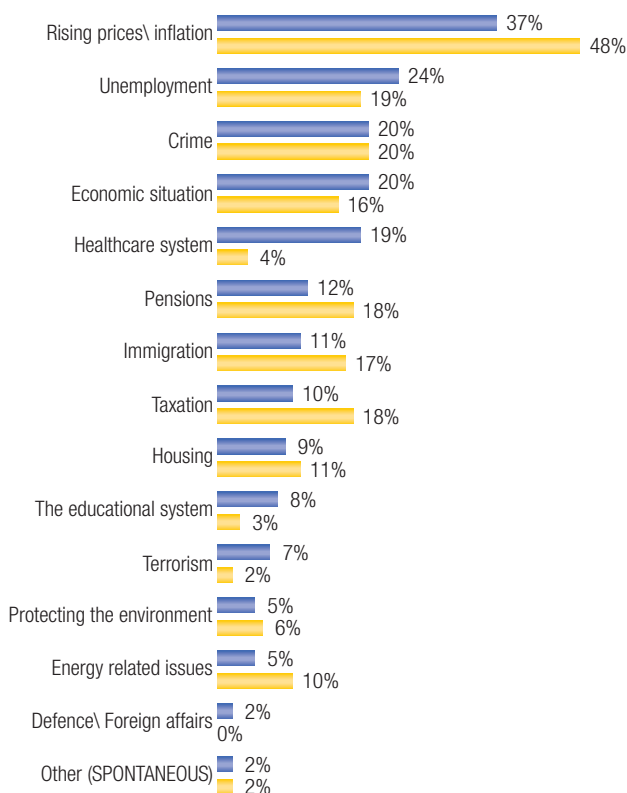
EU			BE		
EB69	Diff EB69 - EB68		EB69	Diff EB69 - EB68	
16%	-8		12%	-8	
46%	+20		54%	+25	
33%	-11		33%	-16	
5%	-1		1%	-1	

EU27 outer pie

BE inner pie

Main concerns of Europeans

QA6. What do you think are the two most important issues facing (OUR COUNTRY) at the moment?



■ EU27
 ■ BE



Standard EB 69
Spring 2008

THE
KEY
INDICATORS

Results for Belgium



No. of Interviews
26,661

Fieldwork dates
25 March - 4 May 2008



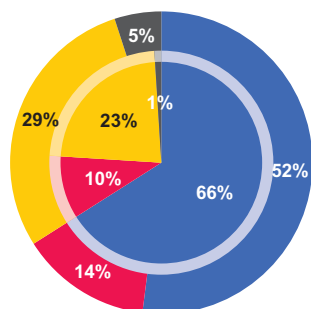
No. of Interviews
1,003

Fieldwork dates
1 April - 4 May 2008

2. The European Union and Its Citizens

Support for membership

QA7. Generally speaking, do you think that (OUR COUNTRY)'s membership of the European Union is...?



Evolution Sp. 2008 - Aut. 2007

EU		BE	
EB69	Diff EB69 - EB68	EB69	Diff EB69 - EB68
52%	-6	66%	-8
14%	+1	10%	+3
29%	+4	23%	+4
5%	+1	1%	+1

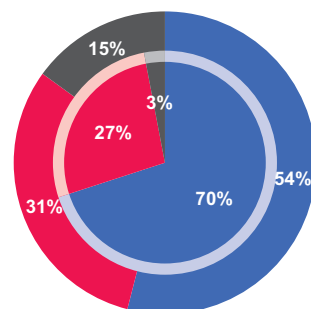
- A good thing
- A bad thing
- Neither good nor bad
- Don't know

EU27 outer pie

BE inner pie

Benefits of membership

QA8. Taking everything into account, would you say that (OUR COUNTRY) has on balance benefited or not from being a member of the European Union?



Evolution Sp. 2008 - Aut. 2007

EU		BE	
EB69	Diff EB69 - EB68	EB69	Diff EB69 - EB68
54%	-4	70%	-5
31%	+2	27%	+8
15%	+2	3%	-3

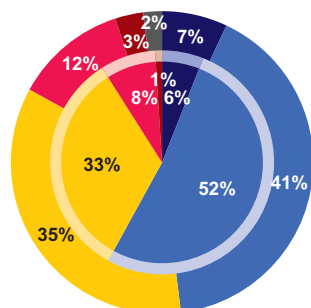
- Benefited
- Not benefited
- Don't know

EU27 outer pie

BE inner pie

Image of the European Union

QA13. In general, does the European Union conjure up for you a very positive, fairly positive, neutral, fairly negative or very negative image?



Evolution Sp. 2008 - Aut. 2007

EU		BE	
EB69	Diff EB69 - EB68	EB69	Diff EB69 - EB68
7%	-1	6%	-4
41%	0	52%	+3
35%	+1	33%	-2
12%	+2	8%	+3
3%	-1	1%	0
2%	-1	0%	0

- Very positive
- Fairly positive
- Neutral
- Fairly negative
- Very negative
- Don't know

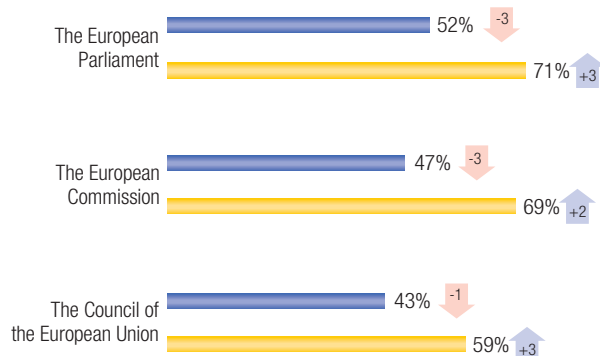
EU27 outer pie

BE inner pie

Trust in the European institutions

QA18. And, for each of them, please tell me if you tend to trust it or tend not to trust it?

Option: Tend to trust



EVOLUTION EB 69 - EB 68

EU27 BE



Standard EB 69
Spring 2008

THE
KEY
INDICATORS

Results for Belgium



EU27

No. of Interviews
26,661

Fieldwork dates
25 March - 4 May 2008



BE

No. of Interviews
1,003

Fieldwork dates
1 April - 4 May 2008